















POWER X-CHANGE

6
10
14
15
22
23
23
24
25
26
26
27
28
31
31
32
35
37
38
39

Cordless Telescopic Hedge Trimmers	40
Cordless Chainsaws	41
Cordless Chain Sharpener	42
Cordless Pruning Chainsaw	43
Cordless Leaf Blowers	44
Cordless Universal Blower	44
Cordless Leaf Vacuums	45
Cordless Knife Shredder	46
Cordless Grass and Shrub Shears	47
Cordless Pruning Saw	48
Cordless Pruning Shears	48
Cordless Pressure Sprayers	49
Cordless Fans	50
Battery Belt	51
Gas Hot Air Generator with Rechargeable Battery	51
Cordless Hose Reels (Water)	52
Cordless Automatic Garden Pump	54
Cordless Garden Pumps	55
Cordless Clear Water Pumps	56
Cordless Dirty Water Pumps	58



PROFESSIONAL

Einhell Professional	60
Power X-Change Robot Lawn Mower	62
Cordless Lawn Mowers	63
Cordless Tiller	69
Cordless Earth Auger	70
Cordless Lawn Trimmer	72

Cordless Hedge Trimmer	73
Top-handled Cordless Chainsaw	74
Cordless Chainsaw	75
Cordless Leaf Blowers	76
Cordless Leaf Vacuum	79



POWER X-CHANGE ACCESSORIES

System Cases E-Case	80
Power X-Change Accessories – Cases // Bags	82
Power X-Change Accessories – Batteries // Twin Packs // Chargers // Starter Kits	83

The Battery Guide – Running Time Tables	90
Battery Charging Time Table	94
The Power X-Change Partners	95



GARDEN CARE

Lawn and Soil Care	96
Robot Lawn Mower	98
Electric Lawn Mowers	99
Petrol Lawn Mowers	100
Hand Lawn Mowers	104
Electric Scarifiers/Aerators	106
Petrol Scarifier	107
Garden Roller	108
Electric Grout Cleaner	108
Multi-Purpose Spreader	108
Electric Lawn Trimmers	109
Petrol Lawn Trimmer	110
Petrol Multifunctional Tool	110
Petrol Scythes	111
Petrol Tillers	113
Electric Tillers	114

Tree and Shrub Care	115
Electric Hedge Trimmers	117
Petrol Hedge Trimmer	118
Cordless Grass and Shrub Shears	119
Electric Pole-Mounted Pruner	120
Electric Telescopic Hedge Trimmers	120
Electric Multifunctional Tool	121
Electric Chainsaws	122
Petrol Chainsaws	124
Electric Chain Sharpeners	124
Woodworking Tools Accessories	125
Electric Leaf Vacuums	126
Garden Shredders	127
Electric Roller Shredders	127





WATER TECHNOLOGY

128
132
133
134
136
136
138
139
140
141

Surface Pumps PLUS	142
Garden Pumps PLUS	144
Garden Pumps	147
Automatic Home and Garden Pump SMART	148
Automatic Home and Garden Pumps PLUS	149
Automatic Home and Garden Pumps	149
Water Works PLUS	150
Water Works	152
Petrol Water Pumps	153

Accessories / Spare Parts	154
Sales Support	166

Service	168

THE EINHELL GUARANTEE PROMISE.

We develop our products so that you can make everything possible. Our priority here is functionality, safety and quality. That is our promise and this is backed up by our guarantees too.

- Einhell Product Warranty
 - Warranty extension for all Einhell products to 3 years.
- PurePOWER Brushless Warranty
 - Warranty extension for all PurePOWER Brushless products to 10 years.*
- 30 Day Money-Back Guarantee
 - For 100% satisfaction with your Power X-Change device.
- Power X-Change Battery Warranty
 - Warranty extension for Power X-Change batteries to 3 years.







 $^{^{\}star} \ This \, warranty \, covers \, only \, defects \, in \, the \, engine \, that \, are \, due \, to \, a \, material \, or \, manufacturing \, defect!$

THIS IS HOW: Find out more at einhell.de, register in your customer account and apply for the warranty. Further information is availab

Further information is available at www.einhell.de/en/services/warranties/





WE ARE PARTNERS. EINHELL AN FC BAYERN MÜNCHEN.

In our search for a partner for whom performance and endurance are just as important as they are for us, who values power and flexibility and consistently pursues their goals, we have found what we were looking for: As of August 2021, **Einhell as Gold Partner has been appointed as an Home & Garden Expert of FC Bayern.** Whether on the pitch or around the Allianz Arena: Be there when we implement exciting projects with our Power X-Change battery system so that the players can make everything possible on the pitch.



Inspire people by giving your all every day. Working as a team with performance and perseverance to meet every challenge. And thereby convince with their own technology and competence. Einhell and FC Bayern not only share a love of their home in the heart of Bavaria, but especially also common values and the same mindset. As the team behind the FC Bayern team, we are now the club's Official Home and Garden Expert, the experts and enablers for smooth match and training operations.

Powerful enabler meets German record champion. The mission? Enabling the Next Level.



"FC Bayern is a global brand in world football with a clear strategy and an inherent desire to succeed. We at Einhell live by this standard too. This partnership with the record champions and two-time treble winners underlines our ambition to assume a market-leading role in all markets in which we operate."

Andreas Kroiss, CEO of Einhell Germany AG

EINHELL MAKES IT POSS. TWO NEW ARRIVALS FOR FC BAYERN MÜNCHEN.

Andreas Kroiss, Chairman of the Management Board of Einhell Germany AG, points out that the partnership with Bayern München football club involves work at various levels. "With the two Power X-Change products in our FC Bayern München Special Edition we have made the hearts of many DIYers and amateur gardeners among Bayern München fans to beat that little bit faster."

In the FC Bayern München Fan Shop you will find a 36 V cordless lawn mower in FC Bayern München design. It is powered by a brushless electric motor and features a 6-level central cutting height adjustment facility, a folding long handle height-adjustable to 3 levels, and a grass catch basket with fill level indicator.

Also available in the FC Bayern München Special Edition is the powerful cordless impact drill/driver TP-CD 18/50 Li-i Brushless, which thanks to its brushless motor convinces likewise by delivering more power and running longer. Both the impact drill/driver and the lawn mower are supplied with two battery packs. All batteries/ chargers and products of the Power X-Change range are compatible with one another.

For more information about our FC Bayern München Special Edition products go to www.einhell.de









EINHELL IS A PROUD PARTNER OF MERCEDES-AMG PETRONAS F1 TEAM

Official Tool Expert















"We are incredibly proud to regularly get the best marks in competition with our strongest rivals, underlining our cordless expertise with rechargeable batteries."

Andreas Kroiss, CEO of Einhell Germany AG



It became clear to us early on that our customers wanted the freedom of cordless operation. We decided accordingly to concentrate fully on the sector of cordless technology and on the expansion of our Power X-Change system of rechargeable batteries. In numerous product tests carried out by prestigious trade journals and independent experts we have been rewarded with "top marks" and the position of


"best in the test", confirming the outstanding quality of our products and underlining Einhell's bundled competence. It is our aim to inspire our customers with Einhell cordless power and to provide them with freedom, fun and enjoyment on all their jobs around the house and garden. This will make Power X-Change a synonym for cordless freedom.

















CORDLESS FREEDOM. THE BATTERY SYSTEM FOR YOUR HOME AND GARDEN.

At last - no more too short or severed cables.

When you have no longer to worry about extension cables that are too short or sufficient sockets. When the device comes to the project instead of the other way round. When you simply insert the battery and are ready to go, whether it is a lawn mower, garden pump, rotary hammer or wet and dry vacuum cleaner. Than that is the feeling of cordless freedom.



1 BATTERY FITS ALL TOOLS. FOR DIY ENTHUSIASTS AND HOBBY GARDENERS.

Just as versatile as you: Battery power for every situation.

With more than 300 battery operated DIY and garden tools, Power X Change is already the broadest battery platform for the ambitious DIYer and amateur gardener. And it's not stopping there! By the year 2027 the battery platform will feature more than 450 tools. What's so special about it is that all products from the Power X Change platform can be operated with just one battery type (18 V).



POWERFUL MACHINES. LONG-LASTING BATTERIES.

Battery power for all your projects.

Less power? No way! Our cordless machines offer up to 2700 W of battery power and 8 Ah of capacity, making them easily a match for corded machines! Whether you just want to hang a shelf or drill through a solid concrete wall, with Power X-Change you are equipped to meet any challenge with power and endurance.



EINHELL PROFESSIONAL. FOR THE HIGHEST DEMANDS.

Maximum performance now also for professionals.

With its Professional series of cordless tools, Einhell now also offers a high quality line that is equally suitable for demanding jobs in the commercial sector. Top quality standards, a full range of functions and an optimised design now help the professional user as well to achieve maximum performance on his or her assignments!



LATEST TECHNOLOGY. PROVEN QUALITY.

For the highest level of safety and performanc.

Power X-Change batteries are the core component of our platform. That's why we use only the best components such as high-performance new-generation cells and our intelligent processor-controlled battery electronics. This makes our PXC battery one of the safest in the industry and ensures efficiency, reliability and durability.







ACTIVE BATTERY MANAGEMENT SYSTEM.INTELLIGENT ELECTRONIC CONTROL SYSTEM.

The computer-assisted Active Battery Management System permanently monitors and controls all the safety-related processes of the electrical components and associated hardware. This results in a whole range of advantages:

- MAXIMISED RUNNING TIMES
- OPTIMISED TOOL POWER
- LONGER BATTERY SERVICE LIFE
- INCREASED SAFETY



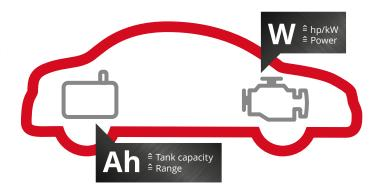


TWIN-PACK TECHNOLOGY.

18 V + 18 V = 36 V.

If extra power is required for more power hungry tools, two 18 V battery packs can be s imply combined in a single 36 V tool using Einhell's twin pack technology. Doubling the voltage (V) automatically doubles the power (W) as well. Double twin pack technology also lets you work longer without the hassle of having to recharge. In this case four batteries are used. When the power of the first two batteries finally runs out, the system automatically switches over to the two additional batteries.

Rechargeable batteries vary not just in terms of running time and weight. What is also critically important is the power that they provide. If, for example, you want to use your angle grinder for cutting work, the running time (see Ah rating) is generally not critical. Sufficient power, on the other hand, is. A car is a useful comparison. Uphill or when overtaking, more power, in other words more hp respectively kW, is needed.







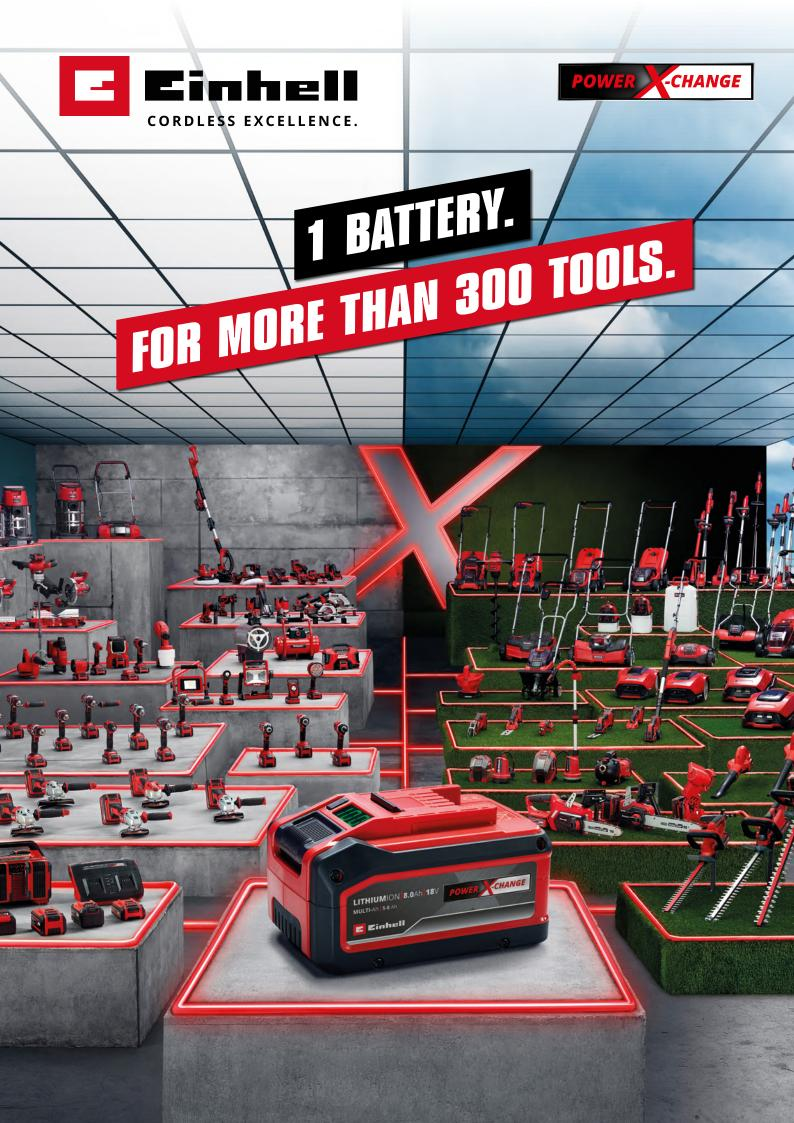
PUREPOWER –BRUSHLESS DRIVE TECHNOLOGY FOR THE HIGHEST DEMANDS.

Various Power X-Change devices are equipped with brushless motors. They offer significant advantages compared to carbon brush motor:

- MORE POWER
- LONGER RUNNING TIMES
- LONGER SERVICE LIFE
- MORE COMPACT DESIGN
- MAINTENANCE-FREE











POWER X-CHANGE ROBOT LAWN MOWERS

FREELEXO CAM

POWER X-CHANGE ■— LITHIUM-ION BATTERY

The rechargeable battery can be used in all the devices from the Power X-Change family

INTEGRATED CAMERA

The camera detects mowing area and visual boundaries such as stones, tar or bark mulch



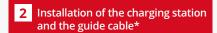
Power X-Change Robot Lawn Mower
FREELEXO CAM

ULTRASONIC SENSORS

The sensors detect obstacles and physical boundaries such as hedges, walls or trees









* This is not a perimeter wire but simply a 5 m² loop around the charging station which the robot lawn mower uses for docking purposes.





Place FREELEXO in the charging station, calibrate and start the initialisation run.



POWER X-CHANGE ROBOT LAWN MOWERS





	FREELEXO CAM PLUS 600 NEW
PXC battery voltage / capacity	18 V / 4.0 Ah
For lawn areas of up to approx.*	600 m ²
Cutting width	18 cm
Cutting height adjustment	infinitely / 20 - 60 mm / central
Suitable for slopes up to	25%
PXC system battery	•
Арр	• (WLAN)
LCD display	•
Mowing without perimeter wire	•
Integrated camera and ultrasonic sensors	•
Over-the-Air-Update	•
Magnetic band for virtual borders	• (5 m, included in delivery)
Programmable operating times	•
Mowing program for border areas	•
Eco mode	•
Impact, lift and tilt sensors	•
Brushless motor	•
Supplied with charging unit	• (12 m guide cable included)
Number of batteries / number of chargers	1/0
Supplied with perimeter wire	Not necessary
Article number	34.139.75

^{*} The stated area coverage is based on the assumption of ideal conditions





PURE CORDLESS FREEDOM

no perimeter wire required



APP

Smartphone control from anywhere thanks to integration into the home networ



LCD DISPLAY

for simple control on the device



OTA UPDATE

Over-the-air update: Automatic update via APP without USB stick



SEPARATE AREAS OF THE GARDEN

Mowing mode for areas of lawn separate from the main garden





CORDLESS ROBOT LAWN MOWER WITHOUT PERIMETER WIRE – DETECTS OBSTACLES AND BOUNDARIES















VISUAL BOUNDARIES e. g. bark mulch, tar, stones

POWER X-CHANGE ROBOT LAWN MOWERS





	FREELEXO CAM 500
BVC hattory voltage / canacity	18 V / 3.0 Ah
PXC battery voltage / capacity	
For lawn areas of up to approx.*	500 m ²
Cutting width	18 cm
Cutting height adjustment	infinitely / 20 - 60 mm / central
Suitable for slopes up to	25%
PXC system battery	•
Арр	-
LCD display	-
Mowing without perimeter wire	•
Integrated camera and ultrasonic sensors	•
Over-the-Air-Update	_
Magnetic band for virtual borders	• (5 m, included in delivery)
Programmable operating times	•
Mowing program for border areas	•
Eco mode	•
Impact, lift and tilt sensors	•
Brushless motor	•
Supplied with charging unit	• (12 m guide cable included)
Number of batteries / number of chargers	1/0
Supplied with perimeter wire	Not necessary
Article number	34.139.91

^{4 006825 663525}





INTUITIVE KEYPAD

Easy to operate thanks to the mowing time programmer for lawn care every day or every two days



SEPARATE AREAS OF THE GARDEN

Mowing mode for areas of lawn separate from the main garden

^{*} The stated area coverage is based on the assumption of ideal conditions



CHECKLIST: IS MY GARDEN SUITABLE?



Lawn area of uniformly green colour



Clearly defined and recognisable lawn edges*



Simple design, uniform shape



Irregularities in colour (e.g. leaves, scorched areas)



No clearly recognisable lawn edges



Many separate areas, bottlenecks and recesses


MADE POSSIBLE BY A VIRTUAL FENCE - THANKS TO MAGNETIC TAPE ACCESSORY

Lay the supplied magnetic tape in the garden and it will act like a virtual fence. The magnet sensors installed in the FREELEXO CAM detect the magnetic tape and turn away at its limits. In this way you can create off-limit areas at short notice.



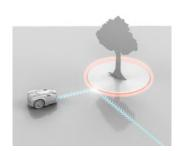
A TEMPORARY OFF-LIMITS AREA

When you want to hold a garden party and need to keep the robot lawn mower at a distance for the duration of the celebrations.



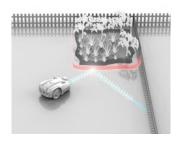
FLOWER MEADOW IN THE GARTEN

A flower meadow in the garden is just beginning to grow and is attracting the first insects. Now is the wrong time for the robot lawn mower to pass through.



NEWLY PLANTED TREE

A tree has been newly planted in the lawn area and is still sensitive. To protect it from collisions with the robot lawn mower you can use the virtual fence.



LAWN EDGES MADE BETTER

Lawn edges that are poorly defined or hard to recognise by the robot lawn mower can be upgraded by the magnetic tape for optimum demarcation of the mowing area in the garden.

FREELEXO C	FREELEXO CAM - ACCESSORIES				
		Article number	EAN	Items supplied	Suitable for
	Robot Lawn Mower Garage	34.140.24	4 006825 654417	1 pc (folding, l x b x h: 77.0 x 59.0 x 39.5 cm)	
	Spare Blades	34.140.20	4 006825 648775	12 pcs	all Einhell robot lawn mowers
	Cleaning Set	34.140.25	4 006825 657951	Gloves, brushes, scouring pad, microfibre cloth, spatula, screwdriver	
′ 0	Magnetic Band Set	34.140.28	4 006825 670929	Magnetic tape (length: 20 m), 20 fastening hooks	FREELEXO CAM

^{*} The lawn area needs to be checked for suitable lawn boundaries





POWER X-CHANGE ROBOT LAWN MOWERS









	FREELEXO 500 LCD BT+	FREELEXO 600 BT	FREELEXO 1200 LCD BT
PXC battery voltage / capacity	18 V / 2.5 Ah	18 V / 2.5 Ah	18 V / 5.2 Ah
For lawn areas of up to approx.*	500 m ²	600 m ²	1200 m²
Cutting width	18 cm	18 cm	18 cm
Cutting height adjustment	infinitely / 20 - 60 mm / central	infinitely / 20 - 60 mm / central	infinitely / 20 - 60 mm / central
Suitable for slopes up to	35 %	35 %	35 %
PXC system battery	•	•	•
Арр	• (Bluetooth)	• (Bluetooth)	• (Bluetooth)
LCD display	•	-	•
Programmable operating time for each specific day	•	•	•
Schedule calculation based on current weather data	-	-	-
Multi area mowing	•	•	•
Spot Mowing	•	-	-
Mowing program for border areas	•	-	-
Eco mode	•	-	-
Impact, lift and tilt sensors	•	•	•
Brushless motor	•	•	•
Supplied with charging unit	•	•	•
Number of batteries / number of chargers	1/0	1/0	1/0
Supplied with perimeter wire	130 m	140 m	210 m
Supplied with fastening hooks	190 pcs	200 pcs	300 pcs
Supplied with accessories	3 connecting clamps, 3 blades	3 connecting clamps, 3 blades	3 connecting clamps, 3 blades
Article number	34.139.82	34.139.46	43.263.68
-			

^{*} The stated area coverage is based on the assumption of ideal conditions







		Article number	EAN	Items supplied	Suitable for
	Robot Lawn Mower Garage	34.140.24	4 006825 654417	1 pc (folding, x b x h: 77.0 x 59.0 x 39.5 cm)	
	Perimeter Wire	34.140.21	4 006825 648782	1 pc (50 m)	
0	Spare Blades	34.140.20	4 006825 648775	12 pcs	
	Fastening Hooks	34.140.23	4 006825 648805	100 рсs	all Einhell
	Connection Clamps	34.140.22	4 006825 648799	4 pcs	robot lawn mowe
0	Repair Kit	34.140.26	4 006825 657968	5 m perimeter wire, 15 fastening hooks, 8 connecting clamps	
	Cleaning Set	34.140.25	4 006825 657951	Gloves, brushes, scouring pad, microfibre cloth, spatula, screwdriver	



PETROL LAWN MOWER (POWER X-CHANGE ELECTRIC START)







	GC-PM 51/3 S HW-E Li	GC-PM 46 SM HW-E Li
	4.70	
Engine / displacement	4-stroke engine / 170 cm³	4-stroke engine / 146 cm³
Power / working speed	2.7 kW / 2900 min ⁻¹	2.0 kW / 2900 min ⁻¹
PXC battery voltage / capacity	1x 18 V / 2.0 Ah	1x 18 V / 2.0 Ah
Charging time	2.5 h	2.5 h
Cutting width	51 cm	46 cm
Cutting height adjustment	6 levels / 30 - 80 mm / central	9 levels / 25 - 80 mm / central
Grass box capacity		65 l
Wheel diameter front / rear	_204 mm / 280 mm	204 mm / 280 mm
Housing material	Powder-coated sheet steel	Powder-coated sheet steel
For lawn areas of up to approx.*	_1800 m ²	1400 m²
Product weight	_34.8 kg	32.1 kg
Highwheels	•	•
Self-propelling	•	•
Electric start function with PXC battery (18 V)	•	•
Mulching function	•	•
Height-adjustable long handle with soft grip	•	•
Grass box with level indicator	•	•
Lawn comb	-	•
Number of batteries / number of chargers	1/1	1/1
Article number	34.048.70	34.075.60
	11 411 41 414 414 414 1111 1 414 414 11 1 411	11 411 414 414 414 1111 11 44 4 11 41 41







POWER X-CHANGE ELECTRIC START

Easy-to-start petrol engine thanks to the electric start function with the assistance of the Power X-Change battery system – at just the push of a button:

- None of the hassle of starting up with a pull starterThe rechargeable battery can also be used for other
- The rechargeable battery can also be used for oth Power X-Change products







CORDLESS LAWN MOWERS

OWER CHANGE





RASARRO

Die RASARROs are characterised by the following main features:

1. Aluminium guide rail

The long handle made of aluminium is both extremely sturdy and light in weight. It ensures accurate guidance, a long working life and absolutely easy handling.

2. Ergonomically shaped handle area

The ergonomically shaped handlebar with softgrip is highly effective in preventing fatigue during lengthy work sessions.



CORDLESS LAWN MOWERS

RASARRO











www.50125	
RASARRO 36/42 PROFESSIONAL	RASARRO 36/40 PROFESSIONAL
2x 18 V / 5.2 Ah	2x 18 V / 4.0 Ah
100 min	75 min
725 m²	500 m²
42 cm	40 cm
6 levels / 25 - 75 mm / central	6 levels / 25 - 75 mm / central
50 I	50 I
150 mm / 220 mm	150 mm / 220 mm
Plastic	Plastic
17.2 kg	17.4 kg
•	•
•	-
•	•
• (telescopic)	•
•	•
•	•
•	•
2 / 1 (Twincharger)	2 / 1 (Twincharger)
34.132.72	34.132.78
	RASARRO 36/42 PROFESSIONAL 2x 18 V / 5.2 Ah 100 min 725 m² 42 cm 6 levels / 25 - 75 mm / central 50 l 150 mm / 220 mm Plastic 17.2 kg • • • (telescopic) • • 2 / 1 (Twincharger)

^{*} The stated area coverage is based on the assumption of ideal conditions





CORDLESS LAWN MOWERS

RASARRO







		www.selbst.de
	RASARRO 36/38	
	PROFESSIONAL	
PXC battery voltage / capacity	2x 18 V / 4.0 Ah	
Charging time	75 min	
For lawn areas of up to approx.*	450 m ²	
Cutting width	38 cm	
Cutting height adjustment	6 levels / 25 - 75 mm / central	
Grass box capacity	45 l	
Wheel diameter front / rear	150 mm / 220 mm	
Housing material	Plastic	
Product weight	15.5 kg	
Brushless motor	•	
Mulching function	•	
Integrated carry handle	•	
Height-adjustable handlebar	• (telescopic)	
Folding handlebar	•	
Grass box with level indicator	•	
Wide wheels exert less stress on the lawn	•	
Number of batteries / number of chargers	2 / 1 (Twincharger)	
Article number	34.131.80	

^{*} The stated area coverage is based on the assumption of ideal conditions







CORDLESS LAWN MOWERS

RASARRO

PXC battery voltage / capacity

For lawn areas of up to approx.*

Cutting height adjustment

Wheel diameter front / rear



Charging time

Cutting width

Grass box capacity

Housing material

Mulching function
Integrated carry handle
Brushless motor
Height-adjustable handlebar
Folding handlebar
Grass box with level indicator
Wide wheels exert less stress on the lawn


Product weight

Article number





34.132.22



Number of batteries / number of chargers



34.132.82







CORDLESS LAWN MOWERS







	GE-CM 36/48 Li M Brushless - Solo	
PXC battery voltage / capacity	2x 18 V / –	
Charging time	-	
For lawn areas of up to approx.*	-	
Cutting width	48 cm	
Cutting height adjustment	6 levels / 30 - 75 mm / axial	
Grass box capacity	-	
Wheel diameter front / rear	180 mm / 180 mm	
Housing material	Steel	
Product weight	16.9 kg	
Mulching function	•	
Integrated carry handle	-	
Brushless motor	•	
Height-adjustable handlebar	•	
Folding handlebar	•	
Grass box with level indicator	-	
Wide wheels exert less stress on the lawn	•	
Number of batteries / number of chargers	0/0	
Article number	34.130.54	

^{*} The stated area coverage is based on the assumption of ideal conditions





DOUBLE TWINPACK TECHNOLOGY

Double Twin-Pack devices have slots for two additional rechargeable batteries. If, for example, two additional batteries are inserted in the GP-CM 36/47 S HW Li lawn mower, such that all four rechargeable battery slots are filled, you can mow double the area without recharging.

Example (GE-CM 36/48 Li M Brushless): Twinpack 2x 18 V (5,2 Ah) = 300 m² Double Twinpack 2x 18 V (5,2 Ah) + 2x 18 V (5,2 Ah) = 300 m² + 300 m² = 600 m²

CORDLESS LAWN MOWERS

PXC battery voltage / capacity

For lawn areas of up to approx.*

Cutting height adjustment

Wheel diameter front / rear

Height-adjustable handlebar Folding handlebar Grass box with level indicator

Wide wheels exert less stress on the lawn Number of batteries / number of chargers



Charging time

Cutting width

Grass box capacity

Housing material

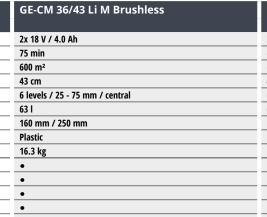
Mulching function Integrated carry handle Brushless motor

Product weight

Article number









GE-CM 36/43 Li M Brushless - Solo
2x 18 V / –
=
-
43 cm
6 levels / 25 - 75 mm / central
63 I
160 mm / 250 mm
Plastic
13.2 kg
•
•
•
•
•
•
•
0/0
34.132.46



•

2/2

34.132.40



^{*} The stated area coverage is based on the assumption of ideal conditions





CORDLESS LAWN MOWERS







	GE-CM 36/37 Li - Solo	GE-CM 36/36 Li Brushless
PXC battery voltage / capacity	2x 18 V / -	2x 18 V / 4.0 Ah
Charging time	-	75 min
For lawn areas of up to approx.*	-	400 m²
Cutting width	37 cm	36 cm
Cutting height adjustment	6 levels / 25 - 75 mm / central	6 levels / 25 - 75 mm / central
Grass box capacity	45 l	40 l
Wheel diameter front / rear	150 mm / 220 mm	145 mm / 220 mm
Housing material	Plastic	Plastic
Product weight	13.5 kg	13.4 kg
Mulching function	-	-
Integrated carry handle	•	•
Brushless motor	-	•
Height-adjustable handlebar	•	•
Folding handlebar	•	•
Grass box with level indicator	•	•
Wide wheels exert less stress on the lawn	•	•
Number of batteries / number of chargers	0 / 0	2/2
Article number	34.131.72	34.132.30

^{*} The stated area coverage is based on the assumption of ideal conditions





CORDLESS LAWN MOWERS







	GE-CM 36/34-1 Li - Solo	GE-CM 36/33 Li
PXC battery voltage / capacity	2x 18 V / -	2x 18 V / 2.5 Ah
Charging time	-	50 min
For lawn areas of up to approx.*	-	250 m ²
Cutting width	33.5 cm	33 cm
Cutting height adjustment	5 levels / 25 - 65 mm / central	5 levels / 25 - 65 mm / central
Grass box capacity	30	30
Wheel diameter front / rear	150 mm / 180 mm	150 mm / 180 mm
Housing material	Plastic	Plastic
Product weight	11.9 kg	11.6 kg
Mulching function	-	-
Integrated carry handle	•	•
Brushless motor	-	-
Height-adjustable handlebar	•	•
Folding handlebar	•	•
Grass box with level indicator	•	•
Wide wheels exert less stress on the lawn	•	•
Number of batteries / number of chargers	0 / 0	2/2
Article number	34.132.26	34.132.10

^{*} The stated area coverage is based on the assumption of ideal conditions







POWER -CHANGE

CORDLESS LAWN MOWERS









	GE-CM 18/33 Li Brushless	GE-CM 18/33 Li Brushless - Solo	
Pyel v h h	40.004.40.40	40.44	
PXC battery voltage / capacity	18 V / 4.0 Ah	18 V / -	
Charging time	75 min	-	
For lawn areas of up to approx.*	200 m²	-	
Cutting width	33 cm	33 cm	
Cutting height adjustment	5 levels / 25 - 65 mm / central	5 levels / 25 - 65 mm / central	
Grass box capacity	30	30	
Wheel diameter front / rear	150 mm / 180 mm	150 mm / 180 mm	
Housing material	Plastic	Plastic	
Product weight	10.9 kg	10.1 kg	
Mulching function	-	-	
Integrated carry handle	•	•	
Brushless motor	•	•	
Height-adjustable handlebar	•	•	
Folding handlebar	•	•	
Grass box with level indicator	•	•	
Wide wheels exert less stress on the lawn	•	•	
Number of batteries / number of chargers	1/1	0 / 0	
Article number	34.132.60	34.132.66	

^{*} The stated area coverage is based on the assumption of ideal conditions











CORDLESS LAWN MOWERS







	GE-CM 18/32 Li Brushless - Solo
PXC battery voltage / capacity	18 V / -
Charging time	-
For lawn areas of up to approx.*	-
Cutting width	32 cm
Cutting height adjustment	3 levels / 30 - 70 mm / axial
Grass box capacity	25
Wheel diameter front / rear	140 mm / 140 mm
Housing material	Plastic
Product weight	8.5 kg
Mulching function	-
Integrated carry handle	•
Brushless motor	•
Height-adjustable handlebar	-
Folding handlebar	•
Grass box with level indicator	-
Wide wheels exert less stress on the lawn	•
Number of batteries / number of chargers	0/0
Article number	34.132.56

^{*} The stated area coverage is based on the assumption of ideal conditions

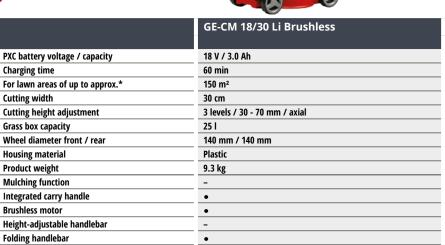


CORDLESS LAWN MOWERS









1/1

34.131.55



Grass box with level indicator Wide wheels exert less stress on the lawn Number of batteries / number of chargers

Article number





GE-CIVI	10/30	LIDI	nzillez	2 - 20	IU

18 V / -
-
-
30 cm
3 levels / 30 - 70 mm / axial
25 l
140 mm / 140 mm
Plastic
8.9 kg
-
•
•
-
•
-
•
0/0
34.131.57





CORDLESS CYLINDER LAWN MOWER







	GE-HM 18/38 Li - Solo
PXC battery voltage / capacity	18 V / –
Cutting width	38 cm
Cutting height adjustment	4 levels / 14 - 38 mm
Grass box capacity	45
Number of mowing blades	5
Mowing spindle diameter	125 mm
Product weight	10.5 kg
Mulching function	•
Integrated carry handle	-
Brushless motor	-
Height-adjustable handlebar	•
Folding handlebar	•
Wide wheels exert less stress on the lawn	•
Number of batteries / number of chargers	0/0
Article number	34.142.00











CORDLESS SPREADER





	GE-SR 18/22 Li - Solo
PXC battery voltage / capacity	18 V / -
Capacity	22
Spread width	max. 6 m
Suitable for	Fertiliser, lawn seeds, road salt
Product weight	6.2 kg
Electronic speed control (6-stage)	•
Flow rate adjustment (8-stage)	•
Individually adjustable spread width	•
Soft grip	•
Suitable for winter grit	•
Article number	34.154.30



CORDLESS UNIVERSAL SPREADER







	GE-US 18 Li - Solo
PXC battery voltage / capacity	18 V / -
Capacity	3.31
Spread width	max. 5 m
Suitable for	Fertiliser, grass seed and salt
Product weight	1.2 kg
Electronic speed control (6-stage)	•
Flow rate adjustment (8-stage)	•
Individually adjustable spread width	•
Soft grip	•
Suitable for winter grit	•
Number of batteries / number of chargers	0 / 0
Article number	34.154.10







CORDLESS SCARIFIERS/AERATORS

MORE POWER AND LONGER OPERATING TIMES

The brushless motor guarantees both maximum power and longer operating times per battery charge on top of all the other advantages





EASY MAINTENANCE HOUSING

The robust housing made of impact-resistant material is very user-friendly thanks to its roundedge design

CENTRAL WORKING DEPTH ADJUSTMENT

Central adjustment of the working depth to 3 different settings enables precise operation that avoids causing damage to roots







🖪 Einhell

CORDLESS SCARIFIERS/AERATORS









	H
PXC battery voltage / capacity	
For lawn areas of up to approx.*	
Working width	
Working depth adjustment	
Number of blades	
Wheel diameter front / rear	٠.
Housing material	1
Product weight	9
Number of aerator claws	
Wide wheels exert less stress on the lawn	
Brushless motor	_
Height-adjustable handlebar	_
Folding handlebar	
Scarifier roller / aerator roller	
Integrated carry handle	
Quick fasteners	
Toolless roller change	
Catch bag	_
Number of batteries / number of chargers	(
Article number	

GE-SC 36/35 LI Brusniess - Solo			
2x 18 V / -			
550 m ²			
35 cm			
3 levels (central) + transport position			
16 pcs			
160 mm / 160 mm			
Easy maintenance plastic housing			
9.9 kg			
-			
•			
•			
• + parking position			
•			
• / optional			
•			
•			
•			
optional			
0 / 0			
34.206.80			

GE-SA 36/35 Li Brushless - Solo
2x 18 V / –
550 m ²
35 cm
3 levels (central) + transport position
16 pcs
160 mm / 160 mm
Easy maintenance plastic housing
_11.3 kg
_24 pcs
•
•
• + parking position
•
•/•
•
•
•
•
0 / 0
34.206.85





CORDLESS SCARIFIERS









	GC-SC 36/31 Li - Solo	GC-SC 18/28 Li Brushless - Solo
PXC battery voltage / capacity	2x 18 V / -	18 V / -
For lawn areas of up to approx.*	350 m²	200 m ²
Working width	31 cm	28 cm
Working depth adjustment	3 levels (central) + parking position	3 levels (central) + parking position
Number of blades	8 double-knives	12 pcs
Wheel diameter front / rear	180 mm / 100 mm	150 mm / 100 mm
Housing material	Plastic	Plastic
Product weight	8.0 kg	6.6 kg
Number of aerator claws	-	-
Wide wheels exert less stress on the lawn	•	•
Brushless motor	-	•
Height-adjustable handlebar	•	•
Folding handlebar	•	•
Scarifier roller / aerator roller	• / optional	• / optional
Integrated carry handle	•	•
Quick fasteners	-	-
Catch bag	optional	optional
Number of batteries / number of chargers	0/0	0 / 0
Article number	34.206.60	34.206.04

^{*} The stated area coverage is based on the assumption of ideal conditions







CORDLESS TILLERS









	GE-CR 30 Li - Solo	GE-CR 18/20 Li E - Solo
PXC battery voltage / capacity	2x 18 V / –	18 V / –
Working width	30 cm	20 cm
Working depth	200 mm	200 mm
Number of blades	4 pcs	4 pcs
Cultivator blade diameter	200 mm	155 mm
Housing material	Plastic	Plastic
Product weight	11.0 kg	3.9 kg
Brushless motor	-	-
Height-adjustable wheels for easy transportation	•	-
Folding handlebar	•	Split shaft
Electronic speed control	-	•
Brake shoe	•	-
Integrated carry handle	-	•
Two-hand safety switch	•	•
Soft grip	•	•
Number of batteries / number of chargers	0/0	0/0
Article number	34.312.00	34.312.10





CORDLESS SNOW THROWER







	GE-ST 36/40 Li E Brushless - Solo
PXC battery voltage / capacity	2x 18 V / -
Working width	40 cm
Max. snow height	20 cm
Throwing distance max.	6 m
Housing material	Plastic
Product weight	6.5 kg
Brushless motor	•
Snow ejection direction adjustable	•
Electronic speed control	•
Battery cover	•
Additional handle	•
Integrated carry handle	•
Soft grip	•
Self-standing	•
Two-hand safety switch	•
Number of batteries / number of chargers	0 / 0
Article number	34.170.11





CORDLESS SCYTHES









	AGILLO 36/255	AGILLO 18/200
PVC I II I I I	2.4011	40.4.4
PXC battery voltage / capacity	2x 18 V / –	18 V / –
Cutting width (blade)	25.5 cm	20 cm
Cutting width (thread)	30 cm	30 cm
Thread diameter	2.0 mm	2.0 mm
Thread length	8 m	8 m
Product weight	6.1 kg	6.5 kg
Brushless motor	•	-
Spindle lock	•	•
Adjustable handle	•	•
Split shaft	•	•
Bike handle	•	•
Electronic speed control	•	•
Automatic jog line feed	•	•
Wall bracket	•	•
Number of batteries / number of chargers	0/0	0 / 0
Blades	•	•
Thread spool	•	•
Comfort harness	•	•
Article number	34.113.20	34.113.10









CORDLESS LAWN TRIMMERS







	GE-CT 36/30 Li E - Solo
PXC battery voltage / capacity	2x 18 V / -
Cutting width	30 cm
Thread diameter	2.0 mm
Thread length	8 m
Product weight	3.1 kg
Long handle with ergonomic double bend	-
Infinitely adjustable long handle	•
Flower guard	•
Automatic jog line feed	•
Split shaft	•
Electronic speed control	•
Battery Protector	-
Soft grip	•
Wall bracket	•
Number of batteries / number of chargers	0 / 0
Thread spool	•
Carrying strap	•
Article number	34.113.00









CORDLESS LAWN TRIMMERS





	GE-CT 18/33 Li E - Solo	GE-CT 18/30 Li - Solo
PXC battery voltage / capacity	18 V/ -	18 V / -
Cutting width	33 cm	30 cm
Thread diameter	2.0 mm	1.6 mm
Thread length	8 m	5 m
Product weight	2.7 kg	2.1 kg
Long handle with ergonomic double bend	•	-
Infinitely adjustable long handle	•	-
Motor head rotatable / tiltable	-/-	90° / 6 settings
Flower guard	•	•
Automatic jog line feed	•	•
Split shaft	•	-
Electronic speed control	•	-
Battery Protector	•	-
Soft grip	•	•
Number of batteries / number of chargers	0/0	0 / 0
Thread spool	•	•
Carrying strap	•	-
Article number	34.112.70	34.112.50
-		





More information available from: AGR e.V., Stader Str. 6, 27432 Bremervörde, Tel. +49 4761/92 63 580, www.agr ev.de

CORDLESS LAWN TRIMMERS







	•	
	GE-CT 18/28 Li TC - Solo	GE-CT 18/28 Li - Solo
PXC battery voltage / capacity	18 V / -	18 V / -
Cutting width	28 cm	28 cm
Thread diameter	1.6 mm	1.6 mm
Thread length	5 m	5 m
Product weight	4.9 kg	2.3 kg
Adjustable handle	•	•
Telescopic long handle	•	•
Motor head rotatable / tiltable	180° / 3 settings	180° / 3 settings
Flower guard	•	•
Storage compartment for spare blades	-	-
Soft grip	•	•
Trimmer Cart	•	-
Automatic feeding line spool	•	•
Number of batteries / number of chargers	0/0	0/0
Article number	34.112.12	34.112.42
Thread length Product weight Adjustable handle Telescopic long handle Motor head rotatable / tiltable Flower guard Storage compartment for spare blades Soft grip Trimmer Cart Automatic feeding line spool Number of batteries / number of chargers	5 m 4.9 kg • • 180° / 3 settings • - • 0 / 0	5 m 2.3 kg • 180° / 3 settings • - • 0 / 0





^{*} Tested and recommended by Forum: Gesunder Rücken - besser leben e.V. and Bundesverband deutscher Rückenschulen (BdR) e.V.



CORDLESS LAWN TRIMMERS







	GE-CT 18 Li	GE-CT 18 Li - Solo
PXC battery voltage / capacity	18 V / 2.0 Ah	18 V / –
Charging time	40 min	-
Max. running time	55 min	-
Cutting width	24 cm	24 cm
Product weight	2.2 kg	1.8 kg
Infinitely adjustable long handle	•	•
Telescopic long handle, infinitely adjustable	•	•
Motor head rotatable / tiltable	+/- 90° / 5 settings	+/- 90° / 5 settings
Flower guard	•	•
Storage compartment for spare blades	•	•
Soft grip	•	•
Number of batteries / number of chargers	1/1	0/0
Plastic blades included	• (20 pcs)	• (20 pcs)
Article number	34.111.97	34.111.72





CORDLESS LAWN TRIMMERS











	GC-CT 18/24 Li	GC-CT 18/24 Li - Solo	GC-CT 18/24 Li P	GC-CT 18/24 Li P - Solo
PXC battery voltage / capacity	18 V / 2.0 Ah	18 V / –	18 V / 1.5 Ah	18 V / –
Charging time	40 min	-	120 min	-
Max. running time	55 min	-	40 min	-
Cutting width	24 cm	24 cm	24 cm	24 cm
Product weight	1.8 kg	1.3 kg	1.6 kg	1.2 kg
Infinitely adjustable long handle	•	•	-	-
Telescopic long handle, infinitely adjustable	•	•	-	-
Motor head rotatable / tiltable	-/-	-/-	-1-	-/-
Flower guard	•	•	-	-
Storage compartment for spare blades	-	-	-	-
Soft grip	-	-	-	-
Number of batteries / number of chargers	1/1	0/0	1/1	0/0
Plastic blades included	• (20 pcs)	• (20 pcs)	• (20 pcs)	• (20 pcs)
Article number	34.111.25	34.111.23	34.111.02	34.111.04













CORDLESS LAWN EDGE TRIMMER





	GE-LE 18/190 Li - Solo
PXC battery voltage / capacity	18 V / -
Charging time	-
Max. running time	-
Min. cutting depth	36.5 mm
Max. cutting depth	45 mm
Blade length	190 mm
Product weight	3.0 kg
Infinitely adjustable long handle	•
Split shaft	•
Cutting depth adjustment	•
Rollers	•
Soft grip	•
Number of batteries / number of chargers	0/0
Article number	34.243.00



CORDLESS GROUT CLEANER









	GC-CC 18 Li	GC-CC 18 Li - Solo
PXC battery voltage / capacity	18 V / 2.0 Ah	18 V / –
Charging time	40 min	-
Max. running time	45 min	-
Diameter of brush	100 mm	100 mm
Product weight	2.4 kg	2.0 kg
Infinitely adjustable long handle	•	•
Telescopic long handle, infinitely adjustable	•	•
Guide wheel	•	•
Soft grip	•	•
Number of batteries / number of chargers	1/1	0 / 0
Steel brush (15 mm wide)	•	•
Steel brush (10 mm wide)	- (available as an accessory)	– (available as an accessory)
Nylon brush (10 mm wide)	•	•
Nylon brush (6 mm wide)	– (available as an accessory)	– (available as an accessory)
Article number	34.240.51	34.240.50







CORDLESS SURFACE BRUSHES



MULTIFUNCTIONAL APPLICATION

Interior and exterior cleaning, for furniture, car, bicycle, garden, kitchen and bathroom

2-STAGE SPEED CONTROL

for optimum power setting

SPLASH GUARD COVER

Cover with rubber lip to protect against dirt and moisture

INCL. WALL HOLDER

















CORDLESS SURFACE BRUSHES







	PICOBELLA 18/90
PXC battery voltage / capacity	18 V / -
Working width	90-170 mm
Bristle length	20-50 mm
Idle speed	190 - 350 min ⁻¹
Product weight	1.5 kg
Splash water protection IPX4	•
Electronic speed control	• (2 settings)
Toolless brush/pad change	•
Battery cover	•
Splash guard battery cover	• (removable)
Soft grip	•
Number of batteries / number of chargers	0/0
Brushes included	SOFT 120/50 + MEDIUM 90/20
Pad set included	(melamine, microfibre, kitchen fibre - 1 of each)
Wall mount included	•
Article number	34.242.20



INCL. 6-PIECE STARTER SET

BRUSH MEDIUM 90/20



BRUSH SOFT 120/50



PAD SET + PAD HOLDER













CORDLESS SURFACE BRUSHES PICOBELLA 18/90 ACCESSORY









	I
Material	N
Working width	1
Bristle length	4
Suitable for	S
Article number	3

Brush SOFT 170/40
Nylon
170 mm
40 mm
Sensitive surfaces
34.241.30

Brush SOFT 120/50
Nylon
120 mm
50 mm
Sensitive surfaces
34.241.31

Brush MEDIUM 90/20	Brush ULTRA (brass)
Nylon	Brass
90 mm	95 mm
20 mm	25 mm
Robust surfaces	Stubborn soiling
34.241.32	34.241.33











CORDLESS SURFACE BRUSHES PICOBELLA 18/90 ACCESSORY



	Pad Set (6 pcs)
Material	Melamine / microfibre / kitchen fibre pad (2 of each)
Working width	100 mm
Bristle length	-
Suitable for	see examples below
Article number	34.241.34







CORDLESS SURFACE BRUSHES











selbst
GUT (1.8)
TESTSIEGER
Angele 61/2620 Presente

	www.selbst.de
	PICOBELLA 18/215
PXC battery voltage / capacity	18 V / –
Max. working width	215 mm
Diameter of brush	115 mm
Idle speed	800 - 1400 min ⁻¹
Product weight	4.1 kg
Garden hose connection inclusive water control valve	•
Forward/reverse running	•
Electronic speed control	•
Brush change without tools	•
Telescopic long handle, infinitely adjustable	•
Height adjustable additional handle	•
Number of batteries / number of chargers	0 / 0
Incl. surface brush	MEDIUM (smooth stone, e.g. tiles and concrete)
Nylon brush incl.	•
Incl. side brush	•
Article number	34.242.00



CORDLESS SURFACE BRUSHES PICOBELLA 18/215 ACCESSORY











Material		
Working width		
Diamentan of humah		

Material	
Working width	
Diameter of brush	
Suitable for	
Article number	

Surface	Brush
SOFT	

Nylon
195 mm
115 mm
wood, artificial turf
34.241.21

Surface Brush
MEDIUM
(incl. side brush)

(incl. side brush)
Nylon
215 mm
115 mm
stone
34.241.20



Steel	Ī
195 mm	
115 mm	
stone (robust)	
34.241.22	
	_

Surface Brush ULTRA (incl. side brush)

Steel
215 mm
115 mm
stone (robust)
34.241.26









PERFECT BRUSHES FOR EVERY SURFACE. **Brush SOFT Brush MEDIUM Brush ULTRA Brush ULTRA** (incl. side brush) (incl. side brush) Wood / WPC / BPC Rough stone Artificial turf e.g. granite/porphyry Robust stone Smooth stone Rough stone e.g. tiles/concrete e.g. granite/porphyry Robust stone Incl. side brush for Incl. side brush for base processing edge processing







CORDLESS HEDGE TRIMMERS

POWER CHANGE







E-CH 36/61 Li - Solo	
c 18 V / –	

	www.selbst.de		
	GE-CH 36/65 Li - Solo	GE-CH 36/61 Li - Solo	
PXC battery voltage / capacity	2x 18 V / –	2x 18 V / –	
Charging time	-	-	
Max. running time	-	-	
Bar length	720 mm	670 mm	
Cutting length	650 mm	610 mm	
Spacing between teeth	30 mm	26 mm	
Product weight	4.0 kg	2.8 kg	
Turnable rear handle	•		
Ergonomic front handle thanks to micro switches	•	•	
Cutting collector	•	•	
Laser-cut and diamond-ground blades	•	•	
Metal gear box	•	•	
Soft grip	•	•	
Aluminium cover over cutters	•	•	
Number of batteries / number of chargers	0/0	0 / 0	
Protective cover with wall mount	•	•	
Article number	34.109.60	34.109.65	







CORDLESS HEDGE TRIMMERS







	GE-CH 18/60 Li - Solo	ARCURRA 18/55	
PXC battery voltage / capacity	18 V / –	18 V / -	
Charging time	-	-	
Max. running time	-	-	
Bar length	670 mm	620 mm	
Cutting length	600 mm	550 mm	
Spacing between teeth	22 mm	18 mm	
Product weight	2.9 kg	2.8 kg	
Turnable rear handle	•	•	
Ergonomic front handle thanks to micro switches	•		
Cutting collector	•	•	
Laser-cut and diamond-ground blades	•		
Metal gear box	•		
Soft grip	•	•	
Aluminium cover over cutters	•	•	
Number of batteries / number of chargers	0/0	0 / 0	
Protective cover with wall mount	•	•	
Article number	34.109.30	34.109.20	





CORDLESS HEDGE TRIMMERS







	GC-CH 1855/1 Li	GC-CH 1855/1 Li - Solo	GC-CH 18/50 Li - Solo
PXC battery voltage / capacity	18 V / 2.5 Ah	18 V / –	18 V / –
Charging time	50 min	-	-
Max. running time	100 min	-	-
Bar length	620 mm	620 mm	550 mm
Cutting length	550 mm	550 mm	500 mm
Spacing between teeth	18 mm	18 mm	17 mm
Product weight	2.6 kg	2.4 kg	2.2 kg
Turnable rear handle	•	•	•
Ergonomic front handle thanks to micro switches	-	-	-
Cutting collector	•	•	-
Laser-cut and diamond-ground blades	•	•	•
Metal gear box	•	•	•
Soft grip	•	•	•
Aluminium cover over cutters	•	•	•
Number of batteries / number of chargers	1/1	0/0	0/0
Protective cover with wall mount	•	•	•
Article number	34.105.06	34.105.02	34.109.45











CORDLESS HEDGE TRIMMERS





	GC-CH 1846 Li	GC-CH 1846 Li - Solo	GC-CH 18/40 Li - Solo
PXC battery voltage / capacity	18 V / 2.0 Ah	18 V / -	18 V / –
Charging time	40 min	-	-
Max. running time	80 min	-	-
Bar length	520 mm	520 mm	475 mm
Cutting length	460 mm	460 mm	400 mm
Spacing between teeth	15 mm	15 mm	13 mm
Product weight	2.3 kg	2.0 kg	2.0 kg
Turnable rear handle	-	-	-
Ergonomic front handle thanks to micro switches	-	-	-
Cutting collector	-	-	-
Laser-cut and diamond-ground blades	•	•	•
Metal gear box	•	•	•
Soft grip	•	•	•
Aluminium cover over cutters	•	•	•
Number of batteries / number of chargers	1/1	0 / 0	0 / 0
Protective cover with wall mount	•	•	•
Article number	34.106.83	34.106.42	34.109.40







CORDLESS OLIVE AND FRUIT HARVESTER



	GE-FS 18/53 Li - Solo
	NEW NEW
PXC battery voltage / capacity	18 V / -
Charging time	-
Max. running time	-
Max. working width	53 cm
Min. working width	28 cm
Pin length	31 cm
Product weight	4.4 kg
Continuously adjustable telescopic aluminium handle	•
Additional handle	•
Additional holding area	•
Changeable carbon pins	•
Number of batteries / number of chargers	0/0
Article number	34.114.00





CORDLESS MULTIFUNCTIONAL TOOLS







	Supplied the Control of the Control
	GE-LM 36/4in1 Li Brushless - Solo
PXC battery voltage / capacity	2x 18 V / –
Bar length (chainsaw)	200 mm
Chain cutting speed	10 m/s
Blade length of hedge trimmer	450 mm
Spacing between teeth (hedge trimmer)	24 mm
Cutting width (blade)	255 mm
Cutting width (thread)	330 mm
Max. working height of elevated tools	3.5 m (pruner) / 3.5 m (hedge trimmer)
Product weight	9.0 kg (incl. all attachments)
Brushless motor	•
Telescopic aluminium handle with extension	•
Laser-cut and diamond-ground blades	•
Cutting unit (Hedge Trimmer) tiltable	•
OREGON quality bar and chain	•
Automatic chain lubrication	•
Automatic jog line feed	•
Adjustable second handle	•
Carrying belt with quick release	•
Number of batteries / number of chargers	0/0
Protective cover with wall mount	•
Article number	34.109.01

CORDLESS MULTIFUNCTIONAL TOOLS













	GE-HC 18 Li T	GE-HC 18 Li T - Solo
PXC battery voltage / capacity	18 V / 3.0 Ah	18 V / –
Charging time	60 min	-
Max. running time	40 min	-
Bar length (chainsaw)	200 mm	200 mm
Chain cutting speed	3.76 m/s	3.76 m/s
Max. cutting length (hedge trimmer)	450 mm	450 mm
Spacing between teeth (hedge trimmer)	16 mm	16 mm
Max. working height	4.0 m (pruner) / 3.5 m (hedge trimmer)	4.0 m (pruner) / 3.5 m (hedge trimmer)
Product weight	6.3 kg (incl. all attachments)	5.2 kg (incl. all attachments)
Continuously adjustable telescopic aluminium handle	•	•
Main handle + motor head tiltable by several settings	•	•
OREGON quality bar and chain	•	•
Toolless chain tensioning and changing	•	•
Pivotable attachment for effortless horizontal cuts	•	•
Automatic chain lubrication	•	•
Laser-cut and diamond-ground blades	•	•
Adjustable second handle	•	•
Number of batteries / number of chargers	1/1	0 / 0
Article number	34.108.05	34.108.00









CORDLESS POLE-MOUNTED PRUNERS







	GE-LC 18 Li T - Solo	GC-LC 18/20 Li T - Solo
PXC battery voltage / capacity	18 V / –	18 V / –
Bar length	200 mm	200 mm
Cutting length	170 mm	195 mm
Cutting speed	3.76 m/s	5.5 m/s
Max. working height	4.0 m	4.0 m
Product weight	4.0 kg	3.4 kg
Continuously adjustable telescopic aluminium handle	•	-
Telescopic aluminium handle with extension	-	•
Main handle + motor head tiltable by several settings	•	-
OREGON quality bar and chain	•	•
Chain tensioning and changing	without tools	with tools
Pivotable attachment for effortless horizontal cuts	•	-
Automatic chain lubrication	•	•
Claw stop	•	•
Metal gear box	•	•
Adjustable second handle	•	-
Additional holding area	-	•
Number of batteries / number of chargers	0/0	0 / 0
Article number	34.108.10	34.105.81





CORDLESS POLE-MOUNTED PRUNERS ACCESSORY





	Hedge Trimmer
Can be used for	GE-LC 18 Li T
Product weight	1.4 kg
Article number	34.108.18





CORDLESS TELESCOPIC HEDGE TRIMMERS







	GE-HH 18/45 Li T - Solo	GC-HH 18/45 Li T - Solo
PXC battery voltage / capacity	18 V / -	18 V / –
Bar length	450 mm	450 mm
Cutting length	400 mm	410 mm
Spacing between teeth	16 mm	18 mm
Max. working height	3.5 m	3.5 m
Product weight	4.3 kg	3.2 kg
Continuously adjustable telescopic aluminium handle	•	-
Telescopic aluminium handle with extension	-	•
Motor head tiltable by multiple settings	•	•
Main handle tiltable by multiple settings	•	-
Laser-cut and diamond-ground blades	•	•
Metal gear box	•	•
Adjustable second handle	•	-
Swivelling main handle	-	•
Additional holding area	-	•
Number of batteries / number of chargers	0/0	0/0
Article number	34.108.66	34.105.85





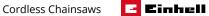
CORDLESS TELESCOPIC HEDGE TRIMMERS ACCESSORY





	Pole Pruner
Can be used for	GE-HH 18/45 Li T
Product weight	1.2 kg
Article number	34.108.35







CORDLESS CHAINSAWS





	FORTEXXA 18/30
PXC battery voltage / capacity	18 V / -
Bar length	300 mm
Cutting length	270 mm
Cutting speed	8.9 / 6 m/s
Oil tank capacity	160 ml
Product weight	4.0 kg
Brushless motor	•
OREGON quality bar and chain	•
Toolless chain tensioning and changing	•
Automatic chain lubrication	•
Adjustable chain speed (High/Eco)	•
Sturdy stop claws made of metal	•
Kickback protection with mechanical instant chain brake	•
Chain catch bolt	•
Soft grip	•
Large oil filler opening	•
Number of batteries / number of chargers	0 / 0
Protective cover	•
Article number	46.000.10









CORDLESS CHAINSAWS







	GE-LC 18/25-1 Li	GE-LC 18/25 Li - Solo
PXC battery voltage / capacity	18 V / 3.0 Ah	18 V / -
Charging time	60 min	-
Max. running time	100 cuts / 70 x 70 mm timber	-
Bar length	250 mm	250 mm
Cutting length	230 mm	230 mm
Cutting speed	4.5 m/s	4.5 m/s
Oil tank capacity	200 ml	200 ml
Product weight	3.0 kg	2.9 kg
Brushless motor	-	-
OREGON quality bar and chain	•	•
Toolless chain tensioning and changing	•	•
Automatic chain lubrication	•	•
Adjustable chain speed (High/Eco)	-	-
Sturdy stop claws made of metal	•	•
Kickback protection with mechanical instant chain brake	•	•
Chain catch bolt	•	•
Soft grip	•	•
Large oil filler opening	•	•
Number of batteries / number of chargers	1/1	0/0
Protective cover	•	•
Article number	45.017.60	45.017.61





CORDLESS CHAIN SHARPENER





	GE-CS 18 Li - Solo
DVC hottom voltors / sometime	40 V /
PXC battery voltage / capacity	18 V / –
Grinding wheel diameter (inside)	23 mm
Grinding wheel diameter (outside)	108 mm
Grinding wheel thickness	3.2 mm
Product weight	1.7 kg
Depth stop	•
Scale for precise setting of the grinding angle	•
LED light	•
Clamping device	•
Number of batteries / number of chargers	0 / 0
Article number	44.999.40
· · · · · · · · · · · · · · · · · · ·	







CORDLESS PRUNING CHAINSAW

STORAGE SURFACE

with soft grip for safe use with both hands



CORDLESS PRUNING CHAINSAW





	GE-PS 18/15 Li Brushless - Solo
PXC battery voltage / capacity	18 V / -
Bar length	158 mm
Cutting length	125 mm
Cutting speed	4.8 m/s
Product weight	1.1 kg
Brushless motor	•
Metal gear box	•
Toolless guide bar and chain change	•
High-quality guide bar and chain set	•
Hand guard and folding chain cover	•
Storage surface for use with both hands	•
Soft grip	•
Number of batteries / number of chargers	0/0
Protective cover	•
Measuring help for oiling the chain	•
Hexagon key for retensioning the chain	•
Article number	46.000.40



LIGHTWEIGHT DESIGN

ergonomic and fatigue-free

Slim and lightweight design for

perfect hold and therefore secure



Delivery includes a high-quality bar and chain set for high cutting performance and best work results

MORE POWER AND LONGER OPERATING TIMES

The brushless motor guarantees both maximum power and longer operating times per battery charge on top of all the other advantages







CORDLESS LEAF BLOWERS









	GC-CL 18 Li E	GC-CL 18 Li E - Solo
PXC battery voltage / capacity	18 V / 2.0 Ah	18 V / –
Charging time	40 min	-
Max. running time	14 - 240 min	-
Max. blow velocity	210 km/h	210 km/h
Max. blowing air flow	105 m³/h	105 m³/h
Idle speed	1400 - 12000 min ⁻¹	1400 - 12000 min ⁻¹
Product weight	1.7 kg	1.3 kg
2-parts tube	-	-
Brushless motor	-	-
Electronic speed control	•	•
Carrying strap	-	-
Soft grip	•	•
Number of batteries / number of chargers	1/1	0 / 0
Article number	34.335.33	34.335.32





CORDLESS UNIVERSAL BLOWER







	GE-UB 18/250 Li E - Solo
PXC battery voltage / capacity	18 V / -
Charging time	-
Max. running time	-
Max. blow velocity	250 km/h
Max. blowing air flow	120 m³/h
Idle speed	4500 - 15000 min ⁻¹
Product weight	1.1 kg
2-parts tube	•
Brushless motor	-
Electronic speed control	• (LED)
Carrying strap	-
Soft grip	•
Number of batteries / number of chargers	0 / 0
Article number	34.335.42







CORDLESS LEAF VACUUMS









PXC battery voltage / capacity
Max. blow velocity
Max. suction power
dle speed
Shredding function
Debris bag volume
Product weight
Toolless change-over between suction and blasting
unction
Brushless motor
Turbo function
Electronic speed control
Additional handle
Cleaning opening with safetey switch
Guiding wheels
Debris bag with window
Carrying strap
oft grip
Number of batteries / number of chargers
Article number

GE-CL 36 Li E Brushless - Solo	
2x 18 V / –	
210 km/h	
720 m³/h	
8000 - 13000 min ⁻¹	
10:1	
45 l	
3.4 kg	
•	
_	
•	
-	
•	
• (adjustable)	
-	
•	
•	
•	
•	
0/0	
34.336.00	

GE-CL 36/230 Li E - Solo
2x 18 V / -
230 km/h
700 m³/h
8000 - 14000 min ⁻¹
10:1
45 l
3.1 kg (blow) / 4.4 kg (vacuum)
•
-
•
•
• (adjustable)
-
• (height adjustable)
•
•
•
0/0
34.336.30





CORDLESS LEAF VACUUMS







	VENTURRO 18/210
PXC battery voltage / capacity	18 V / –
Max. blow velocity	210 km/h
Max. suction power	500 m³/h
Idle speed	8000 - 14000 min ⁻¹
Shredding function	10:1
Debris bag volume	45 I
Product weight	3.0 kg
Toolless change-over between suction and blasting function	•
Brushless motor	•
Turbo function	-
Electronic speed control	•
Additional handle	•
Cleaning opening with safetey switch	-
Guiding wheels	•
Debris bag with window	•
Carrying strap	•
Soft grip	•
Number of batteries / number of chargers	0/0
Article number	34.336.25





CORDLESS KNIFE SHREDDER

TRANSPORT HANDLE =

FOLD-DOWN HOPPER •

For easy cleaning and maintenance, the shredder is equipped with a hinged hopper with safety lock

FOLDABLE BATTERY COVER

During use, the batteries are protected from dirt, rain and shock by the hinged battery cover

HOOK FOR SECURING THE SHREDDING BAG

The high-quality shredding bag can be easily hooked into the hooks on the housing



LARGE HOPPER OPENING

Thanks to the large funnel opening and the pusher, branches can be easily and safely fed through

REVERSIBLE BLADES MADE OF SPECIAL STEEL

Branches up to 25 mm in diameter, shrub residues and leaves can be shredded easily and effectively using the three reversible blades



ROBUST CHASSIS WITH WHEELS

Thanks to the robust chassis with wheels, you can transport the shredder quickly and conveniently to the desired location

SHREDDING BAG INCLUDED

Included in the scope of delivery is a high-quality bag with a volume of 55 litres



CORDLESS KNIFE SHREDDER



	REDAXXO 36/25	
PXC battery voltage / capacity	2x 18 V / –	
Idle speed	3000 min ⁻¹	
Max. branch diameter	25 mm	
Debris bag volume	55 L	
Product weight	10.7 kg	
Foldable cover to protect the batteries	•	
Motor protection switch	•	
3 reversible blades made of special steel	•	
Generous funnel opening	•	
Transport wheels	•	
Transport handle	•	
Number of batteries / number of chargers	0/0	
Prodder incl.	•	
Garden rubbish bag	•	
Article number	34.307.10	







CORDLESS GRASS AND SHRUB SHEARS







	GE-CG 18/100 Li T - Solo	GE-CG 18/100 Li - Solo
PXC battery voltage / capacity	18 V / -	18 V / -
Cutting width with grass shear blade	100 mm	100 mm
Cutting length with shrub cutting blade	200 mm	200 mm
Spacing between teeth of shrub cutting blade	8 mm	8 mm
Product weight	1.9 kg	0.7 kg
Blade change without tools	•	•
Laser-cut blades	•	•
Metal gear box	-	-
Covered gearbox	•	•
Soft grip	•	•
Telescopic handle	•	-
Number of batteries / number of chargers	0 / 0	0/0
Article number	34.103.10	34.103.13





CORDLESS GRASS AND SHRUB SHEARS







	GC-CG 18 Li - Solo	GC-CG 18/1 Li - Solo
PXC battery voltage / capacity	18 V / -	18 V / -
Cutting width with grass shear blade	100 mm	100 mm
Cutting length with shrub cutting blade	200 mm	-
Spacing between teeth of shrub cutting blade	8 mm	-
Product weight	0.7 kg	0.7 kg
Blade change without tools	•	•
Laser-cut blades	•	•
Metal gear box	•	•
Covered gearbox	-	-
Soft grip	•	•
Telescopic handle	-	-
Number of batteries / number of chargers	0/0	0/0
Article number	34.103.70	34.103.82







CORDLESS PRUNING SAW







	_
	GE-GS 18/150 Li - Solo
PXC battery voltage / capacity	18 V / –
Saw blade length	150 mm
Cutting capacity with branch handle	80 mm
Cutting capacity without branch handle	100 mm
Product weight	1.1 kg
Blade change without tools	•
Removable branch handle	•
Vibration-decoupled battery holder	•
Long-life metal gearing	•
Soft grip	•
Belt clip	•
KWB High-quality saw blade	2x
Number of batteries / number of chargers	0 / 0
Article number	34.082.90



CORDLESS PRUNING SHEARS





	GE-LS 18 Li - Solo
PXC battery voltage / capacity	18 V / –
Max. branch diameter	28 mm
Product weight	0.8 kg
Bypass blades	•
Belt clip	•
ON/OFF sliding switch	•
Sturdy plastic cover	•
Ergonomic handle with soft grip	•
Number of batteries / number of chargers	0 / 0
Article number	34.083.00







CORDLESS PRESSURE SPRAYERS





	GE-WS 18/150 Li - Solo	GE-WS 18/75 Li - Solo
PXC battery voltage / capacity	18 V / -	18 V / -
Filling capacity of the tank	15 l	7.5
Max. spraying pressure	4.5 bar	2.5 bar
Pressure hose length	1400 mm	1400 mm
Max. liquid temperature	40°C	40°C
Product weight	4.4 kg	2.4 kg
Automatic pump, no manual pressure build-up required	•	•
Transparent tank with scale for checking the level	•	•
Individually adjustable brass nozzle	•	•
Telescopic lance made of stainless steel	-	•
Battery cover – provides protection against water ingress	•	•
Spray lance with lockable operating button	•	•
Large clips on the tank – easy opening and closing	-	•
Padded carrying strap	•	•
Large filler opening	•	-
Number of batteries / number of chargers	0/0	0/0
Article number	34.252.30	34.252.20





CORDLESS PRESSURE SPRAYERS







	www.selbst.de		
	GE-WS 18/35 Li - Solo	GE-WS 18/10 Li - Solo	
PXC battery voltage / capacity	18 V / -	18 V / -	
Filling capacity of the tank	3.51	1.0	
Max. spraying pressure	2.5 bar	2.5 bar	
Pressure hose length	1400 mm	-	
Max. liquid temperature	40°C	50°C	
Product weight	2.2 kg	0.9 kg	
Automatic pump, no manual pressure build-up required	•	•	
Transparent tank with scale for checking the level	•	•	
Individually adjustable brass nozzle	•	•	
Telescopic lance made of stainless steel	•	-	
Battery cover – provides protection against water ingress	•	F	
Spray lance with lockable operating button	•	-	
Large clips on the tank – easy opening and closing	•	•	
Padded carrying strap	•	-	
Large filler opening	-	-	
Number of batteries / number of chargers	0 / 0	0 / 0	
Article number	34.252.10	34.252.40	









CORDLESS PRESSURE SPRAYERS ACCESSORIES



	*
	Pressure Sprayer Accessory Kit
Telescopic spray lance	1 - 2 m
Product weight	0.25 kg
Telescopic lance made of stainless steel	•
Plastic spray bell	•
Article number	34.252.05
	11 111 111 111 111 111 111 11 11 11 11





-	Tank 7.5 litres
Filling capacity of the tank	7.5
Product weight	0.8 kg
Transparent tank with scale for checking the level	•
Large metal clip on the tank for opening and closing easily	•
Article number	34.252.06



CORDLESS FANS





	GE-CF 18/2200 Li	GC-CF 18/110 Li
		NEW
PXC battery voltage / capacity	18 V / -	18 V / -
Idle speed	1200 / 1700 / 2200 min ⁻¹	1700 / 2500 / 3300 min ⁻¹
Wind speed	15000 m/h	15500 m/h
Fan diameter	180 mm	110 mm
Product weight	1.2 kg	0.6 kg
Fan head adjustment	360°	290°
Carry handle	•	•
Fastening options	various	Fastening clamp
Number of batteries / number of chargers	0/0	0/0
Article number	34.080.35	34.080.61









BATTERY BELT





	GE-PB 36/18 Li
PXC battery voltage / capacity	Suitable for 18 V appliances and 36 V (2x 18 V) appliances
Number of battery pockets	2 pcs
Cable length	150 cm
Length of hip belt	150 cm
Product weight	1.7 kg
Padded carrying strap	•
Large buckle for easy opening and closing	•
Cable hook	•
Second battery pocket removable	•
Number of batteries / number of chargers	0/0
Article number	34.083.10



GAS HOT AIR GENERATOR WITH RECHARGEABLE BATTERY







	GE-HG 18/370 Niro Li - Solo
PXC battery voltage / capacity	18 V / –
Heating output	37 kW
Hot air flow	1000 m³/h
Max. gas consumption	2693 g/h
Max. operating pressure	1.5 bar
Gas bottle	5 kg - 11 kg propane-butane
Gas type	Propane, butane or propane-butane-mixtures
Product weight	4.7 kg
Housing made of stainless steel	•
Heating jacket made of galvanized steel sheet	•
Piezo ignition	•
On/Off switch for fan	•
Backfire guard + piezo-electric flame guard	•
Solenoid valve + gas valve button	•
Only for use in	Germany + Austria
Number of batteries / number of chargers	0/0
Accessories	Pressure regulator 1500 mbar + gas hose
Article number	23.308.05







CORDLESS HOSE REELS (WATER)

UV-PROTECTION

UV-proof housing and UV-resistant hose (30 m) with stopper ball, quick couplings with aquastop and garden sprayer (with point and cone jet)

HOSE REWIND AT THE TOUCH OF A BUTTON

Effortless, without cranking or dirty hands. As the hose is wound back onto the reel, the hose guide and the cleaning brushes on the feed clean the hose as it is retracted and ensure it doesn't kink

MAINTENANCE FLAP •

Simply access the inside of the hose reel and, thanks to the patented hose guide and fastening system, replace the garden hose quickly and easily or fit your own existing garden hose (suitable for this purpose: GE-HR 18/30 WH Li - Solo)

TOOLLESS INSTALLATION IN WALL BRACKET

The hose reel can be hooked into and unhooked from the wall bracket without tools



WALL BRACKET

The included wall bracket provides the perfect way to mount the reel on the wall of a house or shed. The mounting allows it to be pivoted 90° to the left or right

STORAGE OPTION

The connection hose can be attached for transport or easy storage

RESIDUAL WATER DRAIN

The residual water drain on the underside of the hose reel ensures that no moisture remains in the reel and can simply drip off









TOOLLESS MOUNTING IN TRANSPORT TROLLEY

The hose reel can be removed from the wall bracket and inserted into the trolley (sold separately) without tools, turning a wall-mounted hose reel into a mobile hose trolley

NUMEROUS APPLICATIONS POSSIBILITIES

With a load capacity of up to 50 kg, the hose trolley (41.737.72) can be used for many other applications, such as transporting garden waste (75 l garden waste bag included), potted plants or even crates of drinks





CORDLESS HOSE REELS (WATER)







	_	
	GE-HR 18/30 Li - Solo	GE-HR 18/30 WH Li - Solo NEW NEW
PXC battery voltage / capacity	18 V / –	18 V / -
Garden hose length	30 m	[30 m]*
Garden hose diameter	12.5 mm (1/2")	[12.5 mm (1/2")]*
Connecting hose length	1.5 m	1.5 m
Connecting hose diameter	12.5 mm (1/2")	12.5 mm (1/2")
Swivelling range	180°	180°
Product weight	12.1 kg	8.5 kg
Wall mount incl. dowels and screws	•	•
Garden hose (30 m)	•	-
Garden sprayer (point and cone jet)	•	-
Carrying handle and recessed grips	• / • (2 pcs)	• / • (2 pcs)
Drip stop	•	•
Patented hose guide system	•	•
Hose extraction	continuously	continuously
Cleaning brushes on the feeder	•	•
Maintenance flap	•	•
Residual water drain	•	•
Number of batteries / number of chargers	0 / 0	0/0
Article number	41.737.70	41.737.71

^{*} Hose not included in delivery





CORDLESS HOSE REELS (WATER) ACCESSORY





	Hose and Transport Trolley NEW
Max. load	50 kg
Support surface	28 x 34 cm
Wheel diameter	170 mm
Garden waste bag volume	75 l
Product weight	4.8 kg
Garden waste bag	•
Extension hose (1.5 m / 12.5 mm (1/2"))	• (incl. 2 mounted adapters)
Double coupling for garden hoses	•
Ground spikes for fixing	• (2 pcs)
Article number	41.737.72





CORDLESS AUTOMATIC GARDEN PUMP

SUCTION INDICATOR -

Easy reading of current suction height/suction pressure or possible suction problems

WATER FILLING AND DIRT INDICATOR

A transparent housing tells you at a glance whether and how much water has already been filled in the pump, and whether the coarse filter is dirty

Cordless Automatic Garden Pump

AQUINNA 36/38 F LED AUTOMATIC

HIGH-QUALITY THREADS

Long service life of the threads and therefore the pump

FROST PROTECTION •

Water drain screw for draining residual water easily and for frost protection

CORDLESS AUTOMATIC GARDEN PUMP





POWER LEVEL SWITCH

ECO and BOOST mode: Adjustment of power to the actual application

BATTERY CAPACITY INDICATOR LED

You can see the battery capacity reading directly on the tool at a glance without having to open the battery cover

AUTOMATIC MODE

Automatic switch-on and switchoff when water is required/stopped. that ensures a longer service life through efficient battery use

DRY RUNNING PROTECTION

As soon as no more water is available from the intake side the pump switches off automatically and so protects against damage

	AQUINNA 36/38 F LED AUTOMATIC
PXC battery voltage / capacity	2x 18 V / -
Max. delivery capacity / height	3800 l/h / 37 m
Max. suction height	6 m
Suction connection	33.3 mm (1") ET
Pressure connection	33.3 mm (1") IT
Product weight	4.8 kg
Water filler screw	•
Water drain screw	•
Power level switch: ECO and BOOST mode	•
Battery capacity indicator LED	•
Pre-filter	•
Non-return valve	•
Water filling / dirt indicator	•/•
Suction indicator	•
Automatic mode	•
Dry running protection	•
Number of batteries / number of chargers	0 / 0
Accessories	-
Article number	41.804.20









POWER -CHANGE









	AQUINNA 36/38 F LED	AQUINNA 36/34 NEW	AQUINNA 36/30
PXC battery voltage / capacity	2x 18 V / –	2x 18 V / –	2x 18 V / –
Max. delivery capacity / height	3800 l/h / 37 m	3400 l/h / 37 m	3000 l/h / 26 m
Max. suction height	6 m	6 m	8 m
Suction connection	33.3 mm (1") ET	33.3 mm (1") ET	42 mm (1¼") ET
Pressure connection	33.3 mm (1") IT	33.3 mm (1") IT	33.3 mm (1") IT
Product weight	4.3 kg	3.8 kg	3.3 kg
Water filler screw	•	•	•
Water drain screw	•	•	•
Power level switch: ECO and BOOST mode	•	•	•
Battery capacity indicator LED	•	-	-
Pre-filter	•	-	-
Non-return valve	•	-	-
Water filling / dirt indicator	•/•	• / -	-/-
Suction indicator	-	-	-
Automatic mode	-	-	-
Dry running protection	-	-	-
Number of batteries / number of chargers	0 / 0	0 / 0	0/0
Accessories	-	-	Adapter 33.3 mm (1") ET
Article number	41.804.10	41.804.50	41.804.00







CORDLESS GARDEN PUMPS







	AQUINNA 18/30 F LED	AQUINNA 18/28
PXC battery voltage / capacity	18 V (+ 18 V) / –	18 V / -
Max. delivery capacity / height	3000 l/h / 28 m	2800 l/h / 25 m
Max. suction height	6 m	6 m
Suction connection	33.3 mm (1") ET	33.3 mm (1") ET
Pressure connection	33.3 mm (1") IT	33.3 mm (1") IT
Product weight	3.9 kg	2.4 kg
Water filler screw	•	•
Water drain screw	•	•
Power level switch: ECO and BOOST mode	•	•
Battery capacity indicator LED	•	-
Pre-filter	•	-
Non-return valve	•	-
Water filling / dirt indicator	•/•	-/-
Suction indicator	-	-
Automatic mode	-	-
Dry running protection	-	-
Number of batteries / number of chargers	0/0	0/0
Article number	41.804.30	41.804.40









CORDLESS CLEAR WATER PUMPS



CONNECTION PIPE

Infinitely telescopic with practical holder and movable hose connection for individual positioning of the garden hose

LONG -**CABLE CONNECTION**

Long cable connection for greater immersion depth

POWERFUL MOTOR -

This generates a high delivery pressure of over 2 bar, enabling easy operation of the lawn sprinkler and garden spray gun

STABLE HOUSING ■

High-quality pump housing made of impact-resistant plastic

CORDLESS CLEAR WATER PUMPS





	GE-PP 18 RB Li - Solo
PXC battery voltage / capacity	18 V / –
Max. delivery capacity / height	3000 l/h / 20 m
Max. immersion depth	4 m
Hose connection	33.3 mm (1") ET
Power cord	5 m
Product weight excl. / incl. accessories	2.5 / 2.8 kg
Mobile battery box	•
Integrated cable rewind	•
Integrated wall mount	•
Suspension device made from stainless steel	•
Telescopic extension tube	•
Flexible gooseneck	•
Number of batteries / number of chargers	0/0
Article number	41.704.29

2-IN-1 PUMP

The long cable connection means the GE-PP 18 RB Li can be used as a submersible pressure pump, e.g. in a cistern, and with the adjustable connection pipe as a rain barrel pump

BATTERY OPERATION

Garden watering without a socket - powerful yet independent

BATTERY BOX

Flexible battery box with integrated cable storage holder and miscellaneous fastening options









CORDLESS CLEAR WATER PUMPS







	GE-SP 18 LL Li - Solo
PXC battery voltage / capacity	18 V / –
Max. delivery capacity / height	4500 l/h / 8 m
Max. immersion depth	4 m
Hose connection	33.3 mm (1") ET
Power cord	5 m
Product weight excl. / incl. accessories	2.2 / 2.3 kg
Mobile battery box	•
Dry running protection	•
Integrated cable rewind	•
Integrated wall mount	•
Suspension device made from stainless steel	•
Telescopic extension tube	-
Flexible gooseneck	-
Low level suction down to 1 mm	•
Number of batteries / number of chargers	0 / 0
Article number	41.815.60



CORDLESS CLEAR WATER PUMPS







GE-SP 18 Li - Solo
8 V / -
000 l/h / 8 m
m
5 mm
3.3 mm (1") ET
m
.6 / 2.7 kg
/0
1.815.00







greater immersion depth

CORDLESS DIRTY WATER PUMPS



CORDLESS DIRTY WATER PUMPS







	_
	GE-DP 18/25 Li - Solo
PXC battery voltage / capacity	18 V / –
Max. delivery capacity / height	7500 l/h / 5 m
Max. immersion depth	4 m
Suction down to	35 mm
Max. size of foreign particle	25 mm
Hose connection	42 mm (1¼") ET
Power cord	5 m
Product weight excl. / incl. accessories	3.3 / 3.4 Kg
Mobile battery box	•
Dry running protection	•
Integrated cable rewind	•
Integrated wall mount	•
Suspension device made from stainless steel	•
Low level suction down to 1 mm	-
Power level switch: ECO and BOOST mode	•
Suction level control	-
Number of batteries / number of chargers	0 / 0
Universal hose adapter	•
Article number	41.815.80







CORDLESS DIRTY WATER PUMPS







	GE-DP 18/25 LL Li - Solo
PXC battery voltage / capacity	18 V / -
Max. delivery capacity / height	7000 l/h / 5 m
Max. immersion depth	4 m
Suction down to	1 mm
Max. size of foreign particle	25 mm
Hose connection	42 mm (1¼") ET
Power cord	5 m
Product weight excl. / incl. accessories	3.4 / 3.5 kg
Mobile battery box	•
Dry running protection	•
Integrated cable rewind	•
Integrated wall mount	•
Suspension device made from stainless steel	•
Low level suction down to 1 mm	•
Power level switch: ECO and BOOST mode	•
Suction level control	•
Number of batteries / number of chargers	0 / 0
Universal hose adapter	•
Article number	41.815.90
·	













Einhell Professional stands for top quality, maximum performance and maximum endurance.

This high quality product line features top quality standards, a full range of functions and perfect design. As the result, Einhell Professional helps both the ambitious DIYer and the professional user in the commercial sector to achieve maximum performance on every job.

Einhell is thus at home on the highest level with its familiar positioning "Brand name quality for the best price".

Einhell Professional tools convince with:

- TOP QUALITY
- MAXIMUM PERFORMANCE
- MAXIMUM RUNNING TIME
- MAXIMUM SERVICE LIFE
- OPTIMISED DESIGN
- PERFECT HANDLING FOR PROFESSIONAL USE





TARGET GROUP:

HEAVY-DIY HEAVY DIY AND COMMERCIAL USE.



NO COMPROMISES. EXTENDED GUARANTEE FOR PROFESSIONAL TOOLS.

Einhell delivers the quality expected of tools for commercial use. This is why we also offer an extended guarantee for all PROFESSIONAL tools:

Regular guarantee period 1 year Extension upon registration 2 years

Total guarantee period 3 years (1+2)

THIS IS HOW:

- 1. **Inform yourself** on einhell.de
- 2. Register in your customer account
- 3. **Apply** for the guarantee within 30 days of the date of purchase



www.einhell.de/en/services/warranties/





POWER X-CHANGE ROBOT LAWN MOWERS









CAN BE CONTROLLED FROM EVERYWHERE

Thanks to mobile internet connectability, a smartphone now lets you care for your lawn from wherever you might be.



SMART MODE

In Smart Mode the robot lawn mower automatically draws up a work schedule that is optimally coordinated with the weather, the size of the garden and the customer's preferences.



NETWORKABLE WITH EINHELL SMART TOOLS

Einhell Smart Tools work together automatically in Smart Mode.



YOU DON'T NEED WIFI OR BLUETOOTH

Unlimited range thanks to communication via the mobile phone network.**



WEATHER FORECASTS TAKEN INTO ACCOUNT

In Smart Mode the robot lawn mower takes weather forecasts into account when adjusting to local weather conditions in order to achieve the best possible results.

Another SMART Tool from the Einhell range: **Automatic Home and Garden Pump GE-AW 1144 SMART** (see page 126)





	FREELEXO SMART 750 PROFESSIONAL NEW
PXC battery voltage / capacity	18 V / 3.0 Ah
For lawn areas of up to approx.*	750 m²
Cutting width	18 cm
Cutting height adjustment	infinitely / 20 - 60 mm / central
Suitable for slopes up to	35 %
PXC system battery	•
Smart connectivity	• (GSM/NB-IOT)
Арр	•
LCD display	•
Schedule mode	• (to the minute)
Schedule calculation based on current weather data	•
Multi area mowing	•
Spot Mowing	•
Mowing program for border areas	•
Eco mode	•
Networkable with all Einhell SMART devices	•
Impact, lift and tilt sensors	•
Brushless motor	•
Supplied with charging unit	•
Number of batteries / number of chargers	1/0
Supplied with perimeter wire	175 m
Supplied with fastening hooks	245 pcs
Supplied with accessories	3 connecting clamps, 3 blades
Article number	34.138.11

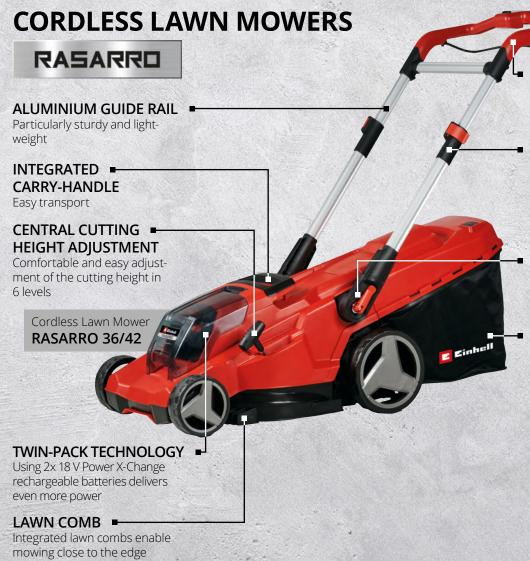
^{*} The stated area coverage is based on the assumption of ideal conditions



 $^{^{\}star\star}$ $\,$ Prerequisite: Available mobile network coverage; within the European Union.









Fatigue-free operation thanks to the ergonomic handle

TELESCOPIC GUIDE RAIL

The individually telescopic (= height-adjustable) long handle enables easy adjustment to the user's size

FOLDABLE GUIDE RAIL

After use, the folding mechanism enables practical storage in minimum space

50 L CATCH BAG WITH LEVEL INDICATOR

Optimum catching and filling characteristics

MORE POWER AND LONGER OPERATING TIMES

The brushless motor guarantees both maximum power and longer operating times per battery charge on top of all the other advantages







	RASARRO 36/42 PROFESSIONAL	
PXC battery voltage / capacity	2x 18 V / 5.2 Ah	
Charging time	100 min	
For lawn areas of up to approx.*	725 m²	
Cutting width	42 cm	
Cutting height adjustment	6 levels / 25 - 75 mm / central	
Grass box capacity	50 I	
Wheel diameter front / rear	150 mm / 220 mm	
Housing material	Plastic	
Product weight	17.2 kg	
Brushless motor	•	
Mulching function	•	
Integrated carry handle	•	
Height-adjustable handlebar	• (telescopic)	
Folding handlebar	•	
Grass box with level indicator	•	
Wide wheels exert less stress on the lawn	•	
Number of batteries / number of chargers	2 / 1 (Twincharger)	
Article number	34.132.72	

* The stated area coverage is based on the assumption of ideal conditions



RASARRO

Die RASARROs are characterised by the following main features:

1. Aluminium guide rail

The long handle made of aluminium is both extremely sturdy and light in weight. It ensures accurate guidance, a long working life and absolutely easy handling.

2. Ergonomically shaped handle area

The ergonomically shaped handlebar with softgrip is highly effective in preventing fatigue during lengthy work sessions







	RASARRO 36/40 PROFESSIONAL 1	RASARRO 36/38 PROFESSIONAL
PXC battery voltage / capacity	2x 18 V / 4.0 Ah	2x 18 V / 4.0 Ah
Charging time	75 min	75 min
For lawn areas of up to approx.*	500 m ²	450 m²
Cutting width	40 cm	38 cm
Cutting height adjustment	6 levels / 25 - 75 mm / central	6 levels / 25 - 75 mm / centra
Grass box capacity	50	45 l
Wheel diameter front / rear	150 mm / 220 mm	150 mm / 220 mm
Housing material	Plastic	Plastic
Product weight	17.4 kg	15.5 kg
Brushless motor	•	•
Mulching function	-	•
Integrated carry handle	•	•
Height-adjustable handlebar	•	• (telescopic)
Folding handlebar	•	•
Grass box with level indicator	•	•
Wide wheels exert less stress on the lawn	•	•
Number of batteries / number of chargers	2 / 1 (Twincharger)	2 / 1 (Twincharger)
Article number	34.132.78	34.131.80

^{*} The stated area coverage is based on the assumption of ideal conditions











CORDLESS LAWN MOWERS





	GP-CM 36/41 Li Brushless - Solo PROFESSIONAL	
PXC battery voltage / capacity	2x 18 V / –	
Charging time	-	
For lawn areas of up to approx.*	-	
Cutting width	41 cm	
Cutting height adjustment	6 levels / 25 - 75 mm / central	
Grass box capacity	50 I	
Wheel diameter front / rear	150 mm / 220 mm	
Housing material	Plastic	
Product weight	15.2 kg	
Brushless motor	•	
Mulching function	-	
Side ejector	-	
Height-adjustable handlebar	•	
Folding handlebar	•	
Grass box with level indicator	•	
Wide wheels exert less stress on the lawn	-	
Integrated carry handle	•	
Variable wheeldrive	-	
Integrated carry handle	•	
Number of batteries / number of chargers	0/0	
Cleaning tool	-	
Article number	34.132.75	

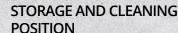
^{*} The stated area coverage is based on the assumption of ideal conditions











Space-saving storage and optimum cleaning

VARIABLE SPEED

Optimum adjustment of the speed to user requirements and the height of the grass

75 L NYLON CATCH BAG WITH FILLING LEVEL INDICATOR

Optimum catching and filling characteristics

Cordless Lawn Mower
GP-CM 36/47 S HW Li

MORE POWER AND LONGER OPERATING TIMES

The brushless motor guarantees both maximum power and longer operating times per battery charge on top of all the other advantages





DOUBLE TWINPACK TECHNOLOGY

Double Twin-Pack devices have slots for two additional rechargeable batteries. If, for example, two additional batteries are inserted in the GP-CM 36/47 S HW Li Brushless Lawn Mower, such that all four rechargeable battery slots are filled, you can mow double the area without recharging.

Example (GP-CM 36/47 S HW Li Brushless): Twinpack $2x 18 V = 350 m^2$ Double Twinpack $2x 18 V + 2x 18 V = 350 m^2 + 350 m^2 = 700 m^2$





	GP-CM 36/47 S HW Li Brushless PROFESSIONAL
PXC battery voltage / capacity	4x 18 V / 4.0 Ah
Charging time	75 min
For lawn areas of up to approx.*	700 m ²
Cutting width	47 cm
Cutting height adjustment	6 levels / 30 - 65 mm / central
Grass box capacity	75
Wheel diameter front / rear	200 mm / 280 mm
Housing material	Steel
Product weight	31.0 kg
Brushless motor	•
Mulching function	•
Side ejector	•
Height-adjustable handlebar	•
Folding handlebar	•
Grass box with level indicator	•
Wide wheels exert less stress on the lawn	•
Integrated carry handle	-
Variable wheeldrive	•
Integrated carry handle	-
Number of batteries / number of chargers	4 / 2 (Twincharger)
Cleaning tool	•
Article number	34.132.00

^{*} The stated area coverage is based on the assumption of ideal conditions









HEIGHT ADJUSTABLE LONG HANDLE

Perfect adjustment to any body size and space-saving storage after use – quick and easy thanks to the quick-release function

65 L FABRIC CATCH BAG WITH FILLING LEVEL INDICATOR

Optimum catching and filling characteristics

MORE POWER AND LONGER OPERATING TIMES

The brushless motor guarantees both maximum power and longer operating times per battery charge on top of all the other advantages



'ALL-IN-ONE' CONTROL PANEL

VARIABLE WHEEL DRIVE -

Thanks to the large rotary switch, the speed can be set easily and conveniently. This allows the user to perfectly adapt the driving speed to the walking speed

BATTERY CHARGE INDICATOR

The status LED permanently informs about the charge level of the batteries without opening the battery cover

ECO MODE -

Power-saving mode with reduced speed for longer running time. Particularly suitable for low grass or special tasks such as collecting leaves or scarifying residues









	GP-CM 36/52 S Li Brushless PROFESSIONAL	1	GP-CM 36/47 S Li Brushless PROFESSIONAL	2
PXC battery voltage / capacity	4x 18 V / 5.2 Ah	-	4 x 18 V / 4.0 Ah	
Charging time	100 min		75 min	
For lawn areas of up to approx.*	1200 m²		700 m²	
Cutting width	52 cm		47 cm	
Cutting height adjustment	9 levels / 25 - 80 mm / central		9 levels / 25 - 80 mm / central	
Grass box capacity	65 I		65 I	
Wheel diameter front / rear	204 mm / 280 mm		204 mm / 280 mm	
Housing material	Steel		Steel	
Product weight	29.7 kg		29.6 kg	
Brushless motor	•		•	
Eco mode	•		•	
Mulching function	•		•	
Side ejector	•		•	
Height-adjustable handlebar	•		•	
Folding handlebar	•		•	
Grass box with level indicator	•		•	
Wide wheels exert less stress on the lawn	•		•	
Variable wheeldrive	•		•	
Number of batteries / number of chargers	4 / 2 (Twincharger)		4 / 2 (Twincharger)	
Article number	34.133.20		34.133.10	

^{*} The stated area coverage is based on the assumption of ideal conditions









CORDLESS TILLER

CONTROL PANEL -

Multifunctional control panel. All important functions can be viewed in one place – controllable at any time: Battery-level indicator, electronic speed control lever

MORE POWER AND LONGER OPERATING TIMES

The brushless motor guarantees both maximum power and longer operating times per battery charge on top of all the other advantages



Cordless Tiller

GP-CR 36/45 Li E Brushless

TOOLLESS BLADE EXCHANGE

WORKING DEPTH OF UP TO 23 CM

APPLICATION WITH 4 OR 6 BLADES

For the required working width





HEIGHT-ADJUSTABLE WHEELS

for easy transport and storage





	GP-CR 36/45 Li E Brushless - Solo PROFESSIONAL NEW
PXC battery voltage / capacity	4x 18 V / –
Working width	30 - 45 cm
Working depth	230 mm
Number of blades	4 - 6 St.
Cultivator blade diameter	245 mm
Housing material	Metal
Product weight	23.8 kg
Brushless motor	•
Height-adjustable wheels for easy transportation	•
Folding handlebar	•
Electronic speed control	•
Brake shoe	•
Integrated carry handle	•
Two-hand safety switch	•
Soft grip	•
Number of batteries / number of chargers	0/0
Article number	34.312.20





DOUBLE TWINPACK TECHNOLOGY

Double Twin-Pack devices have slots for two additional rechargeable batteries. If, for example, two additional batteries are inserted in the GP-CR 36/45 Li E Brushless Brushless Tiller, such that all four rechargeable battery slots are filled, you can process double the area without recharging





DOUBLE HANDLE WITH **SOFTGRIP**

Enables ergonomic and safe working

METAL FRAME -

Maximum stability and torsional stiffness

3 DIFFERENT MODES

Customised setting options: Anti-clockwise - to loosen the

Clockwise ECO - light drilling tasks in soft ground

Clockwise HIGH – maximum power setting for hard surfaces

ROBUST METAL DRILL BIT

The quality drill bit ensures perfect drill holes. Ø 150 mm, length 800 m

MORE POWER AND LONGER OPERATING

The brushless motor guarantees both maximum power and longer operating times per battery charge on top of all the other advantages





	GP-EA 18/150 Li Brushless - Solo PROFESSIONAL
PXC battery voltage / capacity	18 V / -
Drilling diameter	150 mm
Drill bit length	800 mm
Speed	125 min ⁻¹
Product weight	6.0 kg
Brushless motor	•
Drill bit change without tools	•
Metal frame	•
Clockwise / counter-clockwise operation	•
Soft grip	•
Number of batteries / number of chargers	0/0
Article number	34.370.00









CORDLESS EARTH AUGER ACCESSORIES

Suitable for

Article number









Earth Auger 120 mm

GP-EA 18/150 Li Brushless 34.370.10

GP-EA 18/150 Li Brushless

34.370.11

GP-EA 18/150 Li Brushless

Extension

34.370.12





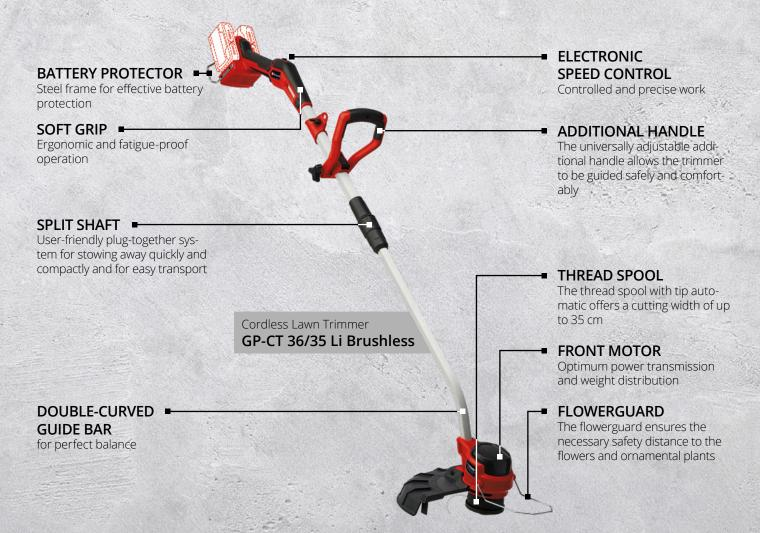








CORDLESS LAWN TRIMMER







	GP-CT 36/35 Li Brushless - Solo PROFESSIONAL	NEW
PXC battery voltage / capacity	2x 18 V / –	
Cutting width	35 cm	
Thread diameter	2.0 mm	
Thread length	8 m	
Product weight	3.5 kg	
Long handle with ergonomic double bend	•	
Infinitely adjustable long handle	•	
Flower guard	•	
Automatic jog line feed	•	
Split shaft	•	
Electronic speed control	•	
Battery Protector	•	
Soft grip	•	
Wall bracket	-	
Number of batteries / number of chargers	0/0	
Thread spool	•	
Carrying strap	•	
Article number	34.113.30	





* Tested and recommended by Forum: Gesunder Rückenbesser leben e.V. and Bundesverband deutscher Rückenschulen (BdR) e.V.

More information available from: AGR e.V., Stader Str. 6, 27432 Bremervörde, Tel. +49 4761/92 63 580, www.agr ev.de

NEW

Cordless Hedge Trimmer

GP-CH 18/61 Li Brushless






CORDLESS HEDGE TRIMMER

SWIVELING ► REAR HANDLE

Optimum handling – for comfortable vertical cuts without fatigue



Thanks to the 2-stage speed regulation, you can choose between a long battery life and maximum power to cut thicker branches with ease

ERGONOMIC ► FRONT HANDLE

The front handle with several micro switches and several soft grip surfaces makes it comfortable to work with

METAL GEARBOX -

Rugged metal gearing for efficient power transmission and long product life



	GP-CH 18/61 Li Brushless - Solo PROFESSIONAL
PXC battery voltage / capacity	18 V / -
Charging time	-
Max. running time	-
Bar length	670 mm
Cutting length	610 mm
Spacing between teeth	26 mm
Product weight	2.9 kg
Turnable rear handle	•
Ergonomic front handle thanks to micro switches	•
Cutting collector	•
Laser-cut and diamond-ground blades	•
Metal gear box	•
Soft grip	•
Aluminium cover over cutters	•
Number of batteries / number of chargers	0/0
Protective cover with wall mount	•
Article number	34.109.35



CUTTINGS COLLECTOR

Perfect removal of the cuttings from the top of the hedge when trimming hedges is ensured by the practical cuttings collector

ALUMINIUM COVER

The product comes complete with a sturdy aluminium cover for protecting the high quality blades

HIGH QUALITY BLADES

The blades made of laser-cut and diamond ground steel are designed for maximum precision and durability

IMPACT PROTECTION

The impact protection protects the blades and work area from damage

ANTI-BLOCKING SYSTEM

Thanks to this system, blockages are released and it thus ensures optimal safety at work

MORE POWER AND LONGER OPERATING TIMES

The brushless motor guarantees both maximum power and longer operating times per battery charge on top of all the other advantages







TOP-HANDLED CORDLESS CHAINSAW



OREGON HIGH-QUALITY CHAIN AND BAR

OREGON chains and bars enable effortless sawing and perfect cutting results





	FORTEXXA 18/20 TH PROFESSIONAL
PXC battery voltage / capacity	18 V / –
Bar length	200 mm
Cutting length	140 mm
Cutting speed	7 m/s
Oil tank capacity	75 ml
Product weight	2.5 kg
Brushless motor	•
OREGON quality bar and chain	•
Toolless chain tensioning and changing	•
Automatic chain lubrication	•
Sturdy stop claws made of metal	•
Kickback protection with mechanical instant chain brake	•
Chain catch bolt	•
Soft grip	•
Large oil filler opening	•
Tip guard	•
Number of batteries / number of chargers	0/0
Protective cover	•
Article number	46.000.20



reaction mechanical chain brake

to reduce the risk of kickback. Cutting a branch from underneath is also made easier

MORE POWER AND LONGER OPERATING

The brushless motor guarantees both maximum power and longer operating times per battery charge on top of all the other advantages



* WARNING: This chainsaw may only be used by trained tree careworkers. Misactions in compliance with safety instructions may cause serious injuries.





CORDLESS CHAINSAW



TWIN-PACK 18V]+ 18V] > 36 V TECHNOLOGY

TWIN-PACK TECHNOLOGY -

Using 2x 18 V Power X-Change rechargeable batteries delivers even more power

HIGH TORQUE ■

Caters for effective cutting





se bst	TESTSIEGER
ist der Mann	Haus & Garten Te
RAXISTEST GUT (1,6)	sehr gut
ESTSIEGER	GE-LE 36/35 U-Solo
Ausgabe 11/2020 ()Austate to bot	Kraftvolle Akkusäge mit überzeugender Leistung

teeing maximum user-friendli-**MORE POWER AND** LONGER OPERATING

TIMES

The brushless motor guarantees both maximum power and longer operating times per battery charge on top of all the other advantages

out without tools, thus guaran-



	GP-LC 36/35 Li Brushless - Solo PROFESSIONAL
PXC battery voltage / capacity	2x 18 V / –
Bar length	350 mm
Cutting length	330 mm
Cutting speed	15 m/s
Oil tank capacity	115 ml
Product weight	4.0 kg
Brushless motor	•
OREGON quality bar and chain	•
Toolless chain tensioning and changing	•
Automatic chain lubrication	•
Sturdy stop claws made of metal	•
Kickback protection with mechanical instant chain brake	•
Chain catch bolt	•
Soft grip	•
Large oil filler opening	•
Tip guard	-
Number of batteries / number of chargers	0/0
Protective cover	•
Article number	45.017.80







CORDLESS LEAF BLOWERS

MORE POWER AND LONGER OPERATING TIMES

The brushless motor guarantees both maximum power and longer operating times per battery charge on top of all the other advantages



ADJUSTABLE AND REMOVABLE TUBE

Enables ideal adjustment to any body size and space-saving storage

ROBUST METAL RING •

The tube end is protected from damage by a robust metal ring to extend the leaf blower's lifetime











	GP-LB 36/210 Li E Brushless - Solo PROFESSIONAL
PXC battery voltage / capacity	2x 18 V / -
Charging time	-
Max. running time	-
Max. blow velocity	210 km/h
Max. blowing air flow	816 m³/h
Idle speed	10000 - 22300 min ⁻¹
Product weight	2.4 kg
Brushless motor	•
Turbo function	•
Electronic speed control	•
Carrying strap	•
Soft grip	•
Number of batteries / number of chargers	0/0
Article number	34.336.20



TURBO FUNCTION

Turbo switch – for maximum blowing volume to effortlessly move wet leaves, for example



BALANCE HANDLE

Thanks to the balance handle with soft grip, the cordless leaf blower is both pleasant and secure to hold for particularly user-friendly operation

ELECTRONIC SPEED CONTROL

Thanks to the electronic speed control, the blowing power can be precisely dosed according to all requirements

INCL. CARRYING STRAP

Comfortable to work with and takes the strain off the use





CORDLESS LEAF BLOWERS

BALANCE HANDLE -

Thanks to the balance handle with soft grip, the cordless leaf blower is both pleasant and secure to hold for particularly user-friendly operation

TURBO FUNCTION -

The maximum blowing power is activated by the Turbo Switch

ELECTRONIC ■ SPEED CONTROL

Speed and blowing velocity can be et on a practical LED panel. This results in each stage being clearly indicated to the user.



Cordless Leaf Blower
GP-LB 18/200 Li GK Brushless

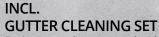


The axial impeller technology results in maximum concentration of the air inside the tube, thus providing an optimum combination of blowing velocity and air volume

MORE POWER AND LONGER OPERATING TIMES

The brushless motor guarantees both maximum power and longer operating times per battery charge on top of all the other advantages





5-piece / can be mounted without tools











CORDLESS LEAF BLOWERS



	GP-LB 18/200 Li GK Brushless - Solo PROFESSIONAL	GP-LB 18/200 Li E Brushless - Solo PROFESSIONAL
PXC battery voltage / capacity	18 V / –	18 V / –
Charging time	-	-
Max. running time	-	-
Max. blow velocity	200 km/h	200 km/h
Max. blowing air flow	670 m³/h	670 m³/h
Idle speed	13000 - 18000 min ⁻¹	13000 - 18000 min ⁻¹
Product weight	2.2 kg	2.2 kg
Brushless motor	•	•
Turbo function	•	•
Electronic speed control	•	•
Carrying strap	-	-
Soft grip	•	•
Gutter cleaning set	•	– (available as an accessory)
Number of batteries / number of chargers	0/0	0 / 0
Article number	34.335.50	34.335.55

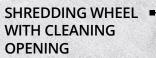








CORDLESS LEAF VACUUM



Effortless access to the impeller wheel in order to remove any residues

TOOLLESS CHANGEOVER

Quick changing over between vacuum und blowing function easily without any tools

WALL HOLDER

Integrated wall mount for space-saving storage

HIGH-QUALITY DEBRIS BAG

Big debris bag with window for level inspection



E Einhell





	VENTURRO 36/240 PROFESSIONAL
PXC battery voltage / capacity	2x 18 V / -
Max. blow velocity	240 km/h
Max. suction power	740 m³/h
Idle speed	8000 - 15000 min ⁻¹
Shredding function	10:1
Debris bag volume	45 l
Product weight	3.6 kg
Toolless change-over between suction and blasting function	•
Brushless motor	•
Turbo function	•
Electronic speed control	•
Additional handle	•
Cleaning opening with safetey switch	•
Guiding wheels	• (height adjustable)
Debris bag with window	•
Carrying strap	•
Soft grip	•
Number of batteries / number of chargers	0/0
Article number	34.336.40



SPEED CONTROL WITH TURBO SWITCH

Set the blow and suction velocity to match every purpose. Turbo Switch with maximum power for damp leaves. The practical LED display indicates the level selected

QUICK FASTENING SYSTEM

Clever click-in fastening of the debris bag for easy emptying

Cordless Leaf Vacuum VENTURRO 36/240

GUIDING WHEELS (HEIGHT-ADJUSTABLE)

Large, robust wheels provide optimum weight relief and stability even on rugged terrain

INCL. CARRYING STRAP

The integrated carrying strap makes it particularly comfortable to work with and takes the strain off the user

MORE POWER AND LONGER OPERATING TIMES

The brushless motor guarantees both maximum power and longer operating times per battery charge on top of all the other advantages





SYSTEM CASES E-CASE



COMPATIBILITY

All E-Case sizes are mutually compatible and interconnectable

E-CASE-SYSTEM

FOLD-IN HANDLES ■

Carrying the case is comfortable thanks to two fold-in and ergonomic handles - one on the top and one on the side

SPLASH-PROOF DESIGN

E-Cases are designed to keep out not only splash water but also dirt and dust in order to protect tools and accessories

HIGH-QUALITY MATERIAL

The E-Case is made of polyresistance

TELESCOPIC, EXTRA-WIDE HANDLE

ensures an easy transport



SPACER CLIPS

to protect your hand of getting pinched

STURDY FASTENERS

for closing the case securely

LOCKING SYSTEM

The locking system ensures the connection of stacked cases, this allows easy transport and storage

LARGE, RUBBERISED WHEELS

The large (Ø 15 cm) rubberised wheels enable comfortable rolling on any surface

propylene. That ensures heat resistance, stiffness and impact

STURDY, STACKABLE AND CONNECTABLE









SYSTEM CASES E-CASE

POWER -CHANGE







1

	E-Case S-F	E-Case M
Items supplied	1x system case + 2x foam inserts for devices	1x E-Case M + 1x hand tool insert
Internal dimensions	415 x 280 x 95 mm	415 x 280 x 250 mm
External dimensions	444 x 330 x 131 mm	444 x 330 x 295 mm
Load capacity	25 kg	90 kg
Product weight	1.7 kg	2.9 kg
Stackable + locking system	•	•
Splash-proof	•	•
Lockable	•	•
Telescopic handle + wheels	-	-
Foam inserts	1x inlay for lid, 1x inlay for base	-
Plastic compartments	-	-
Hand tool insert	-	•
Article number	45.400.11	45.400.21





SYSTEM CASES E-CASE









	E-Case L	E-Case Tower
Items supplied	1x E-Case L + 1x hand tool insert + 2x spacer clips	1x E-Case S + 2x foam inlays, 1x E-Case S + 1x set of plastic compartments, 1x E-Case L + 1x hand tool insert + 2x spacer clips
Internal dimensions	415 x 273 x 320 mm	415 x 280 x 95 mm (E-Case S), 415 x 273 x 320 mm (E-Case L)
External dimensions (incl. telescopic handle)	444 x 406 x 355 mm	444 x 368 x 700 mm
Load capacity	120 kg	120 kg
Product weight	6.3 kg	10.1 kg
Stackable + locking system	•	•
Splash-proof	•	•
Lockable	•	•
Telescopic handle + wheels	•	•
Foam inserts	-	1x inlay for lid, 1x inlay for base
Plastic compartments	-	2x long, 3x mid-length, 4x short dividers
Hand tool insert	•	•
Article number	45.400.14	45.400.15







SYSTEM CASES E-CASE





	E-Case Toolbox	E-Case Bag
	NEW NEW	NEW NEW
Items supplied	1x E-Case Toolbox	1x E-Case Bag
External dimensions	444 x 320 x 210 mm	440 x 220 x 330 mm
Internal dimensions	403 x 290 x 195 mm	430 x 210 x 290 mm
Load capacity	90 kg	30 kg
Product weight	1.7 kg	1.5 kg
Stackable + locking system	•	•
Article number	45.400.37	45.400.36





E-CASES ACCESSORIES





	Set of Plastic Compartments	Grid Foam
Suitable for	E-Case S-F	E-Case S-F
Items supplied	2x long, 3x medium, 4x short dividers	1x adjustable grid foam inlay
Article number	45.400.12	45.400.13







25 kgMaximum loading of a single case when carried by the handle on the side



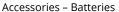
Maximum loading of several cases when carried by the handle on the top



120 kgMaximum total load
E-Case L + stacked cases



1000 kgMaximum permissible loading of the case at the bottom of the stack









IT'S YOUR CHOICE. WHAT DOES MULTI-AH MEAN?

Thanks to MULTI-Ah technology, switching over from a 5 Ah battery to a 8 Ah battery is really easy and can be done with just the push of a button. The 5 Ah battery has a 3x longer total service life and is suitable for lighter applications (e.g. cordless lamp or cordless screwdriver). The 8 Ah batteryo ffers them aximum running time for more capacity-intensive applications (e.g. cordless lawn mower or cordless wet and dry vacuum cleaners).





1) In comparison to every standard lithium-ion battery

2) In comparison to the 5 Ah battery

ACCESSORIES – BATTERIES


















Items supplied	
PXC battery voltage / capacity	
Battery power	
Product weight	
Article number	

5-8 Ah Multi-Ah Power X-Change Plus Battery
1 battery
18 V / 8.0 Ah or 5.0 Ah (depending on the application)
max. 1350 W
1.04 kg
45.116.00





4-6 Ah Multi-Ah Power X-Change Plus Battery







Scan the barcode to receive information about the supported projects

CLIMATE PROTECTION PROJECTS AT CLIMATEPARTNER.

To compensate the CO2 emissions of our Power X-Change batteries we are supporting climate protection projects in the areas of sustainable power generation and marine conservation. The compensation covers CO2 emissions of the battery types 3.0 Ah Plus, 4.0 Ah Plus, 4-6 Ah Multi-Ah Plus and 5-8 Ah Multi-Ah Plus from production to sales.

The climate protection projects selected via ClimatePartner are certified in accordance with international standards such as Verified Carbon Standard (VCS) or Gold Standard (GS) and are regularly checked by independent third-parties. This assures and confirms the climate protection impact of the projects (CO2 reduction) on a regular basis.

For detailed information use the QR code.







NO CHANCE FOR DUST AND WATER. OFFICIALLY TESTED ACCORDING TO IP57 PROTECTION CLASS.*




WHAT DOES IP57 MEAN?

DUST 5

7 WATER


Protected from all types of foreign bodies and dust - be it wood, brick or metal.





Protected from high pressure water spray and temporary submersion – to a maximum depth of 1 m for up to 30 minutes.







In addition to the sealed housing there is a sensor controlled safety cut out to prevent short circuiting under water.

After the contacts have been dried, the battery is ready for use

ACCESSORIES - BATTERIES











	4.0 Ah SEALED Power X-Change Plus Battery NEW	3.0 Ah SEALED Power X-Change Plus Battery NEW
Items supplied	1 battery	1 battery
PXC battery voltage / capacity	18 V / 4.0 Ah	18 V / 3.0 Ah
Battery power	max. 900 W	max. 900 W
Product weight	0.58 kg	0.57 kg
Article number	45.116.27	45.116.18





^{*} Protection according to IP57 applies to the battery itself. It does not apply to tools operated with the battery





ACCESSORIES - BATTERIES











Items su	ipplied		
PXC batt	ery voltage /	capacity	
Battery	power		
Product	weight		
Article n	umber		

5.2 Ah Power X-Change Plus Battery
1 battery
18 V / 5.2 Ah
max. 1260 W
0.89 kg
45.114.37

PTAXIS 5/22	bajr
4.0 Ah Power) Battery	K-Change Plus
1 battery	
18 V / 4.0 Ah	
max. 900 W	
0.58 kg	
45.115.53	

- '
3.0 Ah Power X-Change Plus Battery
1 battery
18 V / 3.0 Ah
max. 900 W
0.57 kg
45.115.01















Items	supplied			
PXC b	attery volta	ge / capacit	у	
Batte	y power			
Produ	ct weight			
Article	number			

www_selbst.de
4.0 Ah Power X-Change Battery
1 hattom
1 battery
18 V / 4.0 Ah
max. 900 W
0.65 kg
45.113.96

2.0 Ah Power X-Change Battery		
1 battery		
18 V / 2.0 Ah		
max. 450 W		
0.40 kg		
45.113.95		






4.0 Ah BATTERY – 4.0 Ah PLUS BATTERY. WHERE'S THE DIFFERENCE?

By switching to the new "21700" cell format (21 mm diameter, 70.0 mm length) our latest Power X-Change batteries have acquired the best combination of power/running time and weight.

Why? Using this cell technology it is possible to achieve the same power and running time with five cells instead of the previous ten.

Benefits? The new batteries are 12 % lighter and 13 % more compact than their predecessors – at 100 % power and running time.

Results: Light-weight all-rounders for energy-intensive applications such as in cordless chainsaws.



^{*} in comparison to the conventional 4 Ah battery



ACCESSORIES – TWIN PACKS







	2x 5.2 Ah Power X-Change Twin Pack	2x 4.0 Ah Power X-Change Twin Pack
Items supplied	2 batteries	2 batteries
PXC battery voltage / capacity	2x 18 V / 5.2 Ah	2x 18 V / 4.0 Ah
Battery power	max. 2x 1260 W	max. 2x 900 W
Product weight	1.78 kg	1.32 kg
Article number	45.115.26	45.114.89









	2x 4.0 Ah Power X-Change Plus Twin Pack NEW	2x 3.0 Ah Power X-Change Plus Twin Pack NEW
Items supplied	2 batteries	2 batteries
PXC battery voltage / capacity	2x 18 V / 4.0 Ah	2x 18 V / 3.0 Ah
Battery power	max. 2x 900 W	max. 2x 900 W
Product weight	1.16 kg	1.14 kg
Article number	45.116.29	45.116.31





PXC ACCESSORIES





	Battery Mounting Gadget	Battery Protector				
Items supplied	2 battery mounting gadgets, 4 screws, 4 dowels	1 battery cover				
Suitable for (batteries)	all 18 V Power X-Change batteries	all 18 V Power X-Change batteries				
Can be used for (devices)	-	HYPRESSO 18/24, TE-DA 18/760 Li, GE-WS 18/10 Li				
Special feature	The batteries latch in place and are secure in every position	Protects the battery against dust and moisture				
Article number	45.141.55	41.401.51				







ACCESSORIES -CHARGERS



	2x2 Power X-Quattro Charger 4 A
Items supplied	1 charger
Can be used for	18 V Power X-Change batteries
Charging current	4 A
Mains voltage	220 - 240 V ~ 50 - 60 Hz
Multiple-port charger	4 charging slots allow 2 batteries to be charged at the same time
Boost mode	-
Integrated wall mount	-
Article number	45.121.02



Power X-Twincharger 3 A
1 charger
18 V Power X-Change batteries
3 A
220 - 240 V ~ 50 - 60 Hz
• 2 charging slots allow 2 batteries to be charged at the same time
-
•
45.120.69









Power X-Boostcharger 8 A	Power X-Fastcharger 4 A
1 charger	1 charger
18 V Power X-Change batteries	18 V Power X-Change batteries
3 - 8 A	4 A
220 - 240 V ~ 50 - 60 Hz	220 - 240 V ~ 50-60 Hz
-	-
•	-
•	•
45.121.55	45.121.03
	1 charger 18 V Power X-Change batteries 3 - 8 A 220 - 240 V ~ 50 - 60 Hz - •





OUT-AND-ABOUT AND NO POWER SOCKET AVAILABLE? NO PROBLEM THANKS TO EINHELL!



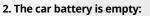
	Power X-Car Charger 3 A
Items supplied	1 charger
Can be used for	18 V Power X-Change batteries
Charging current	3 A
Operating voltage	12 V DC
Multiple-port charger	-
Boost mode	-
Protection electronics for the car battery	•
Integrated wall mount	•
Article number	45.121.13



POWER X-CAR CHARGER

PROTECTION ELECTRONICS FOR THE **CAR BATTERY**

1. The car battery is weak: Charging stops and both indicator lights blink in alternation – the car battery is protected from further discharge. In this state the car can still be started.



The indicator lights go out – the car battery is protected from exhaustive discharge.





ACCESSORIES -STARTER KITS







	2x 4.0 Ah PXC Twincharger Starter Kit
Items supplied	2 batteries + 1 Twincharger
PXC battery voltage / capacity	2x 18 V / 2x 4.0 Ah
Battery power	max. 2x 900 W
Charging current	3 A
Mains voltage	220 - 240 V ~ 50-60 Hz
Multiple-port charger	• 2 charging slots allow 2 batteries to be charged at the same time
Boost mode	-
Integrated wall mount	•
Article number	45.121.12



Ready To Go means:: The battery is ready for use. It can remain in the charger for full, low-stress charging up to 100 %.













	4-6 Ah PXC Boostcharger Starter Kit
Items supplied	1 battery + 1 Power X-Boostcharger 6 A
PXC battery voltage / capacity	18 V / 6.0 Ah or 4.0 Ah (depending on the application)
Battery power	max. 1350 W
Charging current	6 A
Mains voltage	220 - 240 V ~ 50-60 Hz
Multiple-port charger	-
Boost mode	•
Integrated wall mount	•
Article number	45.121.43









READY TO GO IN 50 min	

	•		•
	5.2 Ah PXC Fastcharger Starter Kit	4.0 Ah Power X-Change Starter Kit	2.5 Ah Power X-Change Starter Kit
Items supplied	1 battery + 1 Power X-Fastcharger 4 A	1 battery + 1 Power X-Charger 3 A	1 battery + 1 Power X-Charger 3 A
PXC battery voltage / capacity	18 V / 5.2 Ah	18 V / 4.0 Ah	18 V / 2.5 Ah
Battery power	max. 1260 W	max. 900 W	max. 720 W
Charging current	4 A	3 A	3 A
Mains voltage	220 - 240 V ~ 50-60 Hz	220 - 240 V ~ 50-60 Hz	220 - 240 V ~ 50-60 Hz
Multiple-port charger	+	-	-
Boost mode	-	-	-
Integrated wall mount	•	•	•
Article number	45.121.14	45.120.42	45.120.97













THE BATTERY GUIDE - IT'S WHAT YOU NEED THAT MATTERS.

			18 V 2.0 Ah	18 V 2.5 Ah	18 V 3.0 Ah	18 V 4.0 Ah	18 V 5.2 Ah	18 V 6.0 Ah	18 V 8.0 Ah
Petrol Lawn Mower	GC-PM 51/3 S HW-E Li	9	174 starts	218 starts	261 starts	347 starts	452 starts	522 starts	695 starts
(Power X-Change Electric Start)	GC-PM 46 SM HW-E Li	9	193 starts	242 starts	290 starts	386 starts	502 starts	580 starts	772 starts
	RASARRO 36/42		300 m²	350 m²	450 m²	550 m²	725 m²	875 m²	1100 m ²
	RASARRO 36/40		280 m²	330 m²	425 m²	500 m ²	700 m²	850 m²	1000 m ²
	RASARRO 36/38		300 m²	330 m²	400 m ²	450 m²	700 m²	800 m²	900 m²
	RASARRO 36/36		250 m²	290 m²	400 m ²	450 m²	650 m²	800 m ²	900 m²
	RASARRO 36/34		200 m²	250 m²	300 m ²	400 m ²	500 m ²	600 m ²	800 m ²
	GP-CM 36/52 S Li Brushless	2/4	275 m ² 550 m ²	315 m ² 630 m ²	350 m ² 700 m ²	450 m ² 900 m ²	600 m ² 1200 m ²	700 m ² 1400 m ²	800 m ² 1600 m ²
	GP-CM 36/47 S Li Brushless	2/4	175 m² 350 m²	215 m ² 430 m ²	250 m ² 500 m ²	350 m ² 700 m ²	500 m ² 1000 m ²	600 m ² 1200 m ²	700 m ² 1400 m ²
	GP-CM 36/47 S HW Li Brushless	2/4	175 m ² 350 m ²	215 m ² 430 m ²	250 m ² 500 m ²	350 m ² 700 m ²	500 m ² 1000 m ²	600 m ² 1200 m ²	700 m ² 1400 m ²
Cordless	GE-CM 36/48 Li M Brushless	2/4	250 m ² 500 m ²	260 m ² 520 m ²	300 m ² 600 m ²	500 m ²	600 m ² 1200 m ²	700 m ² 1400 m ²	1000 m ² 2000 m ²
Lawn Mowers	GE-CM 36/43 Li M Brushless		300 m²	350 m²	450 m²	600 m ²	750 m²	900 m²	1200 m²
	GP-CM 36/41 Li Brushless		280 m²	330 m²	425 m²	500 m ²	700 m²	850 m²	1000 m²
	GE-CM 36/37 Li Brushless		250 m²	290 m²	400 m²	450 m²	650 m ²	800 m ²	900 m²
	GE-CM 36/36 Li Brushless		240 m²	270 m²	350 m²	400 m²	600 m ²	700 m²	960 m²
	GE-CM 36/34-1 Li		200 m²	250 m²	300 m²	400 m²	500 m ²	600 m ²	800 m ²
	GE-CM 36/33 Li		200 m²	250 m²	300 m ²	400 m ²	500 m ²	600 m²	800 m²
	GE-CM 18/33 Li Brushless		100 m²	140 m²	180 m²	250 m²	300 m²	350 m²	500 m ²
	GE-CM 18/32 Li Brushless		300 m²	140 m²	180 m²	250 m²	300 m²	350 m²	500 m ²
	GE-CM 18/30 Li Brushless		70 m²	100 m²	150 m²	210 m²	270 m²	300 m²	420 m²
Cordless Push Reel Mower	GE-HM 18/38 Li		150 m²	190 m²	250 m²	300 m²	400 m²	450 m²	600 m²
	GE-SC 36/35 Li Brushless		150 m²	190 m²	225 m²	300 m²	400 m²	450 m²	550 m²
Cordless	GE-SA 36/35 Li Brushless		150 m²	190 m²	225 m²	300 m²	400 m²	450 m²	550 m²
Scarifiers/Aerators	GC-SC 36/31 Li		100 m²	130 m²	200 m²	250 m²	300 m²	350 m²	500 m ²
	GC-SC 18/28 Li Brushless		80 m²	100 m²	120 m²	160 m²	210 m²	240 m²	350 m²
	GE-CR 30 Li	X	20 min	21 min	25 min	35 min	50 min	60 min	70 min
Cordless Tillers	GP-CR 36/45 Li E Brushless	2 BATTS 4 BATTS	8-10 min 16-20 min	10-13 min 20-26 min	13-16 min 26-32 min	16-20 min 32-40 min	22-28 min 44-56 min	24-32 min 48-64 min	32-40 min 64-80 min
	GE-CR 18/20 Li E	X	25-35 min	30-40 min	40-50 min	50-70 min	70-90 min	80-100 min	100-140 min





					and the second	(a)			
			18 V 2.0 Ah	18 V 2.5 Ah	18 V 3.0 Ah	18 V 4.0 Ah	18 V 5.2 Ah	18 V 6.0 Ah	18 V 8.0 Ah
Cordless Earth Auger	GP-EA 18/150 Li Brushless	MAHA .	15 pcs	20 pcs	30 pcs	40 pcs	50 pcs	60 pcs	80 pcs
Cordless Spreader	GE-SR 18/22 Li	X	4 h	5 h	7 h	8 h	10 h	11 h	15 h
Cordless Universal Spreader	GE-US 18 Li	X	3 h	4 h	6 h	7 h	9 h	10 h	14 h
Cordless Spreader	GE-ST 36/40 Li E	X	20 min	25 min	30 min	40 min	50 min	60 min	80 min
Covellage Souther	AGILLO 36/255	<u>A</u>	30 min 25 min	35 min 28 min	45 min 35 min	65 min 45 min	80 min 60 min	90 min 70 min	130 min 90 min
Cordless Scythes	AGILLO 18/200	<u>A</u>	20 min 12 min	25 min 15 min	35 min 20 min	50 min 30 min	65 min 45 min	75 min 55 min	100 min 60 min
	GP-CT 36/35 Li Brushless	Q	30 min	35 min	45 min	60 min	70 min	95 min	120 min
	GE-CT 36/30 Li E	0	30 min	38 min	45 min	60 min	75 min	90 min	120 min
	GE-CT 18/33 Li E	X	20 min	25 min	30 min	40 min	50 min	60 min	80 min
	GE-CT 18/30 Li	X	30 min	38 min	45 min	60 min	75 min	90 min	120 min
Cordless Lawn Trimmers	GE-CT 18/28 Li TC	X	45 min	55 min	70 min	85 min	95 min	115 min	120 min
	GE-CT 18/28 Li	X	45 min	55 min	70 min	85 min	95 min	115 min	120 min
	GE-CT 18 Li	X	55 min	65 min	80 min	125 min	160 min	180 min	250 min
	GC-CT 18/24 Li	X	55 min	65 min	80 min	125 min	160 min	180 min	250 min
	GC-CT 18/24 Li P	X	55 min	65 min	80 min	125 min	160 min	180 min	250 min
Cordless Lawn Edge Trimmer	GE-LE 18/190 Li	X	25 min	33 min	45 min	55 min	65 min	75 min	110 min
Cordless Grout Cleaner	GC-CC 18 Li	X	45 min	50 min	60 min	90 min	120 min	135 min	180 min
Cordless	PICOBELLA 18/90	X	150-210 min	190-260 min	225-315 min	300-420 min	390-550 min	450-630 min	600-840 min
Surface Brushes	PICOBELLA 18/215	X	10-30 min	12-34 min	17-46 min	20-55 min	25-70 min	29-90 min	40-110 min
	GP-CH 18/61 Li Brushless	ECO BOOST	39 min 27 min	49 min 33 min	59 min 40 min	78 min 53 min	102 min 69 min	118 min 80 min	156 min 106 min
	GE-CH 36/65 Li	X	75 min	93 min	120 min	150 min	180 min	225 min	300 min
	GE-CH 36/61 Li	X	72 min	80 min	105 min	144 min	168 min	210 min	288 min
	GE-CH 18/60 Li	X	45 min	53 min	70 min	90 min	110 min	135 min	180 min
Cordless Hedge Trimmers	ARCURRA 18/55	X	45 min	53 min	70 min	90 min	110 min	135 min	180 min
	GC-CH 1855/1 Li	X	80 min	100 min	120 min	160 min	210 min	240 min	320 min
	GC-CH 18/50 Li	X	53 min	67 min	80 min	106 min	139 min	160 min	212 min
	GC-CH 1846 Li	X	80 min	100 min	120 min	160 min	210 min	240 min	320 min
	GC-CH 18/40 Li	X	53 min	67 min	80 min	106 min	139 min	160 min	212 min





THE BATTERY GUIDE - IT'S WHAT YOU NEED THAT MATTERS.

					and a	and a			
			18 V 2.0 Ah	18 V 2.5 Ah	18 V 3.0 Ah	18 V 4.0 Ah	18 V 5.2 Ah	18 V 6.0 Ah	18 V 8.0 Ah
Cordless Olive and Fruit Harvester	GE-FS 18/53 Li	X	25 min	32 min	38 min	50 min	65 min	76 min	100 min
		<u>A</u>	34 min	41 min	54 min	68 min	86 min	108 min	136 min
	GE-LM 36/4in1	0	27 min	33 min	44 min	54 min	66 min	88 min	108 min
Cordless Multi-	GE-LIVI 307-4III I	A. H.	28 min	33 min	40 min	56 min	66 min	80 min	112 min
functional Tools			80 pcs	100 pcs	120 pcs	160 pcs	200 pcs	240 pcs	320 pcs
	GE-HC 18 Li T		40 pcs	48 pcs	60 pcs	75 pcs	100 pcs	120 pcs	150 pcs
	di-lic lo il 1	X	30 min	35 min	40 min	60 min	75 min	80 min	120 min
Cordless Pole-	GE-LC 18 Li T		40 pcs	48 pcs	60 pcs	75 pcs	100 pcs	120 pcs	150 pcs
Mounted Pruners	GC-LC 18/20 Li T		50 pcs	65 pcs	75 pcs	100 pcs	130 pcs	135 pcs	200 pcs
Cordless Telescopic	GE-HH 18/45 Li T	X	30 min	35 min	40 min	60 min	75 min	80 min	120 min
Hedge Trimmers	GC-HH 18/45 Li T	X	28 min	33 min	40 min	56 min	66 min	80 min	112 min
	FORTEXXA 18/20 TH		80 pcs	100 pcs	120 pcs	160 pcs	208 pcs	240 pcs	320 pcs
Candlana Chaireanna	GP-LC 36/35 Li Brushless		160 pcs	200 pcs	240 pcs	320 pcs	420 pcs	480 pcs	640 pcs
Cordless Chainsaws	FORTEXXA 18/30	Eco High	78 pcs 70 pcs	98 pcs 88 pcs	117 pcs 105 pcs	156 pcs 140 pcs	203 pcs 182 pcs	234 pcs 210 pcs	280 pcs 312 pcs
	GE-LC 18/25 Li		70 pcs	85 pcs	100 pcs	130 pcs	180 pcs	200 pcs	260 pcs
Cordless Pruning Chainsaw	GE-PS 18/15 Li Brushless	50	127 pcs	158 pcs	190 pcs	254 pcs	329 pcs	380 pcs	506 pcs
Cordless Chain Sharpener	GE-CS 18 Li	X	240 min	300 min	390 min	480 min	660 min	780 min	960 min
	GP-LB 36/210 Li E Brushless	X	10-55 min	11-63 min	16-92 min	20-116 min	26-138 min	30-165 min	40-232 min
Cordless	GP-LB 18/200 Li GK Brushless	X	5-13 min	8-15 min	10-21 min	15-27 min	18-33 min	20-37 min	30-54 min
Leaf Blowers	GP-LB 18/200 Li E Brushless	X	5-13 min	8-15 min	10-21 min	15-27 min	18-33 min	20-37 min	30-54 min
	GC-CL 18 Li E	X	14-240 min	16-300 min	20-390 min	26-480 min	40-660 min	42-720 min	52-960 min
Cordless Universal Blower	GE-UB 18/250 Li E	X	10-65 min	12-80 min	14-96 min	20-130 min	24-166 min	28-192 min	40-260 min
	VENTURRO 36/240	Suction Blowing	9-23 min 9-25 min	10-27 min 10-28 min	14-35 min 14-37 min	17-46 min 18-49 min	21-56 min 21-58 min	27-70 min 28-74 min	34-92 min 36-98 min
Cordless	GE-CL 36 Li E Brushless	Suction Blowing	10-30 min 13-35 min	13-35 min 16-40 min	17-45 min 21-60 min	22-65 min 27-75 min	27-90 min 32-105 min	30-100 min 39-120 min	44-130 min 54-150 min
Leaf Vacuums	GE-CL 36/230 Li E	Suction Blowing	12-28 min 13-29 min	14-34 min 16-35 min	20-45 min 24-50 min	24-55 min 27-58 min	30-75 min 37-79 min	35-85 min 43-91 min	48-110 min 54-116 min
	VENTURRO 18/210	Suction Blowing	0-14 min 4-15 min	5-18 min 5-19 min	7-20 min 7-22 min	9-30 min 9-32 min	11-42 min 13-40 min	15-45 min 14-48 min	18-60 min 18-64 min
Cordless Knife Shredder	REDAXXO 36/25	X	20 min	25 min	30 min	40 min	52 min	60 min	80 min





			18 V 2.0 Ah	18 V 2.5 Ah	18 V 3.0 Ah	18 V 4.0 Ah	18 V 5.2 Ah	18 V 6.0 Ah	18 V 8.0 Ah
	GE-CG 18/100 Li T	X	240 min	300 min	360 min	480 min	650 min	720 min	960 min
Cordless Grass and	GE-CG 18/100 Li	X	240 min	300 min	360 min	480 min	650 min	720 min	960 min
Shrub Shears	GC-CG 18 Li	X	240 min	300 min	360 min	480 min	650 min	720 min	960 min
	GC-CG 18/1 Li	X	240 min	300 min	360 min	480 min	650 min	720 min	960 min
Cordless Pruning Saw	GE-GS 18/150 Li	*	90 pcs	115 pcs	140 pcs	180 pcs	240 pcs	280 pcs	360 pcs
Cordless Pruning Shears	GE-LS 18 Li	Y	1426 pcs	1783 pcs	2139 pcs	2852 pcs	3708 pcs	4278 pcs	5704 pcs
	GE-WS 18/150 Li	X	2.5 h	3.5 h	4 h	5 h	7 h	8.5 h	10 h
Cordless	GE-WS 18/75 Li	X	6 h	7.5 h	10 h	12 h	16 h	20 h	24 h
Pressure Sprayers	GE-WS 18/35 Li	X	6 h	7.5 h	10 h	12 h	16 h	20 h	24 h
	GE-WS 18/10 Li	X	16 h	20 h	24 h	32 h	42 h	48 h	64 h
Cordless Fans	GE-CF 18/2200 Li	min. speed max. speed	7.0 h 2.6 h	8.8 h 3.3 h	10.6 h 4.0 h	14.0 h 5.6 h	18.3 h 7.0 h	21.2 h 8.0 h	28.0 h 11.2 h
cordicas ruis	GC-CF 18/110 Li	min. speed max. speed	26.0 h 5.3 h	32.0 h 6.6 h	38.5 h 8.0 h	51.0 h 11.0 h	67.0 h 14.0 h	77.0 h 16.0 h	102.0 h 21.2 h
Cordless Hot Air Generator with Rechargeable Battery	GE-HG 18/370 Niro Li	X	140 min	160 min	180 min	280 min	330 min	380 min	560 min
Cordless Hose Reels (Water)	GE-HR 18/30 (WH) Li	o no water water	33 22	42 28	50 34	66 44	86 57	100 68	132 88
Cordless Automatic Garden Pump	AQUINNA 36/38 F LED AUTOMATIC	BOOST	16 min 32 min	20 min 40 min	24 min 48 min	32 min 64 min	42 min 84 min	48 min 96 min	64 min 128 min
	AQUINNA 36/38 F LED	BOOST	16 min 32 min	20 min 40 min	24 min 48 min	32 min 64 min	42 min 84 min	48 min 96 min	64 min 128 min
	AQUINNA 36/34	BOOST	16 min 32 min	20 min 40 min	24 min 48 min	32 min 64 min	42 min 84 min	48 min 96 min	64 min 128 min
Cordless Garden Pumps	AQUINNA 36/30	BOOST	15 min 35 min	23 min 47 min	30 min 55 min	35 min 70 min	45 min 85 min	50 min 100 min	70 min 140 min
	AQUINNA 18/30 F LED	BOOST	15 min 19 min	17 min 23 min	20 min 28 min	30 min 38 min	36 min 48 min	40 min 56 min	60 min 76 min
	AQUINNA 18/28	BOOST	14 min 18 min	17 min 22 min	20 min 27 min	28 min 36 min	36 min 47 min	40 min 54 min	56 min 72 min
	GE-PP 18 RB Li	X	15 min	20 min	25 min	30 min	35 min	45 min	60 min
Cordless Clear Water Pumps	GE-SP 18 LL Li	X	30 min	35 min	40 min	60 min	70 min	80 min	120 min
	GE-SP 18 Li	X	30 min	35 min	40 min	60 min	70 min	80 min	120 min
Cordless	GE-DP 18/25 Li	BOOST	15 min 21 min	19 min 26 min	23 min 32 min	30 min 42 min	40 min 55 min	46 min 64 min	60 min 84 min
Dirty Water Pumps	GE-DP 18/25 LL Li	BOOST	15 min 21 min	19 min 26 min	23 min 32 min	30 min 42 min	40 min 55 min	46 min 64 min	60 min 84 min



70 pcs

BASIC PERFORMANCE – Upgrade recommended

Figures shown in lighter fields (for example see above) indicate that we recommend using a battery with greater power/capacity for full power and the appropriate operating time of the machine.

Key to Symbols:



Max. number of starts per battery charge



Max. workable area per battery charge



Max. workable area per battery charge with 2 or 4 batteries (either 2 or 4 batteries can be inserted in the GE-CM 36/47)



Max. operating time per battery charge in idle mode



Max. number of drill holes (depth 40 cm, mixed floor) per battery charge



Max. operating time per battery charge in idle mode (with blade)



Max. operating time per battery charge in idle mode (with lines pool)



Max. operating time per battery charge in idle mode (with hedge trimmer)



Max. number of cuts through 70 x 70 mm square timber per battery charge



Max. number of cuts through 50 x 50 mm roundwood per battery charge



Max. number of cuts per battery charge through roundwood ø 60 mm



Max. number of cuts per battery charge through dry beech branches ø 15 mm



Max. number of roll-on and roll-off cycles per battery charge with empty respectively water-filled hose

Suction / Blowing: Operating time if the suction or blowing function is used

BOOST / ECO: Operating time in Boost or Eco Mode

All stated values are maximum values. They were determined under standardised test conditions and may differ from the values achievable in everyday operation.

BATTERY CHARGING TIME TABLE

	-								
	1.5 Ah	2.0 Ah	2.5 Ah	3.0 Ah	4.0 Ah	5.2 Ah	6.0 Ah	8.0 Ah	Shorter
Power X-Charger 3 A									charging time
Power X-Twincharger 3 A (parallel charging of 2 batteries)	30 min	40 min	50 min	60 min	75 min	100 min	120 min	160 min	
Power X-Car Charger 3 A									25.0
Power X-Fastcharger 4 A									-25%
2x2 Power X-Quattrocharger 4 A (parallel charging of 2 batteries)	24 min	30 min	37 min	45 min	60 min	80 min	90 min	120 min ◀	-50%
Power X-Boostcharger 6 A *	24 min	30 min	27 min	32 min	40 min	50 min	60 min	80 min ◄	
Power X-Boostcharger 8 A **	24 min	30 min	27 min	32 min	40 min	40 min	45 min	60 min ◄	-60%

^{*} Only 2.5 Ah - 8.0 Ah batteries can be charged with 6 A. Batteries of lower capacity are charged with a lower current.

^{**} Only 5.2 Ah - 8.0 Ah batteries can be charged with 8 A. Batteries of lower capacity are charged with a lower current.





THE POWER X-CHANGE PARTNERS.

STRONG COLLABORATIONS WITH STRONG PRODUCTS.

"Cordless freedom for everyone." This is the vision of the Einhell brand. It is widely known already that the cordless screwdrivers, circular saws, lawn mowers and all other members of the Power X-Change team can be operated using one and the same battery. To give our customers access to many more Power X-Change applications beyond the workshop and garden we have opened our cordless platform to cooperation partners from other areas. Diverse platform partners are already using our Power X-Change batteries in their own products – and the number is constantly rising!

MISSION GAMING FUN WITH CORDLESS POWER

Ride-On Audi R8 Spyder from Jamara

- Dimensions (l x w x h): 106 × 62 × 34 cm
- Top speed: approx. 5 km/h
- Max. weight: 25 kg

Article only available without batteries / chargers
Art. No. 60.000.13

Other colors are available at www.lamara-shop.com

- Two-wheel drive with two powerful drive motors
- Bluetooth and USB connection for playing music
- Rear suspension
- Sports steering wheel and LED headlight



CAMPING WITH E.POWER TECHNOLOGY

Knaus/Weinsberg - Caravan Charger

Users of select caravan models from Knaus and Weinsberg can operate their refrigerator, water pump and light with our Power X-Change batteries for up to 10 hours. In other words, the customer can supply his caravan independently with energy for a whole night. And of course he can remove the battery at any time for use in any one of the other 250+ cordless devices such as a cordless vacuum cleaner or a cordless compressor. What could be more perfect than our Power X-Change battery for your next camping trip!?

UNLIMITED SUCTION THANKS TO CORDLESS BATTERY CHANGE-OVER SYSTEM

SEPURO Stick Vacuum Cleaner from Severin

Severin trusts in the Power X-Change cordless platform for its SEPURO range of innovative handheld and stick vacuum cleaners. With the 3.0 Ah battery included on delivery, the SEPURO PRO achieves either a running time of up to 60 minutes or uninterrupted suction thanks to its battery changeover system! Plus – the vac guarantees uncompromising cleanliness. Whether you prefer the model with a dust bag or without, this cordless vac sets new standards in terms of hygiene and is also allergy-friendly.

POND CARE WITH POWER X-CHANGE

Pond sludge vacuum cleaner type F636-PXC from Heissner

Heissner, our platform partner and specialist for ponds, pools and garden lighting, has created the perfect cordless garden helper in the form of its F636-PXC pond sludge vacuum cleaner. The wet and dry vac with self-emptying function is perfect for cleaning small ponds and for emptying pools, paddling pools and much more besides. All of this thanks to the cordless freedom of Power X-Change.



The FOLDY-E folding bike from Vecocraft

Vecocraft, another platform partner, relies on our Power X-Change batteries for its folding E-bike. A range of up to 35 km is possible with two 18 V Power X-Change batteries. The compact 20 inch aluminium folding E-bike is notable for its low weight and folded dimensions of just $860 \times 500 \times 640$ mm. This means it can easily be taken with you in a car or on public transport.

To learn more, go to www.knaus.com



To learn more, go to www.heissner.de



To learn more, go to www.vecocraft-shop.de





ROBOT LAWN MOWER





	GC-RM 500 Brushless
Battery voltage / capacity	28 V / 2.0 Ah
For lawn areas of up to approx.*	500 m ²
Cutting width	18 cm
Cutting height adjustment	infinitely / 20-60 mm / central
Suitable for slopes up to	35%
Impact, lift and tilt sensors	•
Brushless motor	•
Integrated carry handle	•
Number of batteries / number of charging units	1/1
Supplied with perimeter wire	130 m
Supplied with fastening hooks	190 pcs
Supplied with accessories	3 connecting clamps, 3 blades
Article number	34.139.30

^{*} The stated area coverage is based on the assumption of ideal conditions



ROBOT L	AWN MOWERS WI	TH PERIMET	ER WIRE - ACCESSO	RIES	
		Article number	EAN	Items supplied	Suitable for
	Robot Lawn Mower Garage	34.140.24	4 006825 654417	1 pc (folding, l x b x h: 77.0 x 59.0 x 39.5 cm)	
0	Perimeter Wire	34.140.21	4 006825 648782	1 pc (50 m)	
	Spare Blades	34.140.20	4 006825 648775	12 pcs	
	Fastening Hooks	34.140.23	4 006825 648805	100 pcs	all Einhell
	Connection Clamps	34.140.22	4 006825 648799	4 pcs	robot lawn mowers
O	Repair Kit	34.140.26	4 006825 657968	5 m perimeter wire, 15 fastening hooks, 8 connecting clamps	
NA TO	Cleaning Set	34.140.25	4 006825 657951	Gloves, brushes, scouring pad, microfibre cloth, spatula, screwdriver	



ELECTRIC LAWN MOWERS







Mains	connection / rated input
Cutting	width
Cutting	height adjustment
Grass b	ox capacity
Wheel	diameter front / rear
Housin	g material
For law	n areas of up to approx.*
Produc	t weight
Mulchi	ng function
Highwh	neels
Integra	ited carry handle
Cable-r	elief clip
Height-	-adjustable handlebar
Folding	, handlebar
Quick c	lamping function
Grass b	ox with level indicator
Wide w	wheels exert less stress on the lawn
Article	number

	GC-EIVI 1800/43
	NEW
	230 - 240 V ~ 50 Hz / 1800 W
	43 cm
	6 levels / 20 - 65 mm / central
	50 l
	150 mm / 220 mm
	Plastic
	800 m ²
	12.1 kg
	-
	•
	•
	•
	•
	•
	•
	•
	•
_	34.000.90
_	

GC-EM 1600/37
NEW NEW
230 - 240 V ~ 50 Hz / 1600 W
37 cm
5 levels / 20 - 60 mm / central
38
150 mm / 220 mm
Plastic
700 m²
10.7 kg
-
•
•
•
•
•
•
•
•
34.000.80





ELECTRIC LAWN MOWERS





	GC-EM 1000/32
	NEW NEW
Mains connection / rated input	220 - 240 V ~ 50 Hz / 1000 W
Cutting width	32 cm
Cutting height adjustment	3 Stufen / 30 - 70 mm / axial
Grass box capacity	30 I
Wheel diameter front / rear	140 mm / 140 mm
Housing material	Plastic
For lawn areas of up to approx.*	300 m ²
Product weight	7.9 kg
Mulching function	-
Highwheels	-
Integrated carry handle	•
Cable-relief clip	•
Height-adjustable handlebar	-
Folding handlebar	-
Quick clamping function	-
Grass box with level indicator	-
Wide wheels exert less stress on the lawn	•
Article number	34.000.70





Special flow-optimized deck with perfect mowing and catching characteristic

PETROL LAWN MOWERS





	GC-PM 56/2 S HW
Engine / displacement	4-stroke engine / 173 cm³
Power / working speed	2.8 kW / 2850 min ⁻¹
Cutting width	56 cm
Cutting height adjustment	6 levels / 25 - 70 mm / central
Grass box capacity	80 I
Wheel diameter front / rear	200 mm / 280 mm
Housing material	Powder-coated sheet steel
For lawn areas of up to approx.*	2200 m²
Product weight	38.3 kg
5-in-1 function	•
Highwheels	•
Self-propelling	•
Lawn comb and built-in lifting handle	•
Cleaning and storage position	•
Vortex Technology deck	•
Height-adjustable handlebar	•
Folding handlebar	•
Grass box with level indicator	•
Cleaning tool	•
Article number	34.048.60



FILLING LEVEL INDICATOR

CENTRAL CUTTING HEIGHT ADJUSTMENT

For easy and individual selection of the cutting height

SIDE DISCHARGE

Perfectly suited for use in tall grass

MULCHING FUNCTION

DEFLECTOR REAR DISCHARGE

Cuttings ejected to the rear without a catch basket for maximum grass heights

CLEANING POSITION

Adjustment option for comfortable cleaning



PETROL LAWN MOWER (POWER X-CHANGE **ELECTRIC START)**







Engine / displacement	
Power / working speed	
PXC battery voltage / capacity	
Charging time	
Cutting width	
Cutting height adjustment	
Grass box capacity	
Wheel diameter front / rear	
Housing material	
For lawn areas of up to approx.*	
Product weight	
Highwheels	
Self-propelling	
Electric start function with PXC battery (18 V)	
Mulching function	
Height-adjustable long handle with soft grip	
Grass box with level indicator	
Lawn comb	
Number of batteries / number of chargers	
Article number	

GC-PM 51/3 S HW-E Li	GC-PM 46 SM HW-E Li
4-stroke engine / 170 cm³	4-stroke engine / 146 cm³
2.7 kW / 2900 min ⁻¹	2.0 kW / 2900 min ⁻¹
1x 18 V / 2.0 Ah	1x 18 V / 2.0 Ah
2.5 h	2.5 h
51 cm	46 cm
6 levels / 30 - 80 mm / central	9 levels / 25 - 80 mm / central
70 l	65 I
204 mm / 280 mm	204 mm / 280 mm
Powder-coated sheet steel	Powder-coated sheet steel
1800 m²	1400 m²
34.8 kg	32.1 kg
•	•
•	•
•	•
•	•
•	•
•	•
-	•
1/1	1/1
34.048.70	34.075.60

4-stroke engine / 146 cm ³
2.0 kW / 2900 min ⁻¹
1x 18 V / 2.0 Ah
2.5 h
46 cm
9 levels / 25 - 80 mm / central
65 I
204 mm / 280 mm
Powder-coated sheet steel
1400 m ²
32.1 kg
•
•
•
•
•
•
•
1/1
34.075.60





EINHELL VORTEX TECHNOLOGY

The metal deck is specially designed for an optimum airflow. Thanks to the special shape, the rotating blade generates strong suction which straightens up the grass before it is cut. Only then it is cut and then shredded with great force in the optimized airflow and ejected afterwards.



LUSHER GREEN THANKS TO MULCHING

Many Einhell lawn mowers can be converted to a mulch mower by fitting a mulching adapter.

The grass is shredded several times and remains on the turf, where it quickly turns to compost. This fertilizes the lawn, reducing evaporation. That protects the lawn from drying out and provides ideal living conditions for microbes, which provide for melioration of the soil.

Care should be taken to cut the length of the stems by just a third at the most. The cuttings will be shredded more efficiently and drop right through to the ground as a result, so they are less of an intrusion when using the lawn. It also contributes to the formation of side shoots in the lawn. The lawn becomes thicker and more lushly green.





PETROL LAWN MOWERS





	GC-PM 46 S HW-E
Engine / displacement	4-stroke engine / 146 cm³
Power / working speed	2.0 kW / 2900 min ⁻¹
Cutting width	46 cm
Cutting height adjustment	9 levels / 25 - 80 mm / central
Grass box capacity	65 l
Wheel diameter front / rear	204 mm / 280 mm
Housing material	Powder-coated sheet steel
For lawn areas of up to approx.*	1400 m²
Product weight	33.5 kg
Side ejector	-
Mulching function	-
Highwheels	•
Self-propelling	•
Electric start function	•
Lawn comb	•
Height-adjustable handlebar	•
Folding handlebar	•
Grass box with level indicator	•
Article number	34.075.70



PETROL LAWN MOWERS





	GC-PM 51/3 S HW
Engine / displacement	4-stroke engine / 170 cm³
Power / working speed	2.7 kW / 2900 min ⁻¹
Cutting width	51 cm
Cutting height adjustment	6 levels / 30 - 80 mm / central
Grass box capacity	70
Wheel diameter front / rear	204 mm / 280 mm
Housing material	Powder-coated sheet steel
For lawn areas of up to approx.*	1800 m ²
Product weight	31.4 kg
Side ejector	•
Mulching function	•
Highwheels	•
Self-propelling	•
Electric start function	-
Height-adjustable handlebar	•
Folding handlebar	•
Grass box with level indicator	•
Article number	34.043.33





PETROL LAWN MOWERS



	GC-PM 46/5 S	GC-PM 46/3
Engine / displacement	4-stroke engine / 132 cm³	4-stroke engine / 132 cm³
Power / working speed	2.0 kW / 2900 min ⁻¹	2.0 kW / 2900 min ⁻¹
Cutting width	46 cm	46 cm
Cutting height adjustment	9 levels / 25 - 80 mm / central	9 levels / 25 - 80 mm / central
Grass box capacity	65 l	65 l
Wheel diameter front / rear	178 mm / 204 mm	178 mm / 204 mm
Housing material	Powder-coated sheet steel	Powder-coated sheet steel
For lawn areas of up to approx.*	1400 m²	1200 m²
Product weight	26.0 kg	23.0 kg
Mulching function	-	-
Self-propelling	•	-
Height-adjustable handlebar	•	•
Folding handlebar	•	•
Grass box with level indicator	•	•
Article number	34.075.50	34.075.40
·	0.0000	





PETROL LAWN MOWERS





	GC-PM 40/2 S
	GC 1 III 40/23
Engine / displacement	4-stroke engine / 132 cm³
Power / working speed	2.0 kW / 2900 min ⁻¹
Cutting width	40 cm
Cutting height adjustment	7 levels / 25 - 75 mm / central
Grass box capacity	45 l
Wheel diameter front / rear	178 mm / 203 mm
Housing material	Plastic
For lawn areas of up to approx.*	1000 m ²
Product weight	19.9 kg
Mulching function	-
Self-propelling	•
Height-adjustable handlebar	-
Folding handlebar	•
Grass box with level indicator	•
Article number	34.048.23



GC 1 III 40/2
4-stroke engine / 132 cm³
2.0 kW / 2900 min ⁻¹
40 cm
3 levels / 25 - 60 mm / single
45
152 mm / 152 mm
Plastic
800 m²
17.3 kg
-
-
-
•
•
34.048.33





HAND LAWN MOWERS

LONG HANDLE -

Ergonomically shaped and equipped with a soft grip for perfect handling

HEIGHT ADJUSTABLE • LONG HANDLE

The height-adjustable long handle can be adjusted to users of all sizes for ergonomic and user-friendly mowing

BALL BEARING — MOWING SPINDLE

with 5 high-quality precisionground cutting blades for a perfect cut

Hand Lawn Mower
GE-HM 38 S-F

QUIET AND EFFORTLESS =

Thanks to the contactless cutting technology there is reduced friction loss which allows for easier and quieter working



The removable grass catch box has a capacity of 26 l

CUTTING HEIGHT ADJUSTMENT

The 4-stage cutting height adjustment ensures a precise cutting result

HAND LAWN MOWERS





	GE-HM 38 S-F
Cutting width	38 cm
Cutting height adjustment	4 levels / 13 - 38 mm
Grass box capacity	26 I
Number of mowing blades	5
Mowing spindle diameter	125 mm
Wheel diameter	220 mm
For lawn areas of up to approx.*	250 m²
Product weight	8.4 kg
Wide wheels exert less stress on the lawn	•
Parking position	•
Height-adjustable handlebar	•
Contactless	•
Catch bag	•
Article number	34.141.61
·	11 B11 B18 B B B B11 B1 B B B B B1 B1 B B1 B B1 B B1 B1





HAND LAWN MOWERS





	GE-HM 38 S
Cutting width	38 cm
Cutting height adjustment	4 levels / 13 - 38 mm
Grass box capacity	-
Number of mowing blades	5
Mowing spindle diameter	125 mm
Wheel diameter	220 mm
For lawn areas of up to approx.*	250 m²
Product weight	7.8 kg
Wide wheels exert less stress on the lawn	•
Parking position	•
Height-adjustable handlebar	•
Contactless	•
Catch bag	-
Article number	34.141.65



HAND LAWN MOWERS







	GC-HM 400	GC-HM 300
Cutting width	40 cm	30 cm
Cutting height adjustment	4 levels / 13 - 37 mm	4 levels / 13 - 37 mm
Grass box capacity	27	16
Number of mowing blades	5	5
Mowing spindle diameter	125 mm	125 mm
Wheel diameter	215 mm	215 mm
For lawn areas of up to approx.*	250 m²	150 m²
Product weight	7.5 kg	6.5 kg
Wide wheels exert less stress on the lawn	•	•
Parking position	•	•
Height-adjustable handlebar	-	-
Contactless	-	-
Article number	34.141.29	34.141.14







ELECTRIC SCARIFIERS/AERATORS







GE-SA 1640	GE-SA 1435/1
230 V ~ 50 Hz / 1600 W	230 V ~ 50 Hz / 1400 W
400 mm	350 mm
4 levels (central) + transport position	3 levels (central) + parking position
20 pcs	16 pcs
30 pcs	24 pcs
220 mm / 175 mm	160 mm / 160 mm
Plastic	Easy maintenance plastic housing
800 m²	550 m²
13.7 kg	10.2 kg
•	•
•	•
•	•
•	•
•	•
-	•
•	•
•	•
34.205.90	34.206.90
	230 V ~ 50 Hz / 1600 W 400 mm 4 levels (central) + transport position 20 pcs 30 pcs 220 mm / 175 mm Plastic 800 m² 13.7 kg • • • • •







ELECTRIC SCARIFIERS/AERATORS







Mains connection / rated input	
Working width	
Working depth adjustment	
Number of blades (ball bearing)	
Number of aerating claws (ball bearing)	
Wheel diameter front / rear	
Housing material	
For lawn areas of up to approx.*	
Product weight	
Integrated carry handle	
Height-adjustable handlebar	
Folding handlebar	
Quick fasteners	
Wide wheels exert less stress on the lawn	
Catch bag	
Scarifier roller	
Aerator roller	
Article number	

GC-SA 1231/1	ı
	Ī
230 V ~ 50 Hz / 1200 W	
310 mm	
3 levels (central) + parking position	
8 double-knives	
45 St.	
180 mm / 100 mm	
Plastic	
300 m ²	
8.5 kg	
•	
•	
•	
-	
•	
•	
•	
•	
34.206.40	

GC-ES 1231/1
230 V ~ 50 Hz / 1200 W
310 mm
3 levels (central) + parking position
8 double-knives
-
180 mm / 100 mm
Plastic
300 m²
8.0 kg
•
•
•
-
•
-
•
-
34.206.30





PETROL SCARIFIER



	GC-SC 4240 P
Engine / displacement	4-stroke engine / 212 cm³
Power rating	4.2 kW
Working width	400 mm
Working depth adjustment	8 levels (central) + transport position
Number of blades (ball bearing)	18 pcs
Wheel diameter front / rear	180 mm / 180 mm
Housing material	Metal
For lawn areas of up to approx.*	1200 m ²
Product weight	31.4 kg
Folding handlebar	•
Wide wheels exert less stress on the lawn	•
Catch bag	•
Scarifier roller	•
Article number	34.200.19





GARDEN ROLLER



	GC-GR 57
Working width	57 cm
Roller diameter	32 cm
Filling quantity	46 l
Housing material	Coated metal
Product weight	10.5 kg
Filling with sand	•
Filling with water	•
Article number	34.153.02



ELECTRIC GROUT CLEANER







	GC-EG 1410
Mains connection / rated input	230 - 240 V ~ 50 Hz / 140 W
Diameter of brush	100 mm
Housing material	Plastic
Product weight	1.5 kg
Guide wheel	•
Cable-relief clip	•
Steel brush (15 mm wide)	•
Steel brush (10 mm wide)	- (available as an accessory)
Nylon brush (10 mm wide)	•
Nylon brush (6 mm wide)	- (available as an accessory)
Article number	34.240.02



MULTI-PURPOSE SPREADER



	GC-SR 12
Spread width	45 cm
<u> </u>	10 4.1.
Capacity of grit box	12
Wheel diameter	200 mm
Product weight	2.5 kg
Double push-bar	•
Spreading volume adjuster	•
Corrosion-resistant roller	•
Spring lock – device dismountable without tools	•
Article number	34.152.38





ELECTRIC LAWN TRIMMERS





	GC-ET 4530 Set
Mains connection / rated input	230 V ~ 50 Hz / 450 W
Cutting width (thread)	300 mm
Thread diameter / length	1.4 mm / 1000 cm
Single / twin line cutting	Twin line cutting
Housing material	Plastic
Product weight	2.6 kg
Additional handle	•
Telescopic long handle	•
Cable-relief clip	•
Motor head rotateable	180°
Motor head can be tilted	4 settings
Flower guard	•
Automatic jog line feed	-
Fully automatic line feed	•
Edge roller	-
Thread spool	• (3 pcs)
Article number	34.020.22



ELECTRIC LAWN TRIMMERS







	GC-ET 3023	GC-ET 2522
Mains connection / rated input	230 V ~ 50 Hz / 300 W	230 - 240 V ~ 50 Hz / 250 W
Cutting width (thread)	230 mm	220 mm
Thread diameter / length	1.5 mm / 600 cm	1.2 mm / 600 cm
Single / twin line cutting	Single line cutting	Twin line cutting
Housing material	Plastic	Plastic
Product weight	1.5 kg	1.1 kg
Additional handle	•	•
Telescopic long handle	-	-
Cable-relief clip	•	•
Motor head rotateable	-	-
Motor head can be tilted	-	-
Flower guard	-	-
Automatic jog line feed	•	•
Fully automatic line feed	-	-
Edge roller	-	-
Thread spool	•	•
Article number	34.020.50	34.020.40







PETROL LAWN TRIMMER





•	
	GC-PT 2538/1 I AS
Engine / displacement	2-stroke engine / 25.4 cm ³
Power rating	0.6 kW
Cutting width (thread)	380 mm
Thread diameter / length	2 mm / 400 cm
Single / twin line cutting	Twin line cutting
Housing material	Plastic
Product weight	5.5 kg
Shaped long handle made of aluminium	•
Split shaft	•
Quick Start	•
Autochoke	•
Centrifugal clutch for cutting tool	•
Automatic jog line feed	•
Article number	34.019.38
	3



PETROL MULTI-FUNCTIONAL TOOL







	GC-MM 52 I AS
Engine / displacement	2-stroke engine / 51.7 cm ³
Power rating	1.5 kW
Cutting width (double thread)	420 mm
Thread diameter / length	2.4 mm / 400 cm
Cutting width (blade)	255 mm
Cutting length chainsaw	255 mm
Chain cutting speed	21.3 m/s
Blade length of hedge trimmer	395 mm
Spacing between teeth (hedge trimmer)	31 mm
Max. working height of elevated tools	3.5 m (pruner) / 3.5 m (hedge trimmer)
Extendable handle	•
Long handle made of aluminium tube	•
Split shaft	•
Autochoke	•
Digital ignition – stable engine run	•
Automatic jog line feed	•
Cutting unit (Hedge Trimmer) tiltable	•
OREGON quality bar and chain	•
Automatic chain lubrication	•
Adjustable handle	•
Protective cover	•
Carrying belt with quick release	•
Article number	34.365.55




POWER TOOLS ACCESSORIES



	Petrol and Oil Suction Pump
Suction hose length	1.3 m
Collecting container	1.6 l
Article number	34.070.00





PETROL SCYTHES







	GC-BC 36-4 S
Engine / displacement	4-stroke engine / 37.7 cm³
Power rating	1.0 kW
Cutting width (double thread)	420 mm
Thread diameter / length	2.4 mm / 400 cm
Cutting width (blade)	255 mm
Housing material	Aluminium/plastics
Product weight	7.9 kg
Handle with all control elements	•
Long handle made of aluminium tube	•
Split shaft	•
Quick Start System	•
Autochoke	-
Digital ignition – stable engine run	•
Automatic jog line feed	•
Comfort harness	•
Blade + thread spool	•
Article number	34.365.60



HIGH COMFORT HARNESS



PETROL SCYTHES









	GC-BC 52 I AS	GH-BC 43 AS
Engine / displacement	2-stroke engine / 51.7 cm³	2-stroke engine / 42.7 cm³
Power rating	1.5 kW	1.25 kW
Cutting width (double thread)	420 mm	420 mm
Thread diameter / length	2.4 mm / 400 cm	2.4 mm / 400 cm
Cutting width (blade)	255 mm	255 mm
Housing material	Aluminium/plastics	Aluminium/plastics
Product weight	8.5 kg	8.9 kg
Handle with all control elements	•	•
Long handle made of aluminium tube	•	•
Split shaft	•	•
Quick Start System + Autochoke	•	•
Digital ignition – stable engine run	•	•
Automatic jog line feed	•	•
Comfort harness	•	•
Blade + thread spool	•	•
Article number	34.365.40	34.019.73
<u>- </u>		





PETROL SCYTHES









	GC-BC 30/1 I AS	GC-BC 25/1 I AS
Engine / displacement	2-stroke engine / 29.7 cm ³	2-stroke engine / 25.4 cm³
Power rating	1.0 kW	0.75 kW
Cutting width (double thread)	420 mm	420 mm
Thread diameter / length	2.0 mm / 400 cm	2.0 mm / 400 cm
Cutting width (blade)	230 mm	230 mm
Housing material	Aluminium/plastics	Aluminium/plastics
Product weight	7.6 kg	6.3 kg
Handle with all control elements	•	•
Long handle made of aluminium tube	•	•
Split shaft	•	•
Quick Start System + Autochoke	•	•
Digital ignition – stable engine run	•	•
Automatic jog line feed	•	•
Comfort harness	•	•
Blade + thread spool	•	•
Article number	34.365.25	34.019.57







PETROL TILLERS







	GC-MT 4280	GC-MT 2560 LD
Engine / displacement	4-stroke engine / 212 cm³	4-stroke engine / 150 cm ³
Power / working speed	4.1 kW / 3600 min ⁻¹	2.5 kW / 3400 min ⁻¹
Working width	890 mm	600 mm
Working depth	320 mm	230 mm
Number of blades	6	6
Cultivator blade diameter	360 mm	260 mm
Fuel tank capacity	3.61	1.2
Product weight	65.6 kg	35.0 kg
Side limiting discs	•	•
Swivelling guide wheel	•	•
Quick Start	•	•
Cultivator blade stopped by dead man's circuit	•	•
Ergonomic handlebar	•	•
Height adjustable steady grips	•	•
Height adjustable brake shoe	•	•
Reverse gear	•	-
Wheels (for the use of accessories)	•	-
Article number	34.315.10	34.302.81





PETROL TILLERS





	GC-MT 2236
Engine / displacement	4-stroke engine / 140 cm³
Power / working speed	2.2 kW / 3200 min ⁻¹
Working width	360 mm
Working depth	220 mm
Number of blades	4
Cultivator blade diameter	260 mm
Fuel tank capacity	2.01
Product weight	28.8 kg
Side limiting discs	-
Swivelling guide wheel	•
Quick Start	•
Cultivator blade stopped by dead man's circuit	•
Ergonomic handlebar	•
Height adjustable steady grips	•
Height adjustable brake shoe	•
Reverse gear	-
Wheels (for the use of accessories)	-
Article number	34.315.01



PETROL TILLERS ACCESSORIES





	Plow	Potato Plow
Suitable for	GC-MT 4280 (34.315.10)	GC-MT 4280 (34.315.10)
Article number	34.315.20	34.315.30





ELECTRIC TILLERS








	GC-RT 1545 M	GC-RT 7530
Mains connection / rated input	230 - 240 V ~ 50 Hz / 1500 W	230 V ~ 50 Hz / 750 W
Working width	450 mm	300 mm
Working depth	220 mm	200 mm
Number of blades	6	4
Cultivator blade diameter	200 mm	220 mm
Product weight	10.4 kg	7.4 kg
Cable-relief clip	•	•
Overload protection	•	-
Height-adjustable wheels for easy transportation	•	-
Ergonomic handlebar	•	•
Folding handlebar	•	•
Article number	34.310.60	34.310.50








ELECTRIC HEDGE TRIMMERS







ELECTRIC HEDGE TRIMMERS









	GE-EH 7067	GE-EH 6560
Mains connection / rated input	220 - 240 V ~ 50 Hz / 700 W	220 - 240 V ~ 50 Hz / 650 W
Bar length	710 mm	660 mm
Cutting length	670 mm	600 mm
Spacing between teeth	30 mm	30 mm
Cuts per minute	3000 min ⁻¹	3000 min ⁻¹
Product weight	3.7 kg	3.7 kg
Turnable rear handle	•	•
Cutting collector	•	•
Laser-cut and diamond-ground blades	•	•
Metal gear box	•	•
Soft grip	•	•
Aluminium cover over cutters	•	•
Protection shield	•	•
Cable-relief clip	•	•
Protective cover with wall mount	•	•
Article number	34.033.40	34.033.30





ELECTRIC HEDGE TRIMMERS







	GC-EH 6055/1
Mains connection / rated input	220 - 240 V ~ 50 Hz / 600 W
Bar length	610 mm
Cutting length	550 mm
Spacing between teeth	26 mm
Cuts per minute	2800 min ⁻¹
Product weight	3.5 kg
Turnable rear handle	-
Cutting collector	•
Laser-cut and diamond-ground blades	•
Metal gear box	•
Soft grip	•
Aluminium cover over cutters	•
Protection shield	•
Cable-relief clip	•
Protective cover with wall mount	•
Article number	34.033.20



ELECTRIC HEDGE TRIMMERS







	The state of the s	
	GC-EH 4550	GH-EH 4245
Mains connection / rated input	230 V ~ 50 Hz / 450 W	230 V ~ 50 Hz / 420 W
Bar length	560 mm	510 mm
Cutting length	500 mm	450 mm
Spacing between teeth	16 mm	16 mm
Cuts per minute	3200 min ⁻¹	3200 min ⁻¹
Product weight	2.5 kg	2.5 kg
Turnable rear handle	-	-
Cutting collector	-	-
Laser-cut and diamond-ground blades	•	•
Metal gear box	•	•
Soft grip	•	•
Aluminium cover over cutters	•	•
Protection shield	•	•
Cable-relief clip	•	•
Protective cover with wall mount	•	•
Article number	34.033.70	34.034.60





PETROL HEDGE TRIMMER





HEDGE TRIMMERS ACCESSORIES



Maintenance Spray
Hedge trimmers, grass and shrub shears
34.030.99



	GE-PH 2555 A
Power rating	0.85 kW
Engine displacement	24.5 cm ³
Bar length	610 mm
Cutting length	550 mm
Spacing between teeth	28 mm
Cuts per minute	2050 min ⁻¹
Product weight	5.4 kg
Swivel handle	•
Ergonomic handle	•
Anti-vibration system	•
Autochoke – Quick Start System	•
Laser-cut blades	•
Protection shield	•
Safety switch	•
Protective cover	•
Article number	34.038.35





CORDLESS GRASS AND SHRUB SHEARS





	GE-CG 12 Li
Li-lon Battery Pack	12 V / 1.5 Ah
Charging time	2 h
Operating time per battery charge	100 min
Cutting width with grass shear blade	100 mm
Cutting length with shrub cutting blade	190 mm
Spacing between teeth of shrub cutting blade	8 mm
Product weight	1.6 kg
Blade change without tools	•
Telescopic handle	•
Large wheels	•
Laser-cut blades	•
Metal gear box	•
Soft grip	•
Battery charger	•
Article number	34.104.01



CORDLESS GRASS AND SHRUB SHEARS







	GC-CG 3.6/70 Li	GC-CG 3.6/70 Li WT	
Li-Ion Battery Pack	3.6 V / 2.0 Ah	3.6 V / 2.0 Ah	
Charging time	3-5 h	3-5 h	
Operating time per battery charge	60 min	60 min	
Cutting width with grass shear blade	70 mm	70 mm	
Cutting length with shrub cutting blade	110 mm	110 mm	
Spacing between teeth of shrub cutting blade	8 mm	8 mm	
Product weight	1.0 kg	0.6 kg	
Blade change without tools	•	•	
Telescopic handle	•	-	
Large wheels	•	-	
Laser-cut blades	-	-	
Metal gear box	-	-	
Soft grip	•	•	
Article number	34.103.60	34.103.65	







ELECTRIC POLE-MOUNTED PRUNER



	GC-EC 7520 T
Mains connection	220 - 240 V ~ 50 Hz
Rated input	750 W
Bar length	200 mm
Cutting length	180 mm
Cutting speed	11 m/s
Max. working height	3.0 m
Product weight	3.3 kg
Extendable handle	•
Toolless chain tensioning	•
Automatic chain lubrication	•
Large oil filler opening	•
Protective cover	•
Carrying belt with quick release	•
Article number	45.012.40



ELECTRIC TELESCOPIC HEDGE TRIMMERS







	GC-HH 9046	GC-HH 5056
Mains connection	230 - 240 V ~ 50 Hz	230 - 240 V ~ 50 Hz
Rated input	900 W	500 W
Bar length	460 mm	560 mm
Cutting length	412 mm	470 mm
Spacing between teeth	20 mm	20 mm
Max. working height	3.0 m	3.0 m
Product weight	4.5 kg	4.0 kg
Extendable handle	-	•
Cutting head tiltable	•	•
Turnable rear handle	•	-
Laser-cut and diamond-ground blades	•	•
Metal gear box	•	•
Protective cover	•	•
Carrying belt with quick release	•	•
Article number	34.038.80	34.038.70







ELECTRIC MULTI-FUNCTIONAL TOOL






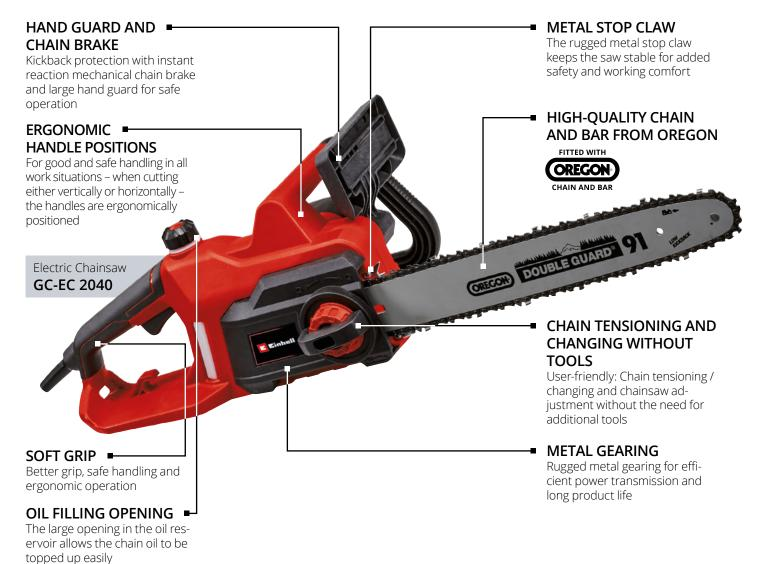


	GC-HC 90/2046 T	
Mains connection	230 - 240 V ~ 50 Hz	
Rated input	900 W	
Bar length (chainsaw)	200 mm	
Chain cutting speed	11 m/s	
Blade length of hedge trimmer	412 mm	
Spacing between teeth (hedge trimmer)	20 mm	
Max. working height	3.0 m (pruner) / 3.0 m (hedge trimmer)	
Product weight	6.9 kg (incl. all attachments)	
Extendable handle	-	
Cutting head tiltable	•	
Turnable rear handle	•	
OREGON quality bar and chain	•	
Automatic chain lubrication	•	
Laser-cut and diamond-ground blades	•	
Protective cover	•	
Carrying belt with quick release	•	
Article number	45.012.90	





CHAINSAWS







ELECTRIC CHAINSAWS







	GE-EC 2240
Mains connection	220 - 240 V ~ 50/60 Hz
Rated input	2200 W
Bar length	406 mm
Cutting length	375 mm
Cutting speed	15 m/s
Oil tank capacity	150 ml
Product weight	5.6 kg
Metal gearing	•
OREGON quality bar and chain	•
Toolless chain tensioning and changing	•
Automatic chain lubrication	•
Sturdy stop claws made of metal	•
Kickback protection with mechanical instant chain brake	•
Chain catch bolt	•
Soft grip	•
Soft start	•
Protective cover	•
Article number	45.017.40



ELECTRIC CHAINSAWS













	GC-EC 2040	GC-EC 1935	GH-EC 1835
Mains connection	230 - 240 V ~ 50 Hz	230 - 240 V ~ 50 Hz	230 - 240 V ~ 50 Hz
Rated input	2000 W	1900 W	1800 W
Bar length	400 mm	350 mm	350 mm
Cutting length	375 mm	325 mm	325 mm
Cutting speed	15.5 m/s	15.5 m/s	13.5 m/s
Oil tank capacity	160 ml	160 ml	160 ml
Product weight	5.0 kg	4.7 kg	5.4 kg
Metal gearing	•	•	•
OREGON quality bar and chain	•	•	-
Toolless chain tensioning and changing	•	•	•
Automatic chain lubrication	•	•	•
Sturdy stop claws made of metal	•	•	•
Kickback protection with mechanical instant chain brake	•	•	•
Chain catch bolt	•	•	•
Soft grip	•	•	•
Soft start	-	-	-
Protective cover	•	•	•
Article number	45.012.30	45.012.20	45.017.10









PETROL CHAINSAWS







		GC-PC 1335/1 I	
Power rating	2.0 kW / 2.7 PS	1.3 kW / 1.7 PS	
Engine displacement	50.4 cm ³	37.2 cm³	
Bar length	400 mm	350 mm	
Cutting length	390 mm	345 mm	
Cutting speed	21 m/s	21.9 m/s	
Fuel tank capacity	540 ml	300 ml	
Oil tank capacity	240 ml	170 ml	
Product weight	6.5 kg	5.3 kg	
OREGON quality bar and chain	•	•	
Digital ignition – stable engine run	•	•	
Autochoke – Quick Start System + Primer	•	•	
Toolless chain tensioning and changing	-	-	
Automatic chain lubrication	•	•	
Sturdy stop claws made of metal	•	•	
Kickback protection with instant chain brake	•	•	
Protective cover	•	•	
Petrol/oil mixing bottle	•	•	
Article number	45.018.51	45.018.70	





ELECTRIC CHAIN SHARPENERS





	, ,	
	GC-CS 235 E	GC-CS 85 E
Mains connection	230 V ~ 50 Hz	220 - 240 V ~ 50 Hz
Rated input	235 W	85 W
Grinding wheel diameter (inside)	22 mm	23 mm
Grinding wheel diameter (outside)	145 mm	108 mm
Grinding wheel thickness	3.2 mm	3.2 mm
Product weight	5.8 kg	1.9 kg
Depth stop	•	•
Scale for precise setting of the grinding angle	•	•
Clamping device	•	•
Pivoting grinding head for setting the roof angle	•	-
Light	•	-
Transparent window	•	-
Article number	44.999.10	44.999.20





WOODWORKING ACCESSORIES





	Forest Safety Helmet Combination Canister	
Product weight	0.7 kg	0.9 kg
Article number	45.004.80	45.013.25









	Chainsaw Trestle	Chainsaw Trestle 2.5	
		NEW NEW	
Profile thickness	1.9 mm	2.5 mm	
Maximum load capacity	250 kg	300 kg	
Product weight	7.1 kg	9.8 kg	
Article number	45.000.67	45.006.90	







ELECTRIC LEAF VACUUMS











	GC-EL 3000 E	GC-EL 3024 E	
Mains connection	220 - 240 V ~ 50 Hz	230 - 240 V ~ 50 Hz	
Rated input	3000 W	3000 W	
Max. blow velocity	300 km/h	240 km/h	
Max. suction power	840 m³/h	650 m³/h	
Idle speed	8000 - 15000 min ⁻¹	7000 - 13500 min ⁻¹	
Shredding function	15:1	10:1	
Debris bag volume	45 l	40 l	
Product weight	3.0 kg (blow) / 4.2 kg (vacuum)	3.1 kg	
Toolless change-over between suction and blasting function	•	•	
Electronic speed control	•	•	
Additional handle	• (adjustable)	•	
Aluminum blower impeller	•	-	
Guiding wheels	• (height adjustable)	•	
Debris bag with window	•	•	
Carrying strap	•	•	
Soft grip	•	+	
Article number	34.333.20	34.333.70	









The GC-EL 3000 E is supplied complete with a large, wide suction tube and a light, narrow blower tube as well. This makes it easy to handle the equipment, and that goes for both the vacuum and the blowing function. Both functions are made available easily by converting from one to the other without the need for any tools



GARDEN SHREDDERS









	GC-KS 2540 CB	GC-KS 2540	
Mains connection	220 - 240 V ~ 50 Hz	220 - 240 V ~ 50 Hz	
Rated input	2500 W (P40) / 2000 W	2500 W (P40) / 2000 W	
Idle speed	3800 min ⁻¹	3800 min ⁻¹	
Max. branch diameter	40 mm	40 mm	
Capacity of catch box	55 I	-	
Product weight	13.0 kg	10.0 kg	
Transport wheels	•	•	
Transport handle	•	•	
Generous funnel opening	•	•	
Prodder incl.	•	•	
Debris box	•	-	
Garden rubbish bag	-	•	
Article number	34.304.00	34.303.30	





ELECTRIC ROLLER SHREDDERS







	GC-RS 60 CB	GC-RS 2540
Mains connection	230 - 240 V ~ 50 Hz	230 V ~ 50 Hz
Rated input	2800 W (P40) / 2300 W	2500 W (P40) / 2000 W
Idle speed	40 min ⁻¹	40 min ⁻¹
Max. branch diameter	45 mm	40 mm
Capacity of catch box	60 I	-
Product weight	29.5 kg	24.9 kg
Transport wheels	•	•
Transport handle	•	•
Reverse running switch	•	•
Generous funnel opening	•	•
Prodder incl.	-	-
Debris box	•	+
Garden rubbish bag	-	•
Article number	34.306.35	34.306.20









WATERING AND DRAINAGE

PROS AT A GLANCE



DRAINAGE

- Delivery of large quantities of water quickly
- Prevention of the worst water damage as far as possible by pumping out quickly
- High level of operational safety and reliability



WATERING

- Uniform garden watering
- User-friendly and safe handling
- Conserves resources and saves drinking water



DOMESTIC WATER SUP

- Water supply for the home and garden from alternative water reservoirs (cisterns, wells)
- User-friendly and safe handling
- Conserves resources and saves drinking water

DRAINAGE

Repumping/pumping out water – quicker and easier than ever. Pumping both clear water and dirty water with a high delivery rate is no problem with Einhell drainage pumps.







PRODUCTS

- Multi-Purpose Pumps
- Dirty Water Pumps
- Clear Water Pumps
- Aqua Sensor Pumps

AREAS OF APPLICATION

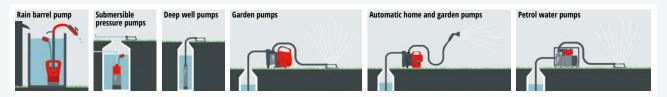
- Pumping out flooded basements, garages or washing rooms
- Pumping out and repumping from pools, garden ponds, building pits and drainage channels





■ WATERING

To avoid wasting precious drinking water on watering the garden, alternative sources of water such as rainwater or water from cisterns can be used instead.



PRODUCTS

- Rain Barrel Pump
- Submersible Pressure Pumps
- Deep Well Pumps
- Garden Pumps
- Automatic Home and Garden Pumps
- Petrol Water Pumps

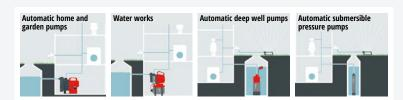
AREAS OF APPLICATION

- Operating lawn sprinklers and garden showers
- Pumping water from wells or cisterns
- Using rainwater from storage areas for watering



DOMESTIC WATER SUPPLY

Thanks to a wide range of uses, the home and garden can be supplied with service water automatically



PRODUCTS

- Automatic Home and Garden Pumps
- Water Works
- Automatic Submersible Pressure Pumps
- Automatic Deep Well Pump

AREAS OF APPLICATION

- Water from alternative sources for supplying the home (washing machine, toilet flushing systems)
- Increasing the pressure in domestic water systems



'AQUA SENSOR' PUMPS

24 HOUR ROUND THE CLOCK PROTECTION



CARRY HANDLE -

Sturdy and ergonomic carry handle with integral suspension eyelet for rapid operational readiness

PUMP HOUSING ■

The long-lasting pump housing made of impact-proof plastic with a stainless steel outer shell can be depended on to withstand the harshest treatment

LONG POWER CABLE

The extra-long connection cable (10 m) enables the pump to be used for very deep immersion depths too

AQUA SENSOR Clear Water Pump **GE-SP 4390 N-ALL ECO**



HOSE CONNECTION

Universal connection is easily accessible on the top of the pump

PATENTED SENSOR SETTING

User-friendly setting of the three sensor starting heights or the continuous operation function



INTEGRAL AQUA SENSOR

The integral aqua sensor means that the pump has a slimline design, so it can be used in constricted spaces, e.g. in shafts



'AQUA SENSOR' CLEAR WATER PUMP









	IIIIIII	www.selbst.de
	GE-SP 4390 N-A LL ECO	
Mains voltage	230 V ~ 50 Hz	
Rated input	430 W	
Max. delivery capacity / height	9000 l/h / 8 m	
Max. immersion depth	7 m	
Max. size of foreign particle	1 mm	
Pump start during continuous operation	5 mm	
Sensor start heights 1 / 2 / 3	5 / 56 / 103 mm	
Works in shallow clean water as low as	1 mm	
Hose connection	47.8 mm (1½") ET	
Power cord	10 m	
Product weight	4.9 kg	
Aqua Sensor Technology	•	
Permanent mode without sensor start	•	
Non-return valve	•	
High-quality mechanical seal	•	
Integrated cable rewind	-	
Carry handle	•	
Lifting eye	•	
ECO Power	•	
Universal hose adapter	•	
Article number	41.714.40	



'AQUA SENSOR' DIRTY WATER PUMPS







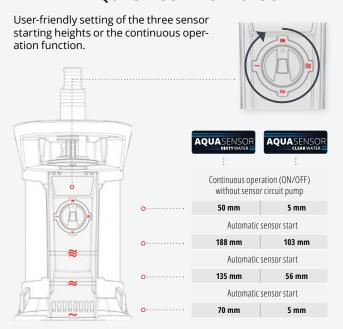


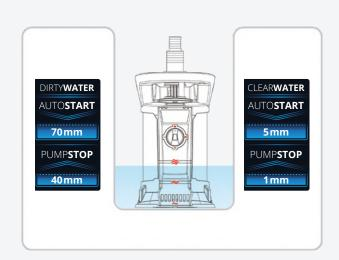
	GE-DP 7935 N-A ECO	GE-DP 6935 A ECO	
Mains voltage	230 V ~ 50 Hz	230 V ~ 50 Hz	
Rated input	790 W	690 W	
Max. delivery capacity / height	19000 l/h / 9 m	17500 l/h / 9 m	
Max. immersion depth	7 m	7 m	
Max. size of foreign particle	35 mm	35 mm	
Pump start during continuous operation	50 mm	50 mm	
Sensor start heights 1 / 2 / 3	70 / 135 / 188 mm	70 / 135 / 188 mm	
Suction down to	40 mm	40 mm	
Hose connection	47.8 mm (1½") ET	47.8 mm (1½") ET	
Power cord	10 m	10 m	
Product weight	6.2 kg	5.7 kg	
Aqua Sensor Technology	•	•	
Permanent mode without sensor start	•	•	
Non-return valve	•	•	
High-quality mechanical seal	•	•	
Integrated cable rewind	•	•	
Carry handle	•	•	
Lifting eye	•	•	
ECO Power	•	•	
Universal hose adapter	•	•	
Article number	41.714.60	41.714.50	





PATENTED AQUA SENSOR TECHNOLOGY





MULTI-PURPOSE PUMPS



Einhell

ITECHNOLOGY



INTEGRAL AQUA SENSOR

The integral aqua sensor means that the pump has a slimline design, so it can be used in constricted spaces, e.g. in shafts

MULTI-PURPOSSE FUNCTION

Pumping clear water and dirty water with a single device

LONG POWER CABLE

The extra-long connection cable (10 m) enables the pump to be used for very deep immersion depths too

> 3-in-1 Multi-Purpose Pump GE-DP 7935 N-A LL ECO







HOSE CONNECTION

Easy-access hose connection on top of the pump

CARRY HANDLE

Sturdy and ergonomic carry handle with an integrated suspension eye for a quick operational readiness

PATENTED SENSOR SETTING

User-friendly setting of the three sensor starting heights or the continuous operation

function

PATENTED SENSOR SETTING

RUGGED PUMP HOUSING


The extremely rugged pump housing and the high-quality mechanical seal can reliably handle even tough dewatering jobs, and guarantee a long service life

PATENTED SUCTION LEVEL CONTROL

With the patented suction level control, a quick adaptation of the desired function (clear



water operation or dirt water operation) can take place via a simple rotary motion at the pump foot





MULTI-PURPOSE PUMPS



	. ~		
	GE-DP 7935 N-A LL ECO	GE-DP 7535 N LL ECO	GC-DP 7035 LL
Mains voltage	220 - 240 V ~ 50 Hz	220 - 240 V ~ 50 Hz	230 V ~ 50 Hz
Rated input	790 W	750 W	700 W
Max. delivery capacity / height	19500 l/h / 9 m	18500 l/h / 9 m	16000 l/h / 8 m
Max. immersion depth	7 m	7 m	7 m
Max. size of foreign particle	35 mm	35 mm	35 mm
Sensor start heights 1 / 2 / 3 in clear water mode	15 / 100 / 150 mm	-	-
Sensor start heights 1 / 2 / 3 in dirt water mode	50 / 130 / 180 mm	-	-
Starting of pump from water level of	15 mm	15 mm	10 mm
Works in shallow clean water as low as	1 mm	1 mm	1 mm
Hose connection	47.8 mm (1½") ET	47.8 mm (1½") ET	47.8 mm (1½") IT
Power cord	10 m	10 m	10 m
Product weight	6.3 kg	6.3 kg	4.5 kg
Aqua Sensor Technology	•	-	-
Floating switch	-	•	•
Permanent mode without sensor start	•	-	-
Patented suction level control	•	•	•
Non-return valve	•	•	•
High-quality mechanical seal	•	•	•
Integrated cable rewind	•	•	•
Carry handle	•	•	•
Lifting eye	•	•	-
ECO Power	•	•	-
Universal hose adapter	•	•	•
Quick Connector	•	•	-
Article number	41.714.65	41.816.00	41.815.70







MULTI-PURPOSE PUMPS

- 1 When the clear water function is activated: The pump starts when the water level is just 10 mm, and not many pumps can do that plus it works in shallow water as low as 1 mm, i.e. just a quick wipe over at the end and the flooding is quickly forgotten.
- Multi-Purpose Function: Pumping of clear water and dirty water with only one pump! The GE-DP 7935 N-A LL ECO also offers the Aqua Sensor Function.

 When the dirty water function is activated: Even large particles of dirt such as stones and lumps of sludge with diameters up to 35 mm.
- Patented suction level control: a simple rotary motion at the pump foot switches the function to suctioning for either shallow clean water or dirty water with large foreign particles.







SUBMERSIBLE PUMPS DIRTY/CLEAR WATER 'ECO'









	GE-DP 7935 N ECO	GE-DP 3925 ECO
Suitable for	Dirty water	Dirty water
Mains voltage	230 V ~ 50 Hz	230 V ~ 50 Hz
Rated input	790 W	390 W
Max. delivery capacity / height	20000 l/h / 9 m	10000 l/h / 6 m
Max. immersion depth	7 m	7 m
Min. water level for pump start	50 mm	50 mm
Max. size of foreign particle	35 mm	25 mm
Hose connection	47.8 mm (1½") ET	47.8 mm (1½") ET
Power cord	10 m	10 m
Product weight	7.3 kg	4.5 kg
Integrated lifting eye	•	•
High-quality mechanical seal	•	•
Floating switch	Automatic and manual mode	Automatic and manual mode
Integrated cable rewind	•	•
ECO Power	•	•
Carry handle	•	•
Universal hose adapter	•	•
Article number	41.707.00	41.707.10





DIRTY WATER PUMPS









	GC-DP 1340 G	GE-DP 900 Cut	GC-DP 5010 G
Mains voltage	230 V ~ 50 Hz	230 V ~ 50 Hz	220 - 240 V ~ 50 Hz
Rated input	1300 W	900 W	500 W
Max. delivery capacity / height	23000 l/h / 10 m	16000 l/h / 11.5 m	12000 l/h / 8 m
Max. immersion depth	5 m	7 m	5 m
Max. size of foreign particle	40 mm	-	10 mm
Hose connection	59.6 mm (2") IT	59.6 mm (2") IT	42 mm (1¼") IT
Power cord	10 m	10 m	10 m
Product weight	22.0 kg	17.0 kg	10.6 kg
High-quality mechanical seal	•	•	•
Floating switch	Automatic mode	Automatic mode	Automatic mode
Integrated cable rewind	-	-	-
Carry handle	•	•	•
Cutting unit system	-	•	-
Universal hose adapter	•	•	•
Lowering rope	• (6 m)	-	-
Article number	41.707.42	41.815.50	41.714.21









DIRTY WATER PUMPS









Mains voltage	2
Rated input	9
Max. delivery capacity / height	2
Max. immersion depth	7
Max. size of foreign particle	4
Hose connection	
Power cord	1
Product weight	7
High-quality mechanical seal	•
Floating switch	ı
Integrated cable rewind	•
Carry handle	•
Cutting unit system	-
Universal hose adapter	•
Lowering rope	-
Article number	4

GC-DP 9040 N
230 V ~ 50 Hz
900 W
22000 l/h / 9 m
7 m
40 mm
59.6 mm (2") IT
10 m
7.5 kg
•
Automatic and manual mode
•
•
-
•
-
41.815.10

GC-DP 9035 N	GC-DP
220 - 240 V ~ 50 Hz	230 V ~ 5
900 W	780 W
18000 l/h / 9 m	15700 I/
5 m	7 m
35 mm	35 mm
47.8 mm (1½") IT	47.8 mm
10 m	10 m
6.0 kg	5.2 kg
•	•
Automatic and manual mode	Automat
-	•
•	•
-	-
•	•
-	-
41.707.78	41.706.8

GC-DP 7835
230 V ~ 50 Hz
780 W
15700 l/h / 8 m
7 m
35 mm
47.8 mm (1½") IT
10 m
5.2 kg
•
Automatic and manual mode
•
•
-
•
-
41.706.82
 -







DIRTY WATER PUMPS







	GC-DP 6315 N	GC-DP 3325
Mains voltage	230 V ~ 50 Hz	230 V ~ 50 Hz
Rated input	630 W	330 W
Max. delivery capacity / height	17000 l/h / 8 m	9500 l/h / 6 m
Max. immersion depth	5 m	7 m
Max. size of foreign particle	15 mm	25 mm
Hose connection	47.8 mm (1½") IT	47.8 mm (1½") IT
Power cord	10 m	10 m
Product weight	4.7 kg	3.6 kg
High-quality mechanical seal	•	•
Floating switch	Automatic and manual mode	Automatic and manual mode
Integrated cable rewind	•	-
Carry handle	•	• (folding)
Cutting unit system	-	-
Universal hose adapter	•	•
Lowering rope	-	-
Article number	41.704.91	41.815.30





CLEAR WATER PUMPS



FLOAT SWITCH

Using an infinitely variable float switch, the pump can be switched on and off automatically as the water level changes

UNIVERSAL HOSE CONNECTOR

The submersible pump has a connector for 25/38 mm hoses and a 33.3 mm (1") male thread

CABLE REWIND

A practical cable rewind makes it easy to store this submersible pump

LOW LEVEL EXTRAC-TION – WHAT LITTLE IS LEFT CAN BE WIPED DRY

The pump can be used at water levels as low as 8 mm. It then sucks up everything right down to a small residual amount of 1 mm of water – which means just a quick wipe over at the end and the job is done

CLEAR WATER PUMPS





230 V ~ 50 Hz 550 W
11000 l/h / 8.5 m
7 m
47.8 mm (1½") IT
10 m
60 mm
5 mm
4.4 kg
-
Integrated (automatic + manual mode)
-
•
•
41.704.63





CLEAR WATER PUMPS









	GC-SP 3580 LL	GC-SP 2275
Maine veltage	220 V FO II-	220 // 50 //-
Mains voltage	230 V ~ 50 Hz	230 V ~ 50 Hz
Rated input	350 W	220 W
Max. delivery capacity / height	8000 l/h / 7.5 m	7500 l/h / 6 m
Max. immersion depth	7 m	7 m
Hose connection	47.8 mm (11/2") IT	47.8 mm (1½") IT
Power cord	10 m	10 m
Min. water level for pump start	8 mm	-
Suction down to	1 mm	8 mm
Product weight	3.1 kg	3.4 kg
High-quality mechanical seal	•	•
Floating switch	Automatic and manual mode	Automatic and manual mode
Integrated cable rewind	•	-
Carry handle	•	• (folding)
Universal hose adapter	•	•
Article number	41.704.45	41.815.20





RAIN BARREL PUMP





	GE-SP 3546 RB
Mains voltage	230 V ~ 50 Hz
Rated input	350 W
Max. delivery capacity / height	4600 l/h / 11 m
Max. immersion depth	7 m
Max. size of foreign particle	2.5 mm
Hose connection	26.4 mm (¾") ET
Power cord	10 m
Suction down to	-
Product weight	5.0 kg
High-quality mechanical seal	-
Floating switch	• (infinitely variable)
Integrated cable rewind	•
Carry handle	•
Flexible gooseneck	•
Storage compartment for extensions	•
Universal hose adapter	-
Article number	41.704.38

CLEAR WATER + RAIN BARREL
PUMPS NOW ALSO COME IN
RECHARGEABLE BATTERY VERSION.
READ MORE ON P. 56





SUBMERSIBLE PRESSURE PUMPS // DEEP WELL PUMPS

AUTOMATIC FUNCTION

The equipment switches on automatically when water is required and then off again

4-STAGE = IMPELLER SYSTEM

The impeller system is of 4-stage design and therefore supplies extra-high delivery pressure

HIGH-QUALITY =— MECHANICAL SEAL

The high-grade mechanical seal reduces friction and wear and therefore guarantees long service life

Einh

HOSE CONNECTION WITH STAINLESS STEEL INSERT

The hose connection with stainless steel insert is really robust and long-lasting. Being ideally positioned for access at the top, it makes the pump suitable for use in constricted shafts

RUGGED PUMP HOUSING

The long-lasting pump housing made of rust-proof stainless steel can be depended on to withstand the harshest treatment

Submersible Pressure Pump **GE-PP 1100 N-A**

SUBMERSIBLE PRESSURE PUMPS













	GE-PP 1100 N-A	GC-PP 900 N	GE-PP 5555 RB-A
Mains voltage	220 - 240 V ~ 50 Hz	230 V ~ 50 Hz	230 - 240 V ~ 50 Hz
Rated input	1100 W	900 W	550 W
Max. delivery capacity / height	6000 l/h / 45 m	6000 l/h / 32 m	5500 l/h / 20 m
Max. immersion depth	12 m	7 m	7 m
Hose connection	33.3 mm (1") IT	33.3 mm (1") IT	33.3 mm (1") ET
Power cord	15 m	10 m	10 m
Product weight	8.7 kg	8.9 kg	5.0 kg
Automatic mode	•	-	•
Floating switch	-	•	-
Dry running protection	•	-	•
Multi-stage pump impeller	• (4 pcs)	• (3 pcs)	• (2 pcs)
High-quality mechanical seal	•	•	•
Overload cut-out	•	•	•
Integrated non-return valve	•	-	•
Stainless dirt screen	•	-	-
High-quality INOX steel pump housing	•	•	-
Integrated cable rewind	-	-	•
Carry handle	•	-	•
Telescopic extension tube	-	-	•
Flexible gooseneck	-	-	•
Article number	41.714.30	41.709.64	41.704.25







DEEP WELL PUMPS









Mains voltage
Rated input
Max. delivery capacity / height
Max. immersion depth
Hose connection
Power cord
Pump diameter
Product weight
Automatic mode
Dry running protection
Multi-stage pump impeller
High-quality mechanical seal
Overload cut-out
Integrated non-return valve
Stainless dirt screen
High-quality INOX steel pump housing
External switchbox
Lowering rope
Article number

GE-DW 1155 N-A
220 - 240 V ~ 50 Hz
1100 W
6000 l/h / 55 m
19 m
33.3 mm (1") IT
22 m
98 mm
9.8 kg
•
•
• (8 pcs)
•
•
•
•
•
-
• (22 m)
41.709.37

GC-D
230 V ~
1300 W
5000 l/
20 m
47.8 m
2 m / 2
102 mr
15.5 kg
-
-
• (10 p
•
•
•
•
•
•
• (20 r
41.709

_
GC-DW 1300 N
230 V ~ 50 Hz
1300 W
5000 l/h / 65 m
20 m
47.8 mm (1½") IT
2 m / 23 m
102 mm
15.5 kg
-
-
• (10 pcs)
•
•
•
•
•
•
• (20 m)

GC-DW 1045 N
220 - 240 V ~ 50 Hz
1000 W
6500 l/h / 45 m
19 m
42 mm (1¼") IT
22 m
98 mm
7.7 kg
-
-
• (6 pcs)
•
•
•
•
•
-
• (22 m)
41.709.55











SURFACE PUMPS 'PLUS'

EASY PUMPING. WITH THE NEW SURFACE PUMP GENERATION FROM EINHELL.


INNOVATIVE FEATURES

- Fast and easy installation as well as quick error detection thanks to status indicators
- Long life, low maintenance and exceptional protection thanks to special safety mechanisms

■ HIGHER PERFORMANCE BY LESS ENERGY CONSUMPTION

The new Garden Pumps PLUS, Automatic Domestic Water Systems PLUS and Water Works PLUS concept consists of 2 parts:

1. STATUS INDICATORS



WATER FILLING INDICATOR

Before starting-up the pump for the first time it needs to be filled with water to secure a flawless intake procedure. Thanks to the sight glass the costumer can see at first sight if there is already enough water filled into the pump.



CLASSIC Version

EXPERT Version

PRE-FILTER =

Easy to clean and easy to change for optimal pump performance.





BIG WATER FILLER SCREW

Big water filler opening through which it is very easy to fill water into the pump.



SUCTION INDICATOR

The suction pressure gauge in the cover of the water filling opening provides information about the suction height/suction pressure and any possible suction problems.



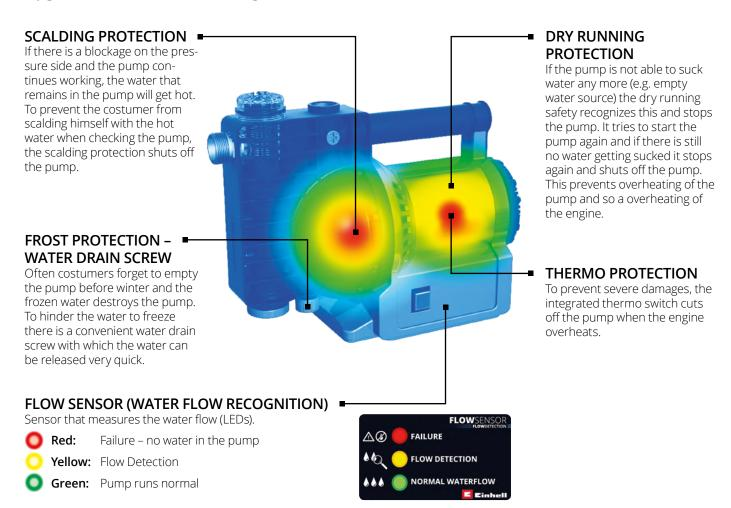
DIRT INDICATOR -

Due to transparent material around the pre-filter it can easily be seen if the filter is dirty and needs to be cleaned or even replaced by a new one.

FEATURE SEGMENTATION		
Garden Pumps	GE-GP 1145 ECO GE-GP 1246 N FS	GC-GP 6040 ECO GC-GP 1045 GC-GP 1250 N
Automatic Home and Garden Pumps	GE-AW 1042 FS GE-AW 1246 N FS	-
Water Works	GE-WW 1145 ECO GE-WW 1246 N FS	GC-WW 1045 N
STATUS INDICATORS		
Water Filling Indicator*	•	•
Suction Indicator*	•	-
Dirt Indicator (Pre-filter with non-return valve)	•	-
SAFETY + PREVENTION		
Flow Sensor	• (excluded GE-GP/WW 1145 ECO)	-
Dry Running Protection	• (excluded GE-GP/WW 1145 ECO)	-
Scalding Protection	• (excluded GE-GP/WW 1145 ECO)	-
Thermo Protection	•	•
Frost Protection	•	•

^{*} Patent pending

2. SAFETY AND PREVENTION



GARDEN PUMPS 'PLUS'

SUCTION INDICATOR -

provides information about the suction height/suction pressure and any possible suction problems

HIGH-QUALITY THREADS

Long service life for the threads and pump

DIRT INDICATOR -

It is easy to see whether the filter is dirty and may need cleaning

WATER FILLING = INDICATOR

The window tells you at a glance whether and how much water has already been filled in the pump

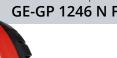
FROST PROTECTION ■

The water drain screw makes it easy to completely drain the pump to make it safe from frost



enables a number of consumers to be operated at the same time







The Flow Sensor measures the water flow permanently and thereby prevents damage to the pump

GARDEN PUMPS 'PLUS'









Mains voltage	
Rated input	-
Max. delivery capacity / height	-
Max. suction height	-
Suction connection	-
Pressure connection	
Additional pressure side connection	
Power cord	
Product weight	
Water filler screw	
Water filling / dirt / suction indicators	
Integrated pre-filter with non-return valve	
Carry handle	
Frost protection due to a water drain screw	Т
Thermo protection	
Water flow recognition sensor / dry running protection / scalding protection	
ECO Power	
Incl. adapter 33.3 mm (1") ET	Ī
Article number	_

Nati Ossa	eu.
GE-GP 1246 N FS	
220 - 240 V ~ 50 Hz	
1200 W	
4600 l/h / 50 m	
8 m	
42 mm (1¼") ET	
33.3 mm (1") IT	
33.3 mm (1") IT	
1.5 m	
14.0 kg	
•	
•/•/•	
•	
Comfort	
•	
•	
•/•/•	
-	
•	
41.803.60	

GE-GP 1145 ECO
220 - 240 V ~ 50 Hz
1100 W
4500 l/h / 48 m
8 m
42 mm (1¼") ET
33.3 mm (1") IT
33.3 mm (1") IT
1.5 m
14.0 kg
•
•/•/•
•
Comfort
•
•
-/-/-
•
•
41.803.70







GARDEN PUMPS 'PLUS'







	GC-GP 1250 N/1	GC-GP 1045
Mains voltage	220 - 240 V ~ 50 Hz	220 - 240 V ~ 50 Hz
Rated input	1200 W	1050 W
Max. delivery capacity / height	5000 l/h / 50 m	4500 l/h / 48 m
Max. suction height	8 m	8 m
Suction connection	42 mm (1¼") ET	42 mm (1¼") ET
Pressure connection	33.3 mm (1") IT	33.3 mm (1") IT
Additional pressure side connection	-	-
Power cord	1.5 m	1.5 m
Product weight	9.7 kg	9.5 kg
Water filler screw	•	•
Water filling / dirt / suction indicators	•/-/-	•/-/-
Integrated pre-filter with non-return valve	-	-
Carry handle	Comfort	Comfort
Frost protection due to a water drain screw	•	•
Thermo protection	•	•
ECO Power	-	-
Incl. adapter 33.3 mm (1") ET	•	•
Article number	41.803.50	41.803.40





GARDEN PUMPS 'PLUS'





_
GC-GP 6040 ECO
220 - 240 V ~ 50 Hz
600 W
4000 l/h / 36 m
8 m
42 mm (1¼") ET
33.3 mm (1") IT
-
1.5 m
6.1 kg
•
•/-/-
-
Foldable
•
•
•
•
41.803.20



GARDEN PUMPS
NOW ALSO COME IN
RECHARGEABLE
BATTERY VERSION.
READ MORE ON P. 54





GARDEN PUMPS









Mains voltage	
Rated input	
Max. delivery capacity / height	
Max. suction height	
Suction connection	
Pressure connection	
Power cord	
Product weight	
Water filler screw	
Water drain screw	
High-quality mechanical seal	
Pre-filter with integrated non-return valve	
Carry handle	
Suction hose included	
Article number	

GC-GP 6538
220 - 240 V ~ 50 Hz
650 W
3800 l/h / 36 m
8 m
33.3 mm (1") ET
33.3 mm (1") ET
1.4 m
6.1 kg
•
•
•
-
•
-
41.802.80

GC-GP 6538 Set	G
220 - 240 V ~ 50 Hz	22
650 W	65
3800 l/h / 36 m	38
8 m	8 1
33.3 mm (1") ET	33
33.3 mm (1") ET	33
1.4 m	1.4
6.1 kg	6.
•	•
•	•
•	•
-	-
•	•
• (7 m)	•
41.802.83	41

GC-GP 6538 Set/I
220 - 240 V ~ 50 Hz
650 W
3800 l/h / 36 m
8 m
33.3 mm (1") ET
33.3 mm (1") ET
1.4 m
6.1 kg
•
•
•
-
•
• (4 m)
41.802.86







GARDEN PUMPS







	GC-GP 6036	GC-TP 4622
Mains voltage	230 V ~ 50 Hz	220 - 240 V ~ 50 Hz
Rated input	600 W	460 W
Max. delivery capacity / height	3600 l/h / 40 m	2250 l/h / 37 m
Max. suction height	8 m	-
Suction connection	33.3 mm (1") IT	33.3 mm (1") IT
Pressure connection	33.3 mm (1") IT	33.3 mm (1") IT
Power cord	1.5 m	1.5 m
Product weight	7.4 kg	6.1 kg
Water filler screw	•	•
Water drain screw	•	•
High-quality mechanical seal	-	-
Pre-filter with integrated non-return valve	-	-
Carry handle	•	-
Suction hose included	-	-
Article number	41.802.69	41.834.00





E Cinhell

AUTOMATIC HOME AND GARDEN PUMP 'SMART'



Automatic Home and Garden Pump SMART GE-AW 1144 SMART





AUTOMATIC HOME AND GARDEN **PUMP 'SMART'**



GE-	ΑW	1114	14 S	MA	۱RT

	NEW
Mains voltage	220 - 240 V ~ 50 Hz
Rated input	1100 W
Max. delivery capacity / height	4400 l/h / 48 m
Max. pressure	4.8 bar
Max. suction height	8 m
Suction connection	42 mm (1¼") ET
Pressure connection	33.3 mm (1") IT
Power cord	1.5 m
Product weight	11.4 kg
App	GSM / Smart
Programmable operating time for each specific day	•
Schedule calculation based on current weather data	•
Networkable with all Einhell SMART devices	•
Automatic mode	•
Dry running protection	•
Indicator	LED
Water filler screw	•
Water drain screw	•
Pre-filter + non-return valve	•
Thermo protection	•
Article number	41.803.80





CAN BE CONTROLLED FROM EVERYWHERE

Thanks to mobile internet connectability, a smartphone now lets you do your watering tasks from wherever you might be.*



SMART MODUS

In Smart Mode the tool calls up the real-time weather data for the actual location and adapts the watering times accordingly. The pump learns customer behaviour on an application-specific basis (through AI).



WEATHER DATA TAKEN INTO ACCOUNT

In Smart Mode, the pump adapts to the local weather conditions thanks to weather forecasts in order to achieve the optimum result.



SCHEDULE MODE

The pump's operating times can be set to the minute using the Schedule Mode.



NETWORKABLE WITH EINHELL SMART TOOLS

Einhell Smart Tools work together automatically in Smart Mode.



NO WIFI OR BLUETOOTH NEEDED

Unlimited range thanks to communication via the mobile phone network.

Available mobile network coverage; within the European Union

Another SMART Tool from the Einhell range: **Power X-Change Robot Lawn Mower** FREELEXO SMART 750 (see page 62)





AUTOMATIC HOME AND GARDEN PUMPS 'PLUS'











Mains voltage	
Rated input	
Max. delivery capacity / height	
Max. pressure	
Max. suction height	
Suction connection	
Pressure connection	
Additional pressure side connection	
Power cord	
Product weight	
Automatic mode	
Timer function	
Water filler screw	
Water filling / dirt / suction indicators	
Integrated pre-filter with non-return valve	
Carry handle	
Frost protection due to a water drain screw	
Thermo protection	
Water flow recognition sensor /	
dry running protection / scalding protection	
Incl. adapter 33.3 mm (1") ET	
Article number	

GE-AW 1246 N FS	1
220 - 240 V ~ 50 Hz	
1200 W	•
4600 l/h / 50 m	-
5.0 bar	-
8 m	8
42 mm (1¼") ET	4
33.3 mm (1") IT	:
33.3 mm (1") IT	13
1.5 m	•
15.0 kg	•
•	•
•	
•	
•/•/•	•
•	٠,
Comfort	(
•	•
•	•
•/•/•	
•	•
41.770.20	-

GE-AW 1042 FS
220 - 240 V ~ 50 Hz
1050 W
4200 l/h / 48 m
4.8 bar
8 m
42 mm (1¼") ET
33.3 mm (1") IT
33.3 mm (1") IT
1.5 m
15.0 kg
•
-
•
•/•/•
•
Comfort
•
•
•/•/•
•
41.770.10

AUTOMATIC HOME AND GARDEN PUMP









	GC-AW 6333
Mains voltage	230 V ~ 50 Hz
Rated input	630 W
Max. delivery capacity / height	3300 l/h / 36 m
Max. pressure	3.6 bar
Max. suction height	8 m
Suction connection	42 mm (1¼") ET
Pressure connection	33.3 mm (1") IT
Power cord	1.5 m
Product weight	7.8 kg
Automatic mode	•
Timer function	-
Dry running protection	•
Indicator	LED
Water filler screw	•
Water drain screw	•
ECO Power	-
Pre-filter with integrated non-return valve	•
Carry handle	•
Article number	41.767.30



WATER WORKS 'PLUS'



WATER WORKS 'PLUS'











	GE-WW
Mains voltage	220 - 240 V
Rated input	1200 W
Max. delivery capacity / height	4600 l/h / 5
Max. suction height	8 m
Suction connection	42 mm (1½
Pressure connection	33.3 mm (1
Additional pressure side connection	33.3 mm (1
Tank volume	20 I
Max. activation / cut off pressure	1.5 bar / 3
Power cord	1.5 m
Product weight	19.5 kg
Water filler screw	•
Water filling / dirt / suction indicators	•/•/•
Integrated pre-filter with non-return valve	•
Carry handle	Comfort
Frost protection due to a water drain screw	•
Thermo protection	•
Water flow recognition sensor / dry running protection / scalding protection	•/•/•
Incl. adapter 33.3 mm (1") ET	•
Article number	41.735.30
· · · · · · · · · · · · · · · · · · ·	

GE-WW 1246 N FS	(
220 - 240 V ~ 50 Hz	2
1200 W	•
4600 l/h / 50 m	4
8 m	8
42 mm (1¼") ET	-
33.3 mm (1") IT	:
33.3 mm (1") IT	- 3
20	2
1.5 bar / 3 bar	•
1.5 m	•
19.5 kg	•
•	•
•/•/•	•
•	•
Comfort	(
•	•
•	•
•/•/•	
•	

GE-WW 1145 ECO
220 - 240 V ~ 50 Hz
1100 W
4500 l/h / 48 m
8 m
42 mm (1¼") ET
33.3 mm (1") IT
33.3 mm (1") IT
20
1.5 bar / 3 bar
1.5 m
19.5 kg
•
•/•/•
•
Comfort
•
•
-1-1-
•
41.735.40













	_
	GC-WW 1045 N
Mains voltage	220 - 240 V ~ 50 Hz
Rated input	1050 W
Max. delivery capacity / height	4500 l/h / 48 m
Max. suction height	8 m
Suction connection	42 mm (1¼") ET
Pressure connection	33.3 mm (1") IT
Additional pressure side connection	-
Tank volume	20
Max. activation / cut off pressure	1.5 bar / 3 bar
Power cord	1.5 m
Product weight	17.3 kg
Water filler screw	•
Water filling / dirt / suction indicators	•/-/-
Integrated pre-filter with non-return valve	-
Carry handle	Comfort
Frost protection due to a water drain screw	•
Thermo protection	•
Incl. adapter 33.3 mm (1") ET	•
Article number	41.735.20



WATER WORKS





	CC 1101/4050 NINI
	GC-WW 1250 NN
Mains voltage	220 - 240 V ~ 50 Hz
Rated input	1200 W
Max. delivery capacity / height	5000 l/h / 50 m
Max. suction height	8 m
Tank volume	20
Max. activation / cut off pressure	1.5 bar / 3 bar
Suction connection	42 mm (1¼") ET
Pressure connection	33.3 mm (1") IT
Power cord	1.5 m
Product weight	14.7 kg
Overload protection	•
Water filler screw	•
Water drain screw	•
High-quality mechanical seal	•
INOX stainless steel pressure tank	•
Pre-filter with integrated non-return valve	-
Pressure gauge	•
Suction hose included	-
Article number	41.734.90



WATER WORKS









	GC-WW 6538	GC-WW 6538 Set	GC-WW 6036
Mains voltage	220 - 240 V ~ 50 Hz	220 - 240 V ~ 50 Hz	230 V ~ 50 Hz
Rated input	650 W	650 W	600 W
Max. delivery capacity / height	3800 l/h / 36 m	3800 l/h / 36 m	3600 l/h / 40 m
Max. suction height	8 m	8 m	8 m
Tank volume	20	20	20
Max. activation / cut off pressure	1.5 bar / 3 bar	1.5 bar / 3 bar	1.5 bar / 3 bar
Suction connection	33.3 mm (1") ET	33.3 mm (1") ET	33.3 mm (1") IT
Pressure connection	33.3 mm (1") ET	33.3 mm (1") ET	33.3 mm (1") IT
Power cord	1.4 m	1.4 m	1.5 m
Product weight	10.5 kg	10.5 kg	14.3 kg
Overload protection	•	•	•
Water filler screw	•	•	•
Water drain screw	•	•	-
High-quality mechanical seal	•	•	-
Pressure gauge	•	•	•
Suction hose included	-	7 m	-
Article number	41.731.90	41.731.93	41.731.18







PETROL WATER PUMPS








Motor	
Power rating	
Max. delivery capacity / height	
Max. suction height	
Max. speed	
Suction connection	
Pressure connection	
Fuel tank capacity	
Product weight	
Non-return valve	
Sturdy steel tube frame	
Water filler port	
Water drain screw	
Oil filling screw	
Low oil stop	
Incl. hose adapter	
Incl. intake cage	
Incl. reducer section	
Article number	

GE-PW 46
Four-stroke
4.6 / 6.3
23000 l/h / 26 m
6.5 m
3600 min ⁻¹
59.6 mm (2") ET
59.6 mm (2") ET
3.61
21.8 kg
•
•
•
•
•
•
2x 50.8 mm (2")
• (2")
2x 47.8 mm (1.5") ET, 2x 33.3 mm (1") ET
41.713.72

GC-PW 16
Four-stroke
1.8 / 2.4
14000 l/h / 28 m
7.0 m
3600 min ⁻¹
47.8 mm (1½") ET
47.8 mm (1½") ET
1.3
11.4 kg
•
-
•
•
•
•
2x 38.1 mm (1.5")
• (1.5")
-
41.905.30









SURFACE PUMPS ACCESSORIES









Length	
Connectors material	
Connectors	
Hose diameter	
Threaded nipple	
Adapter	
Article number	

Suction hose
4 m
Brass
42 mm (1¼") IT
25 mm (1")
33.3 mm (1") ET
33.3 mm (1") IT
41.736.30

Suction hose
4 m
Plastic
42 mm (1¼") IT
25 mm (1")
33.3 mm (1") ET
33.3 mm (1") IT
41 736 35

Suction hose	5
7 m	7
Brass	F
42 mm (1¼") IT	4
25 mm (1")	2
33.3 mm (1") ET	3
33.3 mm (1") IT	3
41 736 40	4

Suction hose
7 m
Plastic
42 mm (1¼") IT
25 mm (1")
33.3 mm (1") ET
33.3 mm (1") IT
41.736.45





















Height of filter insert	
Cartridge included	
Article number	

Coarse Filter 12 cm	Coarse
12 cm	25 cm
•	•
41.738.01	41.738.51







	Electronic Flow Switch NEW
Max. operation pressure	11 bar
Max. water temperature	55°C
Non-return valve	•
Integrated dry running protection	•
Article number	41.742.30



SCYTHES/LAWN TRIMMERS ACCESSORIES

Cutting Tools

	Type designation	Suitable for	Hole	Material thickness	Diameter	Fits	Article No.
	Special Grass Blade 230	grass and light vegetation	25.4 mm	1.4 mm	230 mm		34.366.60
A	Thicket Blade 255	wild growth. scrup and thicket	25.4 mm	2.5 mm	255 mm	all EINHELL brush cutters	34.050.82
A	Thicket Blade 200	wild growth. scrup and thicket	25.4 mm	2.0 mm	200 mm	ONE FOR ALL	34.050.83
A	Grass Blade 255	tough grass and strong vegetation	25.4 mm	1.4 mm	255 mm	The all EINHELL brush cuted	34.049.96
A	Grass Blade 230	tough grass and strong vegetation	25.4 mm	1.4 mm	230 mm		34.366.61

Line Spools

	Multifu To	nctional ols		9			Scythes			Lawn Trimmers														
	GC-MM 52 I AS	GE-LM 36/4in1 Li	AGILLO 36/255	AGILLO 18/200	GC-BC 36-4 S	GC-BC 52 I AS	GH-BC 43 AS	GC-BC 30/1 I AS GC-BC 25/1 I AS		-BC 30/1 I AS		-BC 30/1 I AS		CT 36/30 Li E	.CT 36/30 Li Е .CT 18/30 Li		GE-CT 36/30 Li E GE-CT 18/30 Li		GE-CT 18/28 Li	GC-ET 4530	GC-ET 3023	GC-ET 2522	GC-PT 2538/1 I AS	
	GC	GE	AGI	AGI	-Jg	90	ij.	Ü	- OC-	GF	GF	GE-CT 18/28 Li TC	GF	d	-) D	ÖÖ	ÖÖ	Article No.						
																•		34.050.75						
	•					•	•	•	•									34.050.86						
			•	•						•								34.050.96						
		•																34.051.02						
												•	•					34.051.16						
9											•							34.051.17						
																	•	34.052.20						
					•													34.052.40						
														•				34.056.85						
															•			34.056.95						

Mowing Lines

BASIC LINE	Colour	Description	Shape	Ø	Length	Article No.
				1.3 mm 15		34.366.50
	Grey	Standard mowing line	•	1.6 mm	15 m	34.366.51
			2.0 mm	15 m	34.366.52	

SUPER CUT LINE	Colour	Description	Shape	Ø	Length	Article No.
			2.0 mm	15 m	34.366.53	
	Black	Optimum cut thanks to sharp edges	٠	2.4 mm	15 m	34.366.54
				3.0 mm	15 m	34.366.56

LOW NOISE LINE	Colour	Description	Shape	Ø	Length	Article No.
***************************************	Dod	Deduced paics		2.4 mm	15 m	34.366.55
	Red	Reduced noise	•	3.0 mm	15 m	34.366.57

			ROBOT LAWN MOWERS							LAWN MOWER												
			FREELEXO CAM PLUS 600	FREELEXO CAM 500	FREELEXO SMART 750	FREELEXO 500 LCD BT+	FREELEXO 600 BT	FREELEAU 1200 LLD BI GC-PM 51/3 C HM/F I i		RASARRO 36/42	RASARRO 36/40	RASARRO 36/38	RASARRO 36/36	RASARRO 36/34	GP-CM 36/52 S Li Brushless	RASARRO 36/34	GP-CM 36/52 S Li Brushless					
	Power X-Change Battery 1.5 Ah	Not available separately – only as part of a Kit		•					•													
_	Power X-Change Battery 2.0 Ah			•				•	•													
_	Power X-Change Battery 2.5 Ah			•		•	•	•	•	•	•	•	•	•	•	•	•					
_	Power X-Change Battery 3.0 Ah	Not available separately — only as part of a Kit	•	•	•	•	•		•	•	•	•	•	•	•	•	•					
_	Power X-Change Battery Plus 3.0 Ah		•	•	•	•	•		•	•	•	•	•	•	•	•	•					
_	Power X-Change Battery SEALED 3.0 Ah		•	•	•	•	•		•	•	•	•	•	•	•	•	•					
_	Power X-Change Battery 4.0 Ah		•	•	•	•	•	•	•	•	•	•	•	•	•	•	•					
_	Power X-Change Battery Plus 4.0 Ah	Available only as a Twin Pack Set	•	•	•	•	•	•	•	•	•	•	•	•	•	•	•					
_	Power X-Change Battery SEALED Plus 4.0 Ah		•	•	•	•	•	•	•	•	•	•	•	•	•	•	•					
_	Power X-Change Battery Plus 5.2 Ah		•	•	•	•	•	• •	•	•	•	•	•	•	•	•	•					
	Power X-Change Battery 4-6 Multi Ah		•	•	•	•	•	• •	•	•	•	•	•	•	•	•	•					
_	Power X-Change Battery 5-8 Multi Ah		•	•	•	•	•	• •	•	•	•	•	•	•	•	•	•					
_	Power X-Charger 3 A	Not available separately – only as part of a Kit	•	•	•	•	•	•	•	•	•	•	•	•	•	•	•					
_	Power X-Fastcharger 4 A		•	•	•	•	•	• •	•	•	•	•	•	•	•	•	•					
	Power X-Twincharger 3 A		•	•	•	•	•	•	•	•	•	•	•	•	•	•	•					
	Power X-Boostcharger 8 A		•	•	•	•	• (•	•	•	•	•	•	•	•	•	•					
_	2x2 Power X-Quattrocharger 4 A		•	•	•	•	•	•	•	•	•	•	•	•	•	•	•					
_	Power X-Car Charger 6 A		•	•	•	•	•	•	•	•	•	•	•	•	•	•	•					

				Ĩ	TRII				POI E-N	PRL	晶	HEDGE.	CHAI					
				GE-CH 18/60 Li	ARCURRA 18/55	GC-CH 1855/1 Li	GC-CH 18/50 Li	GC-CH 1846 Li GC-CH 18//01 i	GE-LC 18 LiT	GC-LC 18/20 Li T			FORTEXXA 18/20 TH	GP-LC 36/35 Li Brushless	FORTEXXA 18/30	GE-LC 18/25-1 Li	GE-LC 18/25 Li	FURIEWY 18/20 III
		Power X-Change Battery 1.5 Ah	Not available separately – only as part of a Ki	•	•	•	•	• •			•	•						
		Power X-Change Battery 2.0 Ah		•	•	•	•				•	•						
		Power X-Change Battery 2.5 Ah		•	•	•	•	• •	• •	•	•	•				•	•	
		Power X-Change Battery 3.0 Ah	Not available separately – only as part of a Ki	•	•	•	•	• •	•	•	•	•	•	•		•	• (•
		Power X-Change Battery Plus 3.0 Ah		•	•	•	•	• •	•	•	•	•	•	•		•	• (•
뿡		Power X-Change Battery SEALED 3.0 Ah		•	•	•	•	• •	•	•	•	•	•	•		•	• (•
POWER X-CHANGE		Power X-Change Battery 4.0 Ah		•	•	•	•	• •	• •	•	•	•	•	•	•	•	• (•
₹		Power X-Change Battery Plus 4.0 Ah	Available only as a Twin Pack Set	•	•	•	•	• •	•	•	•	•	•	•	•	•	• (•
Ţ		Power X-Change Battery SEALED Plus 4.0 Ah		•	•	•	•	• •	• •	•	•	•	•	•	•	•	• (•
$\stackrel{\sim}{\sim}$		Power X-Change Battery Plus 5.2 Ah		•	•	•	•	• •	•	•	•	•	•	•	•	•	• (•
笆		Power X-Change Battery 4-6 Multi Ah		•	•	•	•	• •	• •	•	•	•	•	•	•	•	• (•
≶		Power X-Change Battery 5-8 Multi Ah		•	•	•	•	• •	•	•	•	•	•	•	•	•	• (•
<u>P</u>		Power X-Charger 3 A	Not available separately – only as part of a Ki	•	•	•	•	• •	•	•	•	•	•	•	•	•	• (•
		Power X-Fastcharger 4 A		•	•	•	•	• •	•	•	•	•	•	•	•	•	• (•
	Mary and	Power X-Twincharger 3 A		•	•	•	•	• •	•	•	•	•	•	•	•	•	• (•
		Power X-Boostcharger 8 A		•	•	•	•	• •	•	•	•	•	•	•	•	•	• (•
		2x2 Power X-Quattrocharger 4 A		•	•	•	•		•	•	•	•	•	•	•	•	• (•
		Danier V Car Charren C A																



Power X-Car Charger 6 A

LAWN MOWERS		SCARIFIERS/ AERATORS	TILLERS EARTH AUGER	UNIVERSAL SPREADER SNOW THROWER	SCYTHES LAWN TRIMMERS		LAWN EDGE TRIMMER GROUT CLEANER	SURFACE BRUSHES OLIVES/FRUIT HARVESTER	MULTIFUNC- TIONAL TOOLS HEDGE TRIMMERS
GP-CM 36/47 S Li Brushless GP-CM 36/47 S HW Li Brushless GE-CM 36/48 Li M Brushless GE-CM 36/43 Li M Brushless GP-CM 36/41 Li Brushless	GE-CM 36/37 LI GE-CM 36/36 Li Brushless GE-CM 36/33 Li GE-CM 18/33 Li Brushless GE-CM 18/32 Li Brushless GE-CM 18/32 Li Brushless GE-CM 18/32 Li Brushless	• GE-SC 35/35 Li • GE-SA 36/35 Li GC-SC 36/31 Li GC-SC 18/28 Li	• GE-CR 30 Li • GE-CR 18/20 Li E GP-EA 18/150 Li BL	• GE-US 18 Li GE-ST 36/40 Li E	AGILLO 18/255 BL AGILLO 18/200 GE-CT 36/30 Li E GE-CT 18/20 Li	• GE-CT 18/24 Li P	• GE-LE 18/190 Li • GC-CC 18 Li	PICOBELLA 18/90 PICOBELLA 18/215 GE-F5 18/53 Li	 GE-LM 36/4in1 Li T GE-HC 18 Li T GP-CH 18/61 Li Brushless GE-CH 36/65 Li GE-CH 36/61 Li
			• • • •				• • • • • • • • • • • • • • • • • • •		• • • • • • • • • • • • • • • • • • •
• • • • • • • • • • • • • • • • • • •			• • • •				• • •	• • • • • • • • • • • • • • • • • • •	• • • • • • • • • • • • • • • • • • •
CHAINSAWS PRUNING CHAINSAWS	CHAIN SHARPENER LEAF BLOWERS UNIVERSAL BLOWER	LEAF VACUUMS	GRASS AND SHRUB SHEARS	PRUNING SAW PRUNING SHEARS			HOSE REELS (WATER) GARDEN PUMPS		CLEAR WATER PUMPS DIRTY WATER PUMPS
GP-LC 36/35 Li Brushless FORTEXM 18/30 GE-LC 18/25-1 Li GE-LC 18/25 Li GE-PS 18/15 Li Brushless	GE-CS 18 Li GP-LB 36/210 Li E Brushless GP-LB 18/200 Li GK Brushless GC-CL 18 Li E GE-UB 18/250 Li E	VENTURRO 36/240 GE-CL 36 Li E Brushless GE-CL 36/230 Li E VENTURRO 18/210 REDAXXO 36/75	GE-CG 18/100 Li T GE-CG 18/100 Li GE-CG 18/100 Li	j. OUi	150 Li 75 Li 35 Li 10 Li	GE-CF 18/1200 Li GC-CF 18/110 Li GE-HG 18/370 Niro Li	GE-HR 18/30 LI AQUINNA 36/38 F LED AUTOMATIC AQUINNA 36/38 F I FD	AQUINNA 36/34 AQUINNA 36/30 AQUINNA 18/30 FLED AQUINNA 18/30 FLED	GE-SP 18 RB LI GE-SP 18 LL LI GE-SP 18 LI GE-DP 18/25 LL LI
		• • • • • • • • • • • • • • • • • • • •				• • • • • • • • • • • • • • • • • • • •	• • • •		
• • • • •	• • • • • •	• • • • •			• • • •	• • •	• • •	• • • •	• • • • •

SPARE BLADES

_	Spare Blade	34.045.53	4006825 633092	4 006825 633092
5	Spare Blade	34.054.10	4006825 649307	4 006825 649307
9	Spare Blade	34.054.20	4006825 602661	4 006825 602661
_	Spare Blade	34.054.30	4006825 595376	4 006825 595376
_	Spare Blade	34.054.40	4006825 595369	4 006825 595369
_	Spare Blade	34.054.51	4006825 610604	4 006825 610604
_	Spare Blade	34.054.52	4006825 610611	4 006825 610611
	Spare Blade	34.054.53	4006825 645736	4 006825 645736
	Spare Blade	34.054.54	4006825 651386	4 006825 651386
_	Spare Blade	34.054.55	4006825 631050	4 006825 631050
_	Spare Blade	34.054.56	4006825 662702	4 006825 662702
_	Spare Blade	34.054.85	4006825 584509	4 006825 584509
_	Spare Blade	34.054.86	4006825 635843	4 006825 635843
_	Spare Blade	34.056.05	4006825 541014	4 006825 541014
	Spare Blade	34.056.10	4006825 541038	4 006825 541038
_	Spare Blade	34.056.60	4006825 605273	4 006825 605273
_	Spare Blade	34.058.25	4006825 630466	4 006825 630466
	Spare Blade	34.058.30	4006825 630480	4 006825 630480
_	Spare Blade	34.058.50	4006825 638806	4 006825 638806
	Spare Blade	34.059.80	4006825 672497	4 006825 672497
9	Spare Blade	34.059.80	4006825 672473	4 006825 672473
	Combination Blade	34.056.50	4006825 605266	4 006825 605266
_(Combination Blade	34.056.70	4006825 605280	4 006825 605280
	Grass Box	34.211.12	4006825 609707	4 006825 609707
			-	

					PC	ow	ER	X-C	НА	NG	E C	OR	DL	ESS	/ E	LEC	TR	IC /	PE	TRO	OL /	/ M	AN	UA	L L	ΑW	NI	ИO	WE	RS				
GC-PM 51/3 S HW-E Li	GC-PM 46 SM HW-E Li	RASARRO 36/42	RASARRO 36/40	RASARRO 36/38	RASARRO 36/36	RASARRO 36/34	GP-CM 36/52 S Li Brushless	GP-CM 36/47 S Li Brushles	GP-CM 36/47 S HW Li Brushless	GE-CM 36/48 Li M Brushless	GE-CM 36/43 Li M Brushless	GP-CM 36/41 Li Brushless	GE-CM 36/37 Li	GE-CM 36/36 Li Brushless	GE-CM 36/34-1 Li	GE-CM 36/33 Li	GE-CM 18/33 Li Brushless	GE-CM 18/32 Li Brushless	GE-CM 18/30 Li Brushless	GC-EM 1700/42	GC-EM 1500/36	GC-EM 1000/30	GC-EM 1743 HW	GC-EM 1437	GC-EM 1032	GC-PM 56/2 S HW	GC-PM 52/2 S HW	GC-PM 46 S HW-E	GC-PM 51/3 S HW	GC-PM 46/5 S	GC-PM 46/3	GC-PM 40/2 S	GC-PM 40/2	GE-HM 38 S-F
																			•						•									
																						•												
		L											_							•	•													
											•																							
						•							_		•	•	•	•																
		•	•									•																						
									•																									
										•				•																				
				•	•								•																					
																							•	•										
•																													•					
																										•	•							
																																•	•	
							•	•																										
•																													•					
	•			_	_	_															_		_					•		•	•			

. D⊠.

LAWN TRIMMERS / LAWN EDGE TRIMMER

> GROUT CLEANER

SURFACE BRUSH

POLE-MOUNTED PRUNERS / MULTIFUNCTIONAL TOOLS

BARS

CHAINS

OLIVE AND FRUIT HARVESTER

















Catch Bag	34.055.77	4006825 629699	4 006825 629699
Catch Bag	34.059.40	4006825 658798	4 006825 658798
Catch Box	34.059.60	4006825 667523	4 006825 667523
Aerator Roller	34.055.72	4006825 629675	
Aerator Roller	34.059.41	4006825 658804	4 006825 629675 4 006825 639675 4 006825 658804
Aerator Roller	34.059.61	4006825 667516	4 006825 667516
Aerator Roller	34.211.25	4006825 575156	4 006825 575156
Aerator Roller	34.211.35	4006825 606331	4 006825 606331
Scarifier Roller	34.055.82	4006825 629682	4 006825 629682
Scarifier Roller	34.059.42	4006825 658811	4 006825 658811
Scarifier Roller	34.059.62	4006825 667509	4 006825 667509
Scarifier Roller	34.200.21	4006825 603309	4 006825 603309
Scarifier Roller	34.211.20	4006825 575149	4 006825 575149
Scarifier Roller	34.211.30	4006825 606324	4 006825 606324
Extension (1 m)	34.370.12	4006825 659054	4 006825 659054
Earth Auger (120 mm)	34.370.10	4006825 659030	4 006825 659030
Mortar Mixer	34.370.11	4006825 659047	4 006825 659047
Spare Blades Set for Lawn Trimmers (20 pcs)	34.057.30	4006825 560404	4 006825 560404
Spare Blades Box for PXC Lawn Trimmers (50 p	34.057.36	4006825 646283	4 006825 646283
Spare Blade	34.051.01	4006825 653533	4 006825 653533
Spare Brush Steel (15 mm)	34.241.00	4006825 569919	4 006825 569919
Spare Brush Nylon (10 mm)	34.241.10	4006825 569926	4 006825 569926
Spare Brushes Steel (10 mm) and Nylon (6 mm)	34.241.15	4006825 660760	4 006825 660760
Brush SOFT (wood/artificial turf)	34.241.21	4006825 646252	4 006825 646252
Brush MEDIUM (stone)	34.241.20	4006825 646245	4 006825 646245
Brush ULTRA (stone)	34.241.22	4006825 646269	4 006825 646269
Side Brush ULTRA (stone)	34.241.26	4006825 660845	4 006825 660845
Spare Chain	45.001.24	4006825 666632	
Spare Chain	45.001.87	4006825 615463	4 006825 666632
Spare Chain	45.001.88	4006825 606355	4 006825 606355
Spare Chain	45.003.64	4006825 644616	
Spare Bar	45.001.17	4006825 569100	4 006825 569100
Spare Bar	45.001.54	4006825 666625	4 006825 666625
Spare Bar	45.001.67	4006825 615456	4 006825 615456
Spare Bar	45.001.68	4006825 606348	4 006825 606348
Spare Bar	45.003.63	4006825 644609	
Replacement Tines	34.052.31	4006825 672886	4 006825 672886

SCAF	RIFIEF	RS/A	\ER#	λTO	RS			EARTH AUGER		LAWN		LAWN EDGE TRIMMER	GROUT	CLEANER	SURFACE BRUSH	FUI	MUL NCTI TOC	.TI- ON/)LS	ΑL	POLE	MOUNTED	PRUNERS	OLIVE AND FRUIT HARVESTER
• GC-SC 36/31 Li	• GC-5C 18/28 LI Brushless	GE-SA1640	GE-SA1435	GE-SA1435/1	• GC-SA1231/1	• GC-ES 1231/1	GC-SC 4240 P	GP-EA 18/150 Li Brushless	GE-CT 18 Li	GC-CT 18/24 Li	GC-CT 18/24 Li P	GE-LE 18/190 Li	GC-CC 18 Li	GC-EG 1410	PICOBELLA 18/215	GE-LM 36/4in1 Li Brushless	GE-HC 18 Li T	GC-MM521AS	GC-HC 90/2046T	GE-LC 18 Li T	GC-LC 18/20 Li T	GC-EC 7520 T	GE-FS 18/53 Li
 •	•	•	•	•	•	•																	
 •	•	•	•	•	•	•	•																
								•	•	•	•	•											
													•	•	•								
															•	•	•	•	•	•	•	•	
																•	•	•	•	•	•	•	

and the second	
i de la constante de la consta	
A Committee of the Comm	
0	
3	
	-

Spare Chain	45.001.71	4006825 548846	4 006825 548846
Spare Chain	45.001.72	4006825 600926	
Spare Chain	45.001.73	4006825 663655	4 006825 663655
Spare Chain	45.001.74	4006825 673647	4 006825 673647
Spare Chain	45.001.76	4006825 548839	4 006825 548839
Spare Chain	45.001.92	4006825 663532	4 006825 663532
Spare Chain	45.001.93	4006825 664577	4 006825 664577
Spare Chain	45.001.96	4006825 632231	
Spare Chain	45.003.13	4006825 663648	
Spare Chain	45.003.20	4006825 578126	4 006825 578126
Spare Chain	45.017.54	4006825 607024	
Spare Bar	45.001.51	4006825 548907	
Spare Bar	45.001.56	4006825 548778	4 006825 548778
Spare Bar	45.001.58	4006825 663846	
Spare Bar	45.001.63	4006825 672503	4 006825 672503
Spare Bar	45.001.91	4006825 663518	
Spare Bar	45.001.94	4006825 664560	4 006825 664560
Spare Bar	45.001.97	4006825 632248	4 006825 632248
Spare Bar	45.003.32	4006825 546637	4 006825 546637
Spare Bar	45.003.44	4006825 594188	4 006825 594188
Spare Bar	45.017.53	4006825 607017	4 006825 607017
Spare Grinding Wheel 4.5 mm	45.000.71	4006825 548853	4 006825 548853
Spare Grinding Wheel 3.2 mm	45.000.76	4006825 548860	4 006825 548860
Spare Grinding Wheel 4.5 mm Professional	45.999.80	4006825 552874	4 006825 552874
Spare Grinding Wheel 3.2 mm Professional	45.999.90	4006825 552881	4 006825 552881
Gutter Cleaning Set	34.335.59	4006825 660906	4 006825 660906
Plow	34.315.20	4006825 663419	
Potato Plow	34.315.30	4006825 663426	4 006825 663426
2 Spare Blades	34.059.30	4006825 595680	4 006825 595680
3 Spare Blades for REDAXXO 36/25	34.059.31	4006825 672916	
Electronic Flow Switch	41.742.30	4006825 667738	4 006825 667738
12 cm Prefilter with Cartridge	41.738.01	4006825 549188	4 006825 549188
25 cm Prefilter with Cartridge	41.738.51	4006825 549195	4 006825 549195
4 m Suction Hose with Brass Connectors	41.736.30	4006825 549133	4 006825 549133
4 m Suction Hose with Plastic Connectors	41.736.35	4006825 549058	4 006825 549058
7 m Suction Hose with Brass Connectors	41.736.40	4006825 549171	4 006825 549171
7 m Suction Hose with Plastic Connectors	41.736.45	4006825 549102	4 006825 549102

SURFACE PUMPS

HOSES

				(NS PEN		RS						LEAF	BLOWERS	TILLER		SHRFDDFRS												SL	JRF.	ACI	E PI	UM	PS									
FORTEXXA 18/30	GP-LC 36/35 Li Brushless	EORTEXXA 18/20 TH	OF 10.40.25 4 1:	GE-LC 18/25-1 LI	GE-LC 18/25 Li	GE-PS 18/15 Li Brushless	GE-EC 2240	GC-FC 2040	CC EC 2010	GC-EC 1935	GH-EC 1835	GC-PC 2040 I	GC-PC 1335/11	GE-CS 18 Li	GC-CS 235 F	GC-CS 85 F		GP-LB 18/200 LI GK Brusnless	GP-LB 18/200 Li E Brushless	GC-MT 4280	RFDAXXO 36/25	GC-KS 2540 CB	GC-KS 2540	ACHIMINI 26730 FLED ALITOMATIC	AQUINNA 36/38 F LED AUTOMATIC	AQUINNA 36/38 F LED	AQUINNA 36/34	AQUINNA 36/30	AQUINNA 18/30 F LED	AQUINNA 18/28	GE-GP 1246 N FS	GE-GP 1145 ECO	GC-GP 1250 N/1	GC-GP 1045	GC-GP 6040 ECO	GC-GP 6538	GC-GP 6036	GC-TP 4623	GE-AW 1144 SMART	GE-AW 1246 N FS	GE-AW 1042 FS	GC-AW 6333	GE-WW 1246 N FS	GE-WW 1145 ECO	GC-WW 1045 N	GC-WW 1250 NN	GC-WW 6538	SCOS WWW. J.J.
											•		•				ļ				F			1																		_						_
			H						,	•							t			H	t			t																		_						
						•											ļ							1																								_
•				+					_	_		•				_	ł			H	H	_		+	_																	_						_
•		٠.	,														t			H	H			t																		_						
	•																İ				İ			İ																								
								•	_							_	ł	-		L	L			1																		_						
	_	H	_	•	•		•	H	H	-	_					+	ł			H	H	+	+	+	+		-					H										-				-		
									H				•				t				t			t																								
												•					l							I																								
	-								•	•							ł				L			ł																		_						
•	_					•			+								t			H	H			t											_							_						
		•	,														t				t			t																								
	•																ļ				L			1																								
			+	+			•	•	-	-	•				-	-	ł			H	H	_	+	+	_						_	_								_		_						
			٠	•	•												t				t			t																								
														•		•	Ī							İ																								
														•	-	•	l				L			l																		_						
										_					•	+	ł			H	H			+								+								_		_						
		_	T	T				_	H	_		_	_			_	t	•	•		t	_	_	t				T	Т	_	_			_		_	_			T	T	_	_			_		
																	Ì			•	Ĺ			İ																								
		L	Ц	_				L	Ц	_						_	ļ			٠	L	L		1	_																	_						
				_					+								ł			H		-	•	+										-		-						_				_		
		H	Н	+	_		-	H	Н	+	_	-	-		+	+	t	_			-	+	+	t	+	_	-	-	-	-	•		•	•	•	-	•	•		-	٠	-	-			_		
																	t				t			t									•	•	•		•	•				_			•	•		
																																	•	•	•		•	•							•	•		
																	-							•	•	•	•	•	•	•	•	•	•	•	•		•	•	•	•	•	•	•	•	•	•		
		H							H								+							9	•	•	•	•	•	•	•	•	•	•	•	•	•	•	•	•	•	•	•	•	•	•	•	,
		H	H	+					H						H	H	H				H		H	+	•	_	•	•	•		_	_				-	•	•	•	_	_	_	_	_		_		

SALES SUPPORT

POS | SHOP IN SHOP SYSTEM





■ Shop in Shop Concept Power X-Change Garden / Tools, 240 x 160 cm

PRINT PRODUCTS



■ Flyers / Folders



Brochures

POS | PERMANENT SECONDARY DISPLAYS





■ Modular Display Power X-Change Garden, 120 x 80 cm

Cardboard Display Power X-Change Tools, 80 x 60 cm



GARDEN 2024

Is there anything you'd like to ask us about our products? Would you like to order a part? Your product isn't working as it should? We're at your service! We'll get you some help – fast and without any fuss.



Einhell-Service Eschenstr. 6 94405 Landau/Isar Germany



+ 49 (0) 9951 959 2000



+ 49 (0) 9951 959 1700



www.einhell-service.de



Service-DE@einhell.com

Einhell Germany AG

Wiesenweg 22 94405 Landau / Isar – Germany info@einhell.de – www.einhell.de